Section IV

Capital Budget

Capital Budget Table of Contents

Summary

Agency Analyses

General Government Agencies

Department of Administration	417
Executive Office of Commerce	
Department of Labor and Training	
Department of Revenue	
Office of the Secretary of State	
Public Utilities Commission	

Page

Human Services Agencies

Department of Children, Youth and Families4	41
Department of Health	43
Department of Human Services	
Department of Behavioral Healthcare, Developmental Disabilities and Hospitals 4	47

Education Agencies

Department of Elementary and Secondary Education	
Public Higher Education	
Rhode Island Council on the Arts	
Rhode Island Atomic Energy Commission	
Historical Preservation and Heritage Commission	

Public Safety Agencies

Office of the Attorney General	
Department of Corrections	
Judicial Department	
Military Staff	
Rhode Island Emergency Management Agency	
Department of Public Safety	

Natural Resources Agencies

499
507
509
513
515

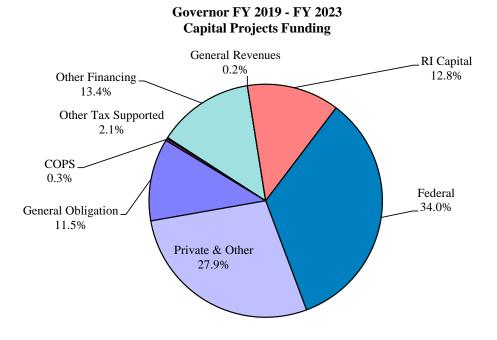
Transportation Agencies

Department of Transportation	
Rhode Island Public Transit Authority	
Rhode Island Airport Corporation	

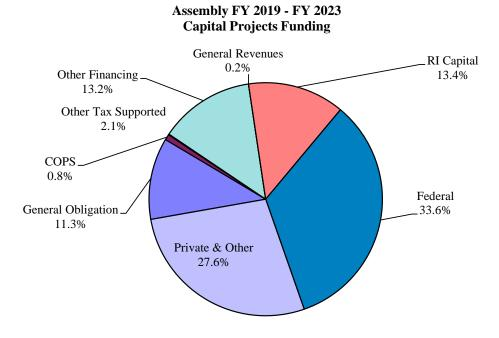
Capital Budget

Summary

The Governor's five-year capital recommendations for FY 2019 through FY 2023 call for total outlays of \$4,861.1 million for the period. Financing the plan requires \$1,228.2 million of debt issuances and \$3,632.9 million from current revenue streams.



The Assembly's adopted plan includes capital outlays of \$4,920.8 million for the period. Financing the plan requires \$1,251.0 million of debt issuances and \$3,669.8 million from current revenue streams.



• *Outlays and Funding.* The FY 2019 through FY 2023 plan includes \$4,920.8 million of outlays on \$1,272.7 million of project estimates. Average outlays would be \$984.2 million per year for the five-year period with \$784.7 million required at the end of the period to complete the projects. In a change in presentation, this year's capital budget does not reflect debt service payments supported by Federal Highway Administration funds or gas tax. This corrects the prior practice of double-counting this expense.

• *General Obligation Bonds Referenda*. Financing the five-year plan is based on \$557.5 million of general obligation bond debt issuances. This includes \$367.3 million from new general obligation bonds to be presented to the voters on the November 2018 ballot. Consistent with last year, but in a departure from past practice, the budget does not assume any new referenda will go before the voters in November 2020 or November 2022. The average bond referenda over the past five elections was \$189.3 million and the voters approved \$227.5 million on the November 2016 ballot. The impact of future referenda is excluded from any bond or debt projections in the plan. The current proposal increases the five-year average to \$244.8 million.

• *Other Debt Approvals.* The plan requires up to \$41.8 million approved by the 2018 Assembly under the Public Debt Management Act for four projects, including three projects at the University. For the University, this includes \$11.0 million for repaying, hardscape and landscape, \$6.5 million for the first phase of utility infrastructure upgrades, and \$2.3 million for the second phase of fire safety and protection projects for auxiliary enterprises. It also includes \$22.0 million for renovations to Eleanor Slater Hospital.

• *Financing.* Paying for the five-year outlays includes \$1,251.0 million from debt financing and \$3,669.8 million from current or pay-go sources. Pay-go represents 74.6 percent with debt funding being 25.4 percent.

• *Debt Levels.* Total net tax supported debt decreases during the period through FY 2023 by \$120.0 million from \$1,851.0 million to \$1,650.5 million. Past practice indicates that debt levels will be significantly higher as more projects are added within the five-year period of this capital budget and as noted previously, the plan identifies no new general obligation bond funded debt.

• **Debt Ratios.** Net tax supported debt would decrease from 3.2 percent of personal income reported for FY 2017 to 2.4 percent in FY 2023 assuming that the capital budget is not increased. However, as with debt levels, past practice indicates it is likely to be higher than projected especially since, as previously noted, the budget does not assume any new referenda will go before the voters in November 2020 or November 2022.

• *Rhode Island Capital Plan Fund.* The plan relies heavily on the use of Rhode Island Capital Plan funds, an important source of pay-go funds designed to reduce the need for borrowing. Total outlays for the five-year period are \$660.3 million.

Public Safety 3.7% Human Services 0.5% General Government 6.4% Natural Resources 21.2% Transportation 54.5%

FY 2019 - FY 2023 Capital Projects by Function

Outlays and Funding

In order to support the maintenance, repair and construction of infrastructure throughout Rhode Island, the state has utilized both funding and financing for infrastructure. Funding can be considered as "pay-go," which means that annual budgets include sufficient appropriations for projects to continue on schedule, without incurring long term debt. For Rhode Island, this is accomplished primarily through the Rhode Island Capital Plan Fund, which is described in greater detail elsewhere in this report.

The advantage of this approach is that it does not limit future resources by incurring long term debt service payments; however, it does limit the extent of what can be accomplished to currently available sources. Because of this, short-term projects for relatively smaller amounts of money, such as asset protection projects, are better suited for pay-go funding, while long term and large scale infrastructure projects, such as the relocation of Interstate 195, are better suited for financing.

Financing capital projects includes borrowing, usually in the form of long term debt such as general obligation or revenue bonds. General obligation bonds are backed by the full faith and credit of the state, with annual debt service appropriated from general revenues. This type of borrowing is more closely related to state agencies, and the authorizations for this debt appear as referenda on election year ballots.

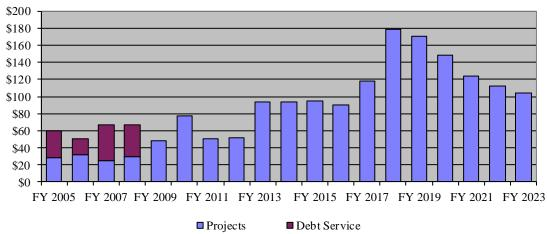
Revenue bonds are not backed by the full faith and credit of the state, and debt service is paid from a defined revenue stream, such as a user fee. This type of debt has historically been used by quasi-state agencies to fund long-term infrastructure projects. For example, the Turnpike and Bridge Authority uses toll revenue to fund the maintenance of the Newport Pell Bridge. Compared to pay-go funding, financing does not require large up-front investments in order to complete large projects; however, by the time the financing has been completed, issuance and interest costs can significantly add to a project's total cost, and may also require payments long after a facility has been constructed.

The total five-year outlays of \$4,920.8 million are supported by a mix of pay-as-you-go funding and financing. Nearly three-quarters, 74.6 percent of outlays, are supported by current revenues, or pay-go, with the remaining 25.4 percent from financing.

Pay-Go. The pay-go sources include \$1,652.6 million from federal sources, \$660.3 million from Rhode Island Capital Plan funds, and \$1,356.8 million from private and other sources. Federal funds remain the largest source of capital funding, providing 33.6 percent of all funding, and 45.0 percent of pay-go funding.

A primary source of state pay-go funding is the Rhode Island Capital Plan Fund. These revenues are derived from the amounts exceeding 2.0 to 5.0 percent of revenues in the state's Budget Stabilization and Cash Reserve Account, or "rainy day fund." The rainy day fund received 2.0 percent of all revenues and opening surpluses in FY 2008, increasing by 0.2 percent per year until reaching 3.0 percent in FY 2013. It was capped at 3.0 percent in FY 2008, increasing by 0.4 percent per year until reaching a 5.0 percent cap in FY 2013. Resources above the cap are transferred to the Rhode Island Capital Plan Fund.

The fund was used nearly exclusively for debt service in the early 1990s. Governor Almond began moving debt service back to general revenues as the economy improved in the latter half of that decade, reserving the capital fund for pay-go capital projects so as not to use any for debt service by FY 2002. However, the economic slowdown caused that to reverse beginning in FY 2002, with significant amounts again used for debt service. The 2006 Assembly noted that the Governor's budget was increasingly relying on these funds for debt service, while increasing the amounts being financed. It submitted a constitutional amendment to limit the use of the fund to capital projects beginning in FY 2008, which the voters approved.

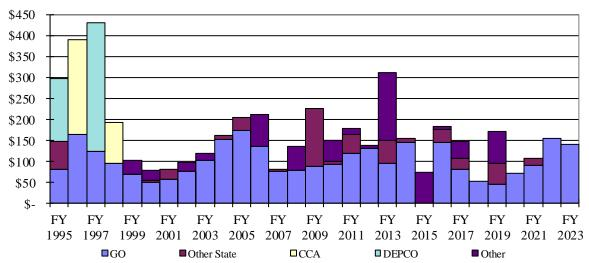




With the transition to the 5.0 percent cap complete, resources in the Rhode Island Capital Plan Fund have grown and begun to fulfill the purpose of lowering borrowing needs. An example of this is the annual \$27.2 million that is being used in lieu of borrowing to match federal transportation funds. Approximately \$100 million is transferred to this fund annually and programmed for use through the five-year capital plan. In addition to the transportation uses noted above, another primary use of the fund is for asset protection and other projects at the state's public higher education institutions. These account for about one half of the use of the fund. The remaining half is used for the asset protection and improvements for state buildings, including courts, prisons, hospitals and other state facilities such as dams, piers, parks and office buildings. Many of these ongoing investments are designed to extend the life of the facilities and prevent the need for costly replacements.

Debt Financing. Proceeds from financing \$1,251.0 million constitute 25.4 percent of the funds available for outlays during the period. Tax supported financing comprises \$601.1 million, including \$557.5 million from

general obligation bonds and \$38.4 million from Certificates of Participation. Outlays from tax supported financing are 48.0 percent of the financed outlays and 12.2 percent of all outlays. Other non-tax supported financing supports \$649.9 million of outlays, or 13.2 percent. It includes debt such as \$130.9 million issued by the Rhode Island Health and Educational Building Corporation for higher education projects supported by University and College funds.



Debt Issues

The term net tax supported debt refers to all debt for which an appropriation is or may be required. That includes not only general obligation bonds and direct state issuance, but also debt issued by other entities for which the state is pledged to an annual lease payment or to make an appropriation in the event of a default. Debt that is an obligation of the state for which a non-state entity makes the debt service payments is not generally considered as net tax supported debt. An example is the bonds issued for the Narragansett Bay Commission for which the Commission pays the debt service from user charges.

Debt issued by the Colleges and University through the Rhode Island Health and Educational Building Corporation is also not included. The five-year budget includes expenditures of \$149.9 million from these bonds. It should be noted that it is the total charges to students that are used in tuition and fee comparisons to other institutions. Any tuition and fees used for debt service are not available for general operating expenses. This forms the context for general revenue requests by the Board of Education. Further, in the event of insufficient University and College revenues, it is likely that the state would intervene with appropriations rather than allow bondholders to take over assets financed.

The table on the following page shows debt service for Higher Education, funded from general revenues and tuition and fees from FY 2008 through the FY 2019 enacted budget. General obligation debt is funded solely from general revenues. For debt issued for projects funded through the Rhode Island Health and Educational Building Corporation, debt service is paid from both general revenues and tuition and fees. As the table shows, debt service costs more than doubled in the period from FY 2008 to FY 2014. It dropped in FY 2015 and FY 2016 before increasing to \$27.0 million in FY 2017. It would increase almost 50 percent between FY 2017 and FY 2019 based on the enacted budget.

The FY 2016 budget included savings of \$14.6 million from the refinancing of general obligation bond debt.

Unrestricted Debt Service								
URI RIC CCRI Total							Total	
FY 2008	\$	10,437,786	\$	3,192,316	\$	1,381,264	\$	15,011,366
FY 2009	\$	12,590,080	\$	3,278,968	\$	1,504,159	\$	17,373,207
FY 2010	\$	16,969,110	\$	2,024,109	\$	1,414,364	\$	20,407,583
FY 2011	\$	15,006,727	\$	3,552,373	\$	1,585,869	\$	20,144,969
FY 2012	\$	19,334,834	\$	4,656,198	\$	2,233,761	\$	26,224,793
FY 2013	\$	25,321,543	\$	5,679,879	\$	3,248,295	\$	34,249,717
FY 2014	\$	25,800,709	\$	6,024,206	\$	2,645,586	\$	34,470,501
FY 2015	\$	23,992,610	\$	4,424,086	\$	2,720,253	\$	31,136,949
FY 2016	\$	13,251,194	\$	2,408,090	\$	1,341,228	\$	17,000,512
FY 2017	\$	20,880,779	\$	3,641,528	\$	2,450,444	\$	26,972,751
FY 2018 Final	\$	28,026,731	\$	7,666,547	\$	2,887,870	\$	38,581,148
FY 2019 Enacted	\$	29,213,854	\$	7,916,082	\$	2,707,905	\$	39,837,841

38 Studios. In 2010, the Economic Development Corporation backed a \$75.0 million loan to 38 Studios through the Job Creation Guaranty Program. Of the loan amount, \$12.7 million was held in a capital reserve account and \$10.6 million was held on a capitalized interest account; 38 Studios defaulted on the loan after paying \$1.125 million of guaranty fees. The Corporation used the \$10.6 million to cover interest-only debt service from FY 2011 through FY 2013. The debt service payments are accounted for in the Capital Budget along with all other debt obligations. Outstanding debt service payments of \$15.2 million for 38 Studios are due through FY 2021, as summarized in the following table.

	J	Total Owed	Reserve and tlement Funds	General Revenues
FY 2014	\$	12,526,213	\$ (10,095,206)	\$ 2,431,007
FY 2015		12,511,463	(3,876,463)	8,635,000
FY 2016		12,499,113	-	12,499,113
FY 2017		12,449,288	(12,449,288)	-
FY 2018		12,378,881	(12,378,881)	-
FY 2019		12,352,638	(12,352,638)	-
FY 2020		12,322,300	(9,437,634)	2,884,666
FY 2021		12,288,412	-	12,288,412
Total	\$	99,328,308	\$ (60,590,110)	\$ 38,738,198

New Debt Authorizations

The adopted plan includes \$409.1 million of new debt authority that requires approval by the General Assembly. Of this amount, \$367.3 million would be derived from general obligation bonds that would be placed on the November 2018 ballot for voter approval and \$41.8 million would require approval by the Assembly under the Public Debt Management Act.

New Debt Authority	Amount	Legislation
November 2018 Bond Referenda		
Question 1		
Rhode Island School Buildings	\$ 250,000,000	Article 5
Question 2		
URI Narragansett Bay Campus	45,000,000	Article 5
RIC Horace Mann Hall	25,000,000	Article 5
Question 3		
Coastal Resiliency & Public Access Projects	5,000,000	Article 5
Clean Water and Drinking Water	7,900,000	Article 5
Wastewater Treatment Facility Resilience Improvements	5,000,000	Article 5
Dam Safety	4,400,000	Article 5
Providence River Dredging	7,000,000	Article 5
State Bikeway Development	5,000,000	Article 5
Brownfield Remediation & Economic Development	4,000,000	Article 5
Local Recreation Projects	5,000,000	Article 5
Access to Farmland	2,000,000	Article 5
Local Open Space	2,000,000	Article 5
Green Economy Subtotal	\$ 47,300,000	
Total New Referenda	\$ 367,300,000	
Other Debt Instruments		
Revenue Bonds		
URI Repaving, Hardscape & Landscape	\$ 11,000,000	Article 16
URI Utility Infrastructure Upgrade Phase I	6,500,000	Article 16
URI Fire Safety & Protection - Auxiliary Phase II	2,300,000	Article 16
Total New Revenue Bonds	\$ 19,800,000	
Certificates of Participation		
Eleanor Slater Hospital	\$ 22,000,000	Article 16
Total New Debt Authorization Recommended	\$ 409,100,000	

The Public Debt Management Act requires that all new debt authorizations be approved by the Assembly unless the Governor certifies that federal funds will be available to make all of the payments which the state is or could be obligated to make under the financing lease or guarantee; or the General Assembly has adjourned for the year with the expectation that it will not meet again until the following year and the Governor certifies that action is necessary, because of events occurring after the General Assembly has adjourned, to protect the physical integrity of an essential public facility, to ensure the continued delivery of essential public services, or to maintain the credit worthiness of the state in the financial markets. Select quasi-public agencies are exempt. The 2009 Assembly rescinded the exception previously granted to the Rhode Island Resource Recovery Corporation. The previous table shows the \$409.1 million of recommended new debt authority requiring action by the 2018 General Assembly. It is followed by descriptions of the projects which would be funded by the new debt.

General Obligation Bond Referenda. The adopted plan includes \$367.3 million in new referenda to be presented to the voters in November 2018. Section 35-3-7.1 of the Rhode Island General Laws provides that bond referenda only be presented during election years absent special circumstances. Debt service on these bonds is paid from state general revenues. Assuming a 5.0 percent interest rate and a 20 year amortization, annual debt service is estimated to be \$29.5 million. These individual projects are described in greater detail below.

Rhode Island School Buildings. The plan includes \$250.0 million of new general obligation bonds to be submitted to the voters on the November 2018 ballot for public school construction and repairs over the

next five years, with an authorization limit of \$100.0 million in any one year. However, the capital budget assumes issuance of \$50.0 million each year from FY 2020 through post-FY 2023. Annual debt service would be \$20.7 million assuming a 5.0 percent interest rate and 20-year term; total debt service would be \$401.4 million.

Following the release of the Department of Elementary and Secondary Education's 2017 State of Rhode Island Schoolhouses report, Governor Raimondo established the Rhode Island School Building Task Force through executive order. The report was the culmination of a year-long assessment commissioned by the School Building Authority and completed by Jacobs Engineering Group. The report identified more than \$2.2 billion in deficiencies across the state's 306 public schools. The task force, led by the General Treasurer and the Commissioner of Elementary and Secondary Education, met several times during the fall of 2017 and submitted several recommendations. Among its recommendations were enhanced incentives for new projects and oversight measures to ensure efficient spending. It also recommended referenda to be put on the November 2018 and 2022 ballots for authorization to issue \$250.0 million of general obligation bonds each, a total of \$500.0 million. The bonds would be used for public school construction and repairs over a five year-period, with no more than \$100.0 million issued in any one year. The budget does not assume any new referenda will go before the voters in November 2020 or November 2022. It does contain legislation that will authorize incentives if this referendum is passed.

URI Narragansett Bay Campus. The plan includes \$45.0 million of new general obligation bonds to be submitted to the voters on the November 2018 ballot to renovate or replace the buildings, laboratories and infrastructure at the University's Narragansett Bay Campus. Improvements would also be done to the waterfront research vessel dock, roadways and walkways. Annual debt service would be \$3.6 million assuming a 5.0 percent interest rate and 20-year term; total debt service would be \$73.5 million.

RIC Horace Mann Hall. The plan includes \$25.0 million of new general obligation bonds to be submitted to the voters on the November 2018 ballot for renovations to Horace Mann Hall at Rhode Island College. Annual debt service would be \$2.0 million assuming a 5.0 percent interest rate and 20-year term; total debt service would be \$40.9 million.

Coastal Resiliency and Public Access Projects. The plan includes \$5.0 million for matching grants to public and non-profit entities for restoring or improving resiliency of vulnerable coastal habitats and restoring river and stream floodplains. Annual debt service would be \$0.4 million assuming a 5.0 percent interest rate and 20-year term; total debt service would be \$8.2 million.

Capital for Clean Water and Drinking Water. The plan includes \$7.9 million for clean water and drinking water infrastructure improvements. Annual debt service would be \$0.6 million assuming a 5.0 percent interest rate and 20-year term; total debt service would be \$12.9 million.

Wastewater Treatment Facility Resiliency Improvements. The plan includes \$5.0 million for matching grants for wastewater treatment facility resiliency improvements for those vulnerable to flooding, storm events, and environmental degradation. Annual debt service would be \$0.4 million assuming a 5.0 percent interest rate and 20-year term; total debt service would be \$8.2 million.

Dam Safety. The plan includes \$4.4 million for repairing or removing state-owned dams. Annual debt service would be \$0.4 million assuming a 5.0 percent interest rate and 20-year term; total debt service would be \$7.2 million.

Providence River Dredging. The plan includes \$7.0 million dredging of downtown Providence's rivers. Annual debt service would be \$0.6 million assuming a 5.0 percent interest rate and 20-year term; total debt service would be \$11.4 million.

State Bikeway Development Program. The plan includes \$5.0 million for designing, repairing, and constructing bikeways. Annual debt service would be \$0.4 million assuming a 5.0 percent interest rate and 20-year term; total debt service would be \$8.2 million.

Brownfield Remediation and Economic Development. The plan includes \$4.0 million for matching grants to public, private, and non-profit entities for brownfield remediation projects. Annual debt service would be \$0.3 million assuming a 5.0 percent interest rate and 20-year term; total debt service would be \$6.5 million.

Local Recreation Projects. The plan includes \$5.0 million for grants to municipalities for recreation development and acquisition projects. Annual debt service would be \$0.4 million assuming a 5.0 percent interest rate and 20-year term; total debt service would be \$8.2 million.

Access to Farmland. The plan includes \$2.0 million to protect the state's working farms through the Farmland Access Programs. Annual debt service would be \$0.2 million assuming a 5.0 percent interest rate and 20-year term; total debt service would be \$3.3 million.

Local Open Space. The plan includes \$2.0 million for grants to municipalities, local land trusts, and non-profit organizations to preserve open space in Rhode Island. Annual debt service would be \$0.2 million assuming a 5.0 percent interest rate and 20-year term; total debt service would be \$3.3 million.

Public Corporation Debt Management Act Debt Issues. The adopted plan also includes \$41.8 million of new authorization for debt that would not require voter approval, but does require Assembly approval pursuant to the Public Corporation Debt Management Act. The projects are described below.

URI Repaving, Hardscape and Landscape. The plan includes \$11.0 million from revenue bonds for the repaving and reconstruction of major parking facilities, internal roadways, walkways and associated infrastructure on the University's Kingston, Narragansett Bay, and Alton Jones campuses. Annual debt service would be \$0.9 million, assuming 5.0 percent interest and a 20-year term and be supported by general revenues, tuition, and parking fees.

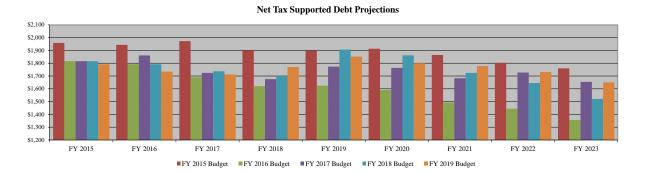
URI Utility Infrastructure Upgrade Phase I. The plan includes \$6.5 million from revenue bonds for upgrades to utility-related infrastructure on the Kingston Campus, including steam, water, sanitary, electrical, and storm water systems. Annual debt service would be \$0.5 million, assuming 5.0 percent interest and a 20-year term supported by general revenues, and tuition and fees.

URI Fire Safety and Protection – Auxiliary Phase II. The plan includes \$2.3 million from revenue bonds for the second phase of fire safety enhancements to the University's auxiliary enterprise buildings. Annual debt service would be \$0.2 million, assuming 5.0 percent interest and a 20-year term supported by student fees. The 2008 Assembly authorized \$19.4 million from revenue bonds for the first phase of this project, which is almost complete.

Eleanor Slater Hospital. The plan includes \$22.0 million through Certificates of Participation for renovations to Eleanor Slater Hospital. Annual debt service would be \$2.1 million assuming 15 years and 5.0 percent interest supported by general revenues. This is part of a \$49.9 million project to renovate three units for psychiatric patients that adhere to Joint Commission on Hospital Accreditation guidelines, upgrading one medical unit, new information technology and data systems, new elevators, roof replacement, new flooring, masonry work and new furniture and equipment.

Debt Levels

Total net tax supported debt decreases during the period through FY 2023 by \$120.0 million from \$1,851.0 million to \$1,650.5 million. Net tax supported debt had dropped to \$1,280.9 million in FY 2003 after the state used \$247.6 million of special revenue bonds backed by the state's tobacco master settlement agreement to defease general obligation bond debt in FY 2002.

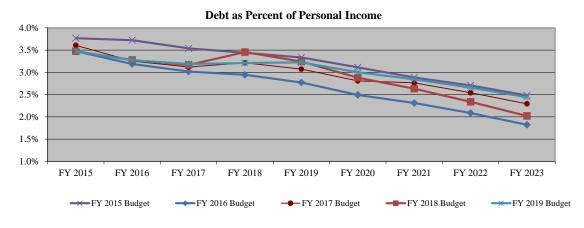


Past practice indicates that debt levels will be significantly higher as more projects are added within the five-year period of this capital budget. Similar to last year, but in a departure from past practice, the budget does not assume any new referenda will go before the voters in November 2020 or November 2022. The average bond referenda over the past five elections was \$189.3 million and the voters approved \$227.5 million on the November 2016 ballot. The Assembly approved \$367.3 million for the November 2018 ballot but the impact of future referenda is excluded from any bond or debt projections in the plan. The above chart shows projected debt levels for FY 2015 through FY 2023 in the past five budgets. The FY 2020 debt projection presented in the FY 2019 capital budget is \$76.1 million or 4.4 percent more than the FY 2020 projection in the FY 2018 capital budget.

Debt is often expressed as a percent of state personal income as a measure to compare across jurisdictions; state personal income is a rough measure of the state's wealth, and therefore its potential ability to service its debt. Net tax supported debt would decrease from 3.2 percent in FY 2017 to 2.4 percent in FY 2023 assuming that the capital budget is not increased. However, as with debt levels, past practice indicates it is likely to be higher than projected and as noted previously, the plan identifies no new general obligation bond funded debt.

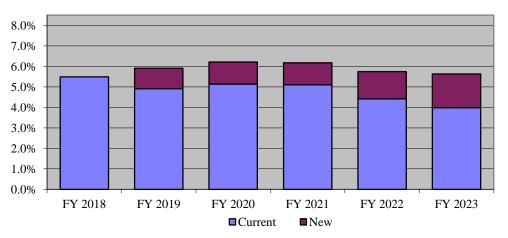
Debt ratios began increasing significantly in FY 1988, reaching a peak in FY 1994 as the Depositors Economic Protection Corporation and Convention Center debt was added. In FY 1994, net tax supported debt reached 8.4 percent of personal income. The current and prior administrations have expressed the reduction of that ratio as a major capital policy goal. The FY 2016 level of 3.3 percent is the lowest amount since Staff began keeping track in FY 1991 due to use of the tobacco master settlement agreement revenues securitization.

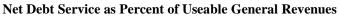
However, as with debt levels, past practices indicate it is likely to be higher than projected since as previously noted, the budget does not assume any new referenda will go before the voters in November 2020 or November 2022, a departure from past practice. The chart on the following page shows projected debt as percent of personal income for FY 2015 through FY 2023 in the past five budgets. The FY 2015 budget projected FY 2020 debt at 3.1 percent of personal income, which is 10 basis points higher than the 3.0 percent projected in the FY 2019 budget. The projections assume that the debt levels do not increase in subsequent budgets.



Debt Service

Useable general revenues are estimated collections net of the transfers to the Budget Stabilization and Cash Reserve account. These transfers ultimately become Rhode Island Capital Plan funds and cannot be used for debt service. The term net tax supported debt refers to all debt for which an appropriation is or may be required. That includes not only general obligation bonds and direct state issuance, but also debt issued by other entities for which the state is pledged to an annual lease payment or to make an appropriation in the event of a default. The proportion of net tax supported debt to useable general revenues provides a snapshot of how the state is leveraging its debt compared to available resources eligible to pay off that debt. For FY 2016 and FY 2017, debt service as a percent of general revenues was 5.0 percent and 5.3 percent, respectively. Debt service in the approved capital budget would increase from 5.5 percent of useable general revenues in FY 2018 to 6.2 percent in FY 2020 and FY 2021 before gradually decreasing to 5.6 percent in FY 2023.





Projects	1	5 Year Total		ject Total
Pastore Center	\$	21,725,000	\$	86,405,911
Other State Facilities		141,625,000	2	44,929,245
Other Projects		9,347,144		21,669,537
Total	\$	172,697,144	\$ 3	53,004,693
Sources of Funds				
Certificates of Participation - New	\$	22,000,000	\$	22,000,000
General Obligation Bonds		3,347,144		10,700,000
Rhode Island Capital Funds		147,350,000	3	20,304,693
Total	\$	172,697,144	\$ 3	53,004,693

Department of Administration

Summary. The Department of Administration requested capital expenditures of \$347.8 million, including \$162.0 million during the five-year period for 36 projects, three of which are new. Funding includes \$1.0 million from approved general obligation bonds and \$161.0 million from Rhode Island Capital Plan funds. The request is \$44.6 million more than the approved plan, of which \$43.1 million is for new projects.

The Governor recommended capital expenditures of \$321.5 million, including \$143.0 million in the fiveyear period for 34 projects. Funding in the five-year period is \$19.0 million less than requested. The Governor subsequently requested several amendments revising the projects to reflect delays or savings. She also submitted legislation to authorize the issuance of \$22.0 million through Certificates of Participation for the Hospital Consolidation project.

The Assembly provided total project costs of \$353.0 million, of which \$172.7 million will be used in the five-year period; funding for most projects is essentially consistent with the Governor's updated recommendations. This is \$31.5 million more than the original recommendation, including \$26.0 million for the Hospital Consolidation project, \$4.3 million for energy improvement projects at the Convention Center facility and the Dunkin' Donuts Center, and \$1.2 million for remaining projects.

Projects	Status	5 Year Total		Project Tot	
Pastore Center					
Pastore Central Power Plant	Revised	\$	750,000	\$	3,162,246
Pastore Center Buildings Demolition	Revised		3,175,000		7,390,046
Pastore Center Parking	Ongoing		-		3,528,649
Pastore Center Rehabilitation	Ongoing		15,100,000		36,770,617
Pastore Center Strategic Plan	Ongoing		-		2,125,500
Pastore Center Utilities Upgrade	Ongoing		1,300,000		8,998,402
Pastore Center Virks Building Renovation	Ongoing		-		21,623,458
Pastore Center Water Tanks and Pipes	Ongoing		1,400,000		2,806,993
Total		\$	21,725,000	\$	86,405,911

Pastore Central Power Plant. The Department requested \$750,000 from Rhode Island Capital Plan funds to continue work on the Central Power Plant in the Pastore Center in FY 2019. The power plant has the

capability to co-generate steam and electricity and is more than 10 years old. The project has been revised to include new expenditures to repair steam turbines. The Department indicated that as the power plant ages, ongoing improvements and certain parts need to be replaced to ensure that it functions properly; however, no funding is requested beyond FY 2019. *The Governor recommended funding as requested. She subsequently requested an amendment to reduce FY 2018 costs by* \$750,000 to reflect the updated projections. **The Assembly concurred.**

Pastore Center Buildings Demolition. The Department requested \$6.0 million from Rhode Island Capital Plan funds to be used in FY 2018 through FY 2020 to demolish the Pinel and the Welcome Arnold buildings, three facility shops and the old power plant on the Pastore Center. The total project cost of \$10.0 million is \$250,000 more than the approved plan, based on updated architectural and engineering services for the aforementioned buildings. The Department has not obtained the architectural and engineering services for which the approved plan includes \$0.2 million in the current year. It indicated that the services can be obtained relatively quickly.

The Governor recommended a project cost of \$2.1 million less than requested. The recommendation assumes use of \$750,000 annually in the five-year period. The Assembly provided a total of \$3.2 million in the five-year period, \$0.2 million less than recommended based on revised project plans, which reflects a one-year delay.

Pastore Center Parking. The Department requested new expenditures of \$2.1 million from Rhode Island Capital Plan funds to be used in FY 2019 and FY 2020 to construct additional parking spaces and to address stormwater discharge requirements. The request also includes \$1.1 million in the current year to construct parking spaces in the vicinity of the Virks Building. Subsequently, the Department indicated that parking costs related to the Virks Building might be better reflected in that project since the state will recover a portion of the project cost for rent through Medicaid. *The Governor did not recommend funding the new expenditures and included a project cost of \$3.5 million.* The Assembly concurred.

Pastore Center Rehabilitation. The Department requested \$36.7 million from Rhode Island Capital Plan funds, of which \$17.0 million will be used in the five-year period to fund major maintenance and capital repairs for multiple buildings at the Pastore Center. Work will focus on the following buildings: Benjamin Rush, Louis Pasteur, Mathias, and Hazard, and will address various code, heating, ventilating, and air conditioning and structural deficiencies.

The request is \$0.5 million more than the approved plan to include new expenditures programmed in FY 2023 to replace ceiling fan coil units in the Mathias Building. Previously approved expenditures were reprogrammed to reflect an updated project timeline. The Department reported that the new heating system is operational in the east side of the Benjamin Rush building; the west side is expected to be completed in March 2018. In spring 2018, the contractor will begin working on the fourth floor of the Louis Pasteur Building.

The Governor recommended \$15.1 million in the five-year period, \$1.9 million less than requested. The recommendation includes \$2.0 million each in FY 2019 and FY 2020, \$3.0 million in FY 2021, \$4.0 million in FY 2022 and \$4.1 million in FY 2023. She subsequently requested an amendment to include an additional \$2.5 million in FY 2018 to cover excess costs related to asbestos abatement in Barry and Simpson Halls and to replace windows in Benjamin Rush and the Louis Pasteur buildings. **The Assembly concurred.**

Pastore Center Strategic Plan. The Department requested \$4.3 million from Rhode Island Capital Plan funds to perform facility condition assessments of all properties under its purview. The Department indicated that condition assessments studies are in draft form and once they are completed, they will be used as one of the evaluating components for future requests. The request is \$2.2 million more than the approved plan and has been revised to include new master plans for the Departments of Corrections and

Transportation, the State House, and a statewide agency master plan. It should be noted that the State House Renovations project also includes \$0.2 million in FY 2019 for a master plan. *The Governor recommended funding consistent with the approved plan.* **The Assembly concurred.**

Pastore Center Utilities Upgrade. The Department requested \$1.3 million in FY 2019 to repair and make improvements to the electrical distribution system in the Pastore Center and to replace steam condensate pumps that the Department indicated are failing. The Department noted that some of the underground wiring is over 40 years old and has exceeded its useful life. An engineering survey was conducted in 2001 and concluded that the existing system is undersized and would possibly not support major future construction projects like the Reintegration Center, the new training school and others. The total project cost of \$8.5 million is \$0.8 million more than the approved plan and is consistent with past requests to rehabilitate the main generator at the Zambarano Campus. *The Governor recommended project costs of \$9.0 million, \$0.5 million more in the current year than requested based on projected expenditures.* **The Assembly concurred.**

Pastore Center Virks Building Renovation. The Department requested \$21.1 million from Rhode Island Capital Plan funds to renovate the Virks building in the Pastore Center to be occupied by the Executive Office of Health and Human Services. The project consists of interior renovations, including the electrical system, the heating, ventilation, and air conditioning system, and roof replacement. Once renovated, the building could accommodate 200 to 225 employees. The approved plan assumed that the state will recover a portion of the project cost for rent through Medicaid.

The request is \$1.6 million less than the approved plan due to the exclusion of the reappropriation; however, the Department indicated that \$1.0 million of the balance would be needed. The project is expected to be completed in December 2017. *The Governor included the reappropriation. Based on updated expenditure projections, the Governor requested an amendment to include \$1.1 million less in the current year.* **The Assembly concurred.**

Pastore Center Water Tanks and Pipes. The Department requested \$280,000 annually from Rhode Island Capital Plan funds in the five-year period to identify and address deficiencies at the Pastore Center with respect to water supply and distribution. According to the Department, in 1997, an analysis indicated that 80 out of 99 fire hydrants on the Campus could not supply sufficient water for firefighting. The total project cost of \$2.3 million is \$0.6 million more than approved to include new expenditures of \$280,000 each in FY 2022 and FY 2023. *The Governor recommended a total project cost of \$2.8 million, \$465,118 more than requested. This includes the reappropriation of \$0.2 million from FY 2017 unspent funds and an additional \$0.2 million based on anticipated expenditures. The Assembly concurred.*

Projects	Status	5 Year Total			Project Total		
Other State Facilities							
Board of Elections/Medical Examiners	New	\$	15,175,000	\$	15,685,000		
Eleanor Slater Hospital Reorganization	New		42,000,000		49,850,000		
Accessibility - Facility Renovations	Revised		4,000,000		8,604,129		
Chapin Health Laboratory	Revised		1,500,000		2,919,503		
Cranston Street Armory	Revised		6,500,000		12,007,073		
Convention Center Facility Renovations	Revised		9,300,000		14,600,694		
Dunkin Donuts Center	Revised		8,200,000		10,419,130		
McCoy Stadium Repairs	Revised		-		2,235,847		
IT Enterprise Operations Center	Revised		4,800,000		15,010,791		
Security Measures - State Buildings	Revised		1,250,000		1,750,000		
Shepard Building	Revised		3,750,000		3,750,000		
Washington County Government Center	Revised		6,950,000		9,910,315		
William Powers Building	Revised		10,000,000		18,469,923		
Big River Management Area	Ongoing		600,000		1,459,755		
Cannon Building	Ongoing		7,950,000		11,655,882		
Old Colony House	Ongoing		50,000		1,941,235		
Old State House	Ongoing		2,500,000		4,239,248		
State House Renovations	Ongoing		4,675,000		13,356,231		
State Office Building	Ongoing		4,350,000		9,987,235		
Veterans Memorial Auditorium Repairs	Ongoing		475,000		17,352,381		
Zambarano Buildings and Utilities	Ongoing		7,600,000		19,724,873		
Total		\$	141,625,000	\$	244,929,245		

Board of Elections/Medical Examiners. The Department requested new capital expenditures of \$4.5 million from Rhode Island Capital Plan funds to renovate the Board of Elections' office building in Providence. Renovations will include masonry, replacement of carpet, roof and the heating, ventilation and air conditioning system. The request assumes use of \$0.2 million in FY 2018 to begin the project. The Department indicated that a lot of the maintenance that should have occurred in the facility had been deferred, and some items now need immediate replacement.

The Governor recommended \$15.7 million to renovate the facility, which will be occupied by the Office of State Medical Examiners. This includes \$0.5 million in FY 2018 for asset protection and engineering work, and construction costs of \$7.2 million in FY 2019 and \$8.0 million in FY 2020. The Assembly concurred.

Eleanor Slater Hospital Reorganization. The Department of Administration's capital budget includes \$38.3 million from Rhode Island Capital Plan funds to reorganize hospital operations for the Department of Behavioral Healthcare, Developmental Disabilities and Hospitals. The request assumes two options. First, renovating the Regan Building to consolidate psychiatric patients and administrative support services. A portion of the Mathias Building would also be renovated for forensic psychiatric patients. The second option calls for the renovation of the Gloria McDonald Building. The building is currently vacant and the Department has previously indicated it would need a complete overhaul, including exterior renovation, upgrading the electrical and plumbing systems and installing a new heating, ventilation and air conditioning system.

Subsequent to the capital budget submission, the Department of Administration indicated that it is pursuing other options. One option would be to renovate the Department of Children, Youth and Families' Youth Assessment Center.

The Governor recommended a project cost of \$23.8 million from Rhode Island Capital Plan funds. This is \$14.5 million less than requested, based on current conceptual design of the Roosevelt Benton facility and renovations to the Regan building. The recommendation includes \$7.9 million in FY 2018, \$11.8 million in FY 2019 and \$4.1 million in FY 2020.

She subsequently requested an amendment to shift \$11.8 million of Rhode Island Capital Plan funds from FY 2019 to FY 2020, to add \$4.0 million in FY 2021, and to issue \$22.0 million through Certificates of Participation for the project. The estimated total project cost is \$49.9 million, which was increased to make repairs to meet Joint Commission on Accreditation of Healthcare Organization requirements. The new plan calls for renovations to Regan and Benton buildings on the Pastore Center and the Beasley Building on the Zambarano Campus. Through the reorganization, two buildings will close: Adolph Meyer and Pinel. The plan is in coordination with the Division of Capital Asset Management and Maintenance and the Department of Behavioral Healthcare, Developmental Disabilities and Hospitals. The Assembly concurred and included the authorization in Article 16 of 2018-H 7200, Substitute A, as amended.

Accessibility – Facility Renovations. The Department requested \$5.0 million from Rhode Island Capital Plan funds to be used in the five-year period for renovations of state-owned long-term care and community based facilities, health centers, group homes, fire safety improvements, accessibility renovations to state administrative and higher education institutions and other renovations to buildings throughout the state where open meetings are held, such as senior citizen centers. Projects are prioritized based on the results of a statewide accessibility survey that the Governor's Commission on Disabilities completed in FY 2012. The FY 2016 approved plan transferred the oversight of the accessibility project to the Department of Administration's budget. The Commission continues to be responsible for project prioritization. Funding includes \$1.0 million annually and the request adds \$1.0 million for FY 2023.

The Governor reduced annual funding from FY 2019 through FY 2021 by \$0.5 million and included a total project cost of \$3.5 million in the five-year period. She subsequently requested an amendment to restore \$0.1 million in FY 2018 and \$0.5 million in FY 2019. **The Assembly concurred.**

Chapin Health Laboratory. The Department requested \$8.7 million from Rhode Island Capital Plan funds, of which \$6.9 million will be used in FY 2019 and FY 2020 to renovate the Chapin Health Laboratory. Infrastructure updates will include laboratory exhaust retrofit, new decomposition room ventilation, a new boiler system and upgrading the heating, ventilation and air conditioning system. The request is \$1.6 million more than the approved plan. The Department indicated that there are health and safety issues that must be addressed and the request assumes fixing mechanical issues with the boiler, as it would likely take more than three years to build a new health laboratory facility.

The Department of Health submitted a separate capital budget requesting \$90.0 million from new general obligation bonds to build a health laboratory.

The Governor recommended \$1.5 million in the five-year period, including \$1.0 million in FY 2019 and \$0.5 million in FY 2020 to address mechanical and electrical issues, and to upgrade the heating and air conditioning system. The recommendation is \$4.1 million less than the approved plan. As previously noted, the Governor recommended funding to renovate the Board of Elections' building to house the Office of State Medical Examiners. Based on anticipated expenditures, the Governor requested an amendment to include savings of \$0.1 million in FY 2018. The Assembly concurred.

Cranston Street Armory. The Department requested new expenditures of \$3.2 million from Rhode Island Capital Plan funds in FY 2019 and FY 2020, including \$2.5 million to stabilize the exterior west side of the Cranston Street Armory and \$0.7 million to repair the boiler. The total project cost of \$8.5 million is \$3.0 million more than the approved plan. All windows above the ground level were boarded up and in 2006, the Administration conducted a feasibility assessment study to determine a use plan for the facility. Some

of the recommendations for use included: state lab, museum, archive/storage, public school, apartments, athletic facility and others. Estimated project costs for the aforementioned uses ranged from \$41 million to \$103 million. Subsequently, the Administration established a re-use steering committee to explore other options, including funding mechanisms.

The Governor recommended a project cost of \$11.4 million, \$5.9 million more than the approved plan for ongoing rehabilitation of the Armory. The recommendation includes \$500,000 annually from FY 2019 through FY 2021, \$2.0 million in FY 2022, and \$3.0 million in FY 2023. She subsequently requested an amendment to restore \$0.6 million in the current year, which will be used to stabilize the exterior of the building. **The Assembly concurred.**

Convention Center Facility Renovations. Consistent with the approved plan, the request includes \$8.3 million from Rhode Island Capital Plan funds, of which \$4.5 million will be used from FY 2019 through FY 2022 for improvements to the Convention Center Facility. The Authority indicated that preventive maintenance is required in order to maintain the venue to attract and keep customers. The state must pay Convention Center debt service that is not covered by operating revenue. To the extent the Authority sets aside resources for upkeep, its operating deficit grows, increasing the state's debt service costs.

The Governor recommended \$5.0 million in the five-year period, which assumes use of \$1.0 million annually. The total recommendation is \$0.1 million more than requested; however, expenditures were reprogrammed to reflect a revised project schedule and to include funding for FY 2023.

The Governor subsequently requested two amendments, adding \$0.9 million in the current year for asset protection projects and improvements to the Convention Center facility. The second amendment would allow the Authority to borrow \$4.3 million from the Rhode Island Infrastructure Bank's Energy Efficiency Fund to make energy efficiency improvements at the Convention Center and the Dunkin Donuts Center. Annual debt service would be paid by energy and maintenance savings and would be \$0.5 million annually over 11 years.

The Assembly concurred with the original recommendation and the amendment to add \$0.9 million. It did not concur with the borrowing and instead provided pay-go funding of \$4.3 million from Rhode Island Capital Plan funds in FY 2019 for energy efficiency projects. It also assumed \$0.3 million of general revenue savings. Once completed, the improvements are estimated to save \$0.5 million annually from general revenues.

Dunkin' Donuts Center. Consistent with the approved plan, the request includes \$14.3 million from Rhode Island Capital Plan funds for renewal and replacement expenses for the Dunkin' Donuts Center. The Center was purchased by the Convention Center Authority with revenue bonds and leased back to the state. Rental payments from the Center lease are applied to the debt service payments on the revenue bonds. Bond covenants from the 2006 purchase and renovation financing require that funds be set aside each year to maintain the facility.

The Governor recommended a total project cost of \$11.3 million. This is \$3.1 million less than the approved plan. The recommendation assumes use of \$1.5 million annually from FY 2019 through FY 2021 and \$1.9 million annually for FY 2022 and FY 2023. Based on updated expenditure plans, the Governor requested an amendment to reduce current year funding by \$865,000. The Assembly concurred.

IT Enterprise Operations Center. The Department requested \$3.1 million to be used from FY 2019 through FY 2021 for various projects, including replacing the chiller and boiler, and improving the heating, ventilation and air conditioning system. The Department purchased the building off Jefferson Boulevard in 2009, completed a major renovation and moved in November 2011. The total project cost of \$13.9

million is \$1.9 million more than the approved plan to reflect updated project costs for the replacement of the chiller and the boiler.

The Governor recommended \$15.1 million, which assumes use of \$4.8 million in the five-year period. This is \$3.1 million more than the approved plan to upgrade the data center facility and replace the roof. She subsequently requested an amendment to reduce funding by \$75,000 in the current year. The Assembly concurred.

McCoy Stadium Repairs. The Department requested \$0.2 million annually from Rhode Island Capital Plan funds for asset protection projects programmed through FY 2023. This covers preventative maintenance, small scale repair and electrical distribution projects. The current lease agreement with the Pawtucket Red Sox expires in 2021. This brings total project costs to \$3.0 million. *The Governor did not recommend funding, consistent with the approved plan. She subsequently requested an amendment to include \$0.3 million in the current year for asset protection projects.* The Assembly concurred.

Security Measures – State Buildings. The approved plan includes \$0.5 million from Rhode Island Capital Plan funds in FY 2018, of which \$250,000 would be used to address security issues throughout the Cannon Building and the remaining \$250,000 to address other state facilities. The project has been revised to include an additional \$2.5 million. The Department indicated that a pilot project was initiated in March 2016 to assess 12 state facilities and found several areas that are in need of improvements: access control systems, panic alarms, adequate video surveillance coverage and instruction detection alarms.

The Governor recommended \$1.5 million, which assumes use of \$250,000 annually. This is \$1.0 million less than requested; however, it is \$1.0 million more than the approved plan. She subsequently requested an amendment to restore \$250,000 in the current year to reflect anticipated expenditures. **The Assembly concurred.**

Shepard Building. The approved plan includes \$4.9 million from Rhode Island Capital Plan funds to make repairs to the Shepard Building; funding is programmed through FY 2021. The project will include roof replacement, receiving door replacement, renovations to the Westminster Street entrance, structural facade repair, and replacement of all restroom floors. The University anticipated that this will reduce operating and maintenance costs, improve health and safety and beautify the building. The Department indicated that it inadvertently omitted \$2.0 million of previously approved funding for FY 2021 and the total needed is consistent with the approved plan.

The Governor recommended expenditures of \$3.8 million, reducing the approved plan by \$1.1 million. This assumes use of \$0.1 million in FY 2018, \$650,000 in FY 2019, and \$750,000 annually from FY 2020 through FY 2023. The Assembly concurred with the total project cost; however, shifted a total \$0.4 million from FY 2018 and FY 2019 to FY 2020 and FY 2021 to reflect current scheduling.

State House Energy Management Improvement. The approved plan includes a total of \$5.0 million from Rhode Island Capital Plan funds to renovate the boiler room of the State House. The Department requested a project cost of \$0.8 million, including use of \$150,000 each in FY 2018 and FY 2019 for architectural and engineering services for design options for the relocation of the boiler room. The Department indicated that the construction that is being considered will be substantially different from what was originally approved. Once the design is complete, it will have a better estimate for the construction costs. The current heating system is over 100 years old and air conditioning for most offices is provided by window air conditioning units. *The Governor concurred, with the exception of providing \$150,000 less in the current year. The Administration indicated that the project is not moving. She subsequently requested an amendment to remove funding programmed in FY 2019.* The Assembly concurred.

Washington County Government Center. The Department requested \$9.4 million from Rhode Island Capital Plan funds, of which \$5.2 million will be used in the five-year period for ongoing renovations at the Washington County Government Center, including upgrading the heating, ventilation and air conditioning system. The building, which contains 45,000 square feet houses the operations of the Coastal Resources Management Council, the Division of Motor Vehicles, and the Department of Children, Youth and Families. The request is \$1.5 million more than the approved plan, which includes new expenditures to replace windows throughout the building and is consistent with past requests. This is offset by a reduction to previously planned projects such as interior improvements.

The Governor recommended \$10.2 million, \$0.8 million more than requested. It assumes use of \$7.0 million in the five-year period, including \$950,000 in FY 2019, \$1.0 million in FY 2020, \$2.0 million in FY 2021, and \$3.0 million in FY 2022. The Governor requested an amendment to reduce funding by \$250,000 in the current year. The Assembly concurred.

William Powers Building. The Department requested \$13.6 million from Rhode Island Capital Plan funds to be used in the five-year period for repairs and renovations, such as window replacement and cooling tower upgrades at the William Powers Building. General renovations include bathroom repairs, security upgrades, and painting.

The total project cost of \$22.5 million is \$3.9 million more than the approved plan and was revised to include new expenditures of \$2.0 million to upgrade equipment in the heating, ventilation and air conditioning system. Various smaller scale projects such as elevator repairs, painting and repairing the plaza were also revised to reflect an updated construction schedule. *The Governor recommended \$10.5 million in the five-year period, including \$2.0 million annually from FY 2019 through FY 2021, and \$2.3 million annually in FY 2022 and FY 2023. She subsequently requested an amendment to reduce funding by \$350,000 in FY 2018 and \$0.5 million in FY 2019.* The Assembly concurred.

Big River Management Area. The Department requested \$1.7 million, of which \$0.7 million from Rhode Island Capital Plan funds will be used in the five-year period for infrastructure repairs and improvements at the Big River Management Area. This project includes funding for security, litter/dumping enforcement and demolition of vacant homes. The Big River Management Area must be protected for future development as a source of potable water. The request is \$163,893 more than the approved plan, including new expenditures of \$100,000 in FY 2023 and previously planned projects were reprogrammed to reflect an updated project timeline. *The Governor recommended \$0.1 million less than requested, which is \$25,000 more than the approved plan. She subsequently requested an amendment to reduce current year funding by \$75,000, based on anticipated expenditures. The Assembly concurred.*

Cannon Building. The Department requested \$14.4 million from Rhode Island Capital Plan funds, of which \$10.2 million will be used from FY 2019 through FY 2022 for repairs and renovations to the Cannon Building. The Department plans to renovate the restrooms, and improve the exterior sidewalk and the delivery area to allow large trucks access to load and unload materials. The request is \$2.7 million more than the approved plan, reflecting revised costs to replace windows and to upgrade the electrical system in the building. The request includes \$50,000 in FY 2018 for security cameras. It should be noted that the approved plan includes \$250,000 in the Department of Administration's budget to improve the security system of the building. *The Governor recommended a project cost of \$11.7 million, which is consistent with the approved plan; however, expenditures were reprogrammed to reflect a revised project schedule.* **The Assembly concurred.**

Old Colony House. Consistent with the approved plan, the Department requested \$150,000 from Rhode Island Capital Plan funds to be used in FY 2018 and FY 2019 to repair and renovate the Old Colony House, specifically repointing the exterior of the building and replacing the gutters. Funds have been used to mitigate structural issues, including the clock tower that the Department has recently uncovered, electrical

rewiring as well as painting the second floor. *The Governor concurred. She subsequently requested an amendment to reduce current year funding by* \$75,000, *based on anticipated expenditures.* **The Assembly concurred.**

Old State House. The Department requested \$3.5 million from Rhode Island Capital Plan funds, of which \$1.1 million will be used from FY 2019 through FY 2020 for renovations at the Old State House, including exterior improvements, window replacement and sidewalk repairs. The request adds \$0.2 million in FY 2020 for painting the interior of the building, which the Historical Preservation and Heritage Commission indicated was done more than 20 years ago. *The Governor recommended a project cost of \$4.2 million, \$0.8 million more than requested, to primarily include funding for FY 2022 and FY 2023.* **The Assembly concurred.**

State House Renovations. The Department requested \$4.8 million from Rhode Island Capital Plan funds, to be used in the five-year period for exterior and interior improvements, and grounds and walkway repairs. Interior work will focus on painting of ceilings, dome repairs and window repairs. The request of \$13.3 million is \$1.7 million more than the approved plan, including new expenditures of \$1.5 million in FY 2023 for roof repair. Through FY 2017, \$6.6 million has been spent. *The Governor concurred and included \$0.5 million more than requested, including \$0.6 million more in the current year, and \$0.1 million less in FY 2020. She subsequently requested an amendment to reduce current year expenditures by \$0.4 million, based on updated plans. The Assembly concurred.*

State Office Building. The Department requested \$4.5 million from Rhode Island Capital Plan funds to be used from FY 2019 through FY 2021 for renovations at the State Office Building. The project includes upgrading the heating, ventilation and air conditioning system, fire code compliance, refurbishing the parking lot, general repairs and elevator repairs, in order to comply with Americans with Disabilities Act standards. The request of \$10.6 million is \$0.4 million or 3.6 percent more than the approved plan to include office renovations for the Legal Division. Expenditures through FY 2017 total \$4.2 million.

The Governor essentially concurred with the total funding requested in the five-year period; however, expenditures were reprogrammed to reflect a revised project schedule. She subsequently requested an amendment to reduce current year expenditures by \$0.3 million, based on updated plans. The Assembly concurred.

Veterans Memorial Auditorium Repairs. The Department requested \$0.7 million from Rhode Island Capital Plan funds to be used from FY 2018 through FY 2021 for ongoing asset protection costs of the Veterans Memorial Auditorium, which went through a major renovation. Programmed expenditures include replacing a handicap lift, installing walls to reduce noise levels, and installing lighting fixtures. The request of \$17.4 million is \$0.3 million less than the approved plan to reflect the exclusion of some prior year expenditures. *The Governor did not include the automatic reappropriation of \$0.1 million. She subsequently requested an amendment to restore the funds.* **The Assembly concurred.**

Zambarano Buildings and Utilities. The Department requested \$7.8 million from Rhode Island Capital Plan funds to be used in the five-year period for capital repairs to various buildings and equipment at the Zambarano Campus of the Eleanor Slater Hospital in Burrillville. The Zambarano Campus includes buildings totaling 307,000 square feet on 460 acres of land. The project cost of \$20.0 million is \$0.2 million, or 1.1 percent, less than the approved plan and previously planned projects are reprogrammed to reflect an updated construction schedule.

The Governor recommended capital expenditures of \$19.0 million. This is \$1.0 million less than requested and expenditures were reprogrammed to reflect a revised project schedule. The recommendation includes \$1.5 million annually in FY 2019 and FY 2020, and \$2.3 million annually in FY 2021 and FY 2022. She

subsequently requested an amendment to restore \$0.7 million in the current year. The Assembly concurred.

Ladd Center Asset Protection. The Department requested \$300,000 from Rhode Island Capital Plan funds, assuming use of \$50,000 annually for asset protection projects at the Ladd Center. The Department indicated that there are sinkholes in various parking lots, and mechanical and structural issues with its warehouse. The State's Bomb Squad and the Fire Training Academy are also located at the Ladd Center. The roads and surrounding areas must be maintained for safe and efficient travel of employees. *The Governor did not recommend funding.* **The Assembly concurred.**

Projects	Status	5	Year Total	Project Total		
Other Projects						
Energy Efficiency	Revised	\$	3,500,000	\$	4,000,000	
Environmental Compliance	Revised		1,000,000		2,711,331	
Replacement of Fueling Tanks	Ongoing		1,500,000		4,258,206	
South County Groundwater Protection/Acquisition	Ongoing		3,347,144		7,000,000	
Statewide Emergency Water Interconnect Projects	Ongoing		-		3,700,000	
Total		\$	9,347,144	\$	21,669,537	

Energy Efficiency. The Department requested \$6.0 million from Rhode Island Capital Plan funds for energy efficiency projects, including indoor and outdoor lighting projects, new heating, ventilation and air conditioning, renewable energy and building automation systems. In December 2015, Governor Raimondo issued Executive Order 15-17: "State Agencies to Lead by Example in Energy Efficiency and Clean Energy" establishing a Lead by Example program in the Office of Energy Resources. The executive order charged the Office with overseeing and coordinating efforts to reduce energy consumption. Some of the program's goals are to improve state facility infrastructure, reduce state facility operating and on-going maintenance costs, and to reduce greenhouse gas emissions. Funding includes \$1.0 million annually and the request adds \$1.0 million for FY 2023.

The Governor recommended \$4.0 *million. This includes annual funding of* \$500,000 *each from FY 2018 through FY 2021,* \$0.5 *million less annually than the approved plan and adds* \$1.0 *million each in FY 2022 and FY 2023.* **The Assembly concurred.**

Environmental Compliance. The Department requested \$0.6 million from Rhode Island Capital Plan funds to be used from FY 2019 through FY 2021 for projects that assist state agencies in maintaining compliance with all state and federal environmental rules and regulations. Funds will also be used to support the costs of mitigating asbestos, remediation of contaminated soils and other environmental issues for buildings under the Department's jurisdiction. Funding in the five-year period is consistent with the approved plan. This will bring total expenditures to \$2.5 million for this ongoing project.

The Governor recommended \$1.0 million in the five-year period, \$0.4 million more than requested. This reflects funding of \$0.2 million each in FY 2022 and FY 2023. She subsequently requested an amendment to reduce current year expenditures by \$0.3 million, based on updated plans. The Assembly concurred.

Replacement of Fueling Tanks. The Department requested \$4.7 million from Rhode Island Capital Plan funds, of which \$1.6 million will be used in the five-year period to replace failing tanks at six of the 15 state-owned and operated fueling stations for state vehicles. In FY 2017, tank replacement at Belleville and Cherry Hill was completed. In FY 2018, tanks in Lincoln and Middletown are scheduled to be replaced. The request is \$0.5 million more than the approved plan, including new expenditures of \$330,000 in FY

2023 to replace tanks on Pontiac Avenue in Cranston and increases of \$30,000 each in FY 2021 and FY 2022. Reported expenditures for FY 2017 were also \$0.1 million above the final appropriation.

The Governor recommended a project cost of \$4.5 million, \$0.2 million less than requested. This adjusts for overstated expenditures and includes \$90,000 less in the five-year period. She subsequently requested an amendment to reduce current year expenditures by \$0.3 million, based on updated plans. The Assembly concurred.

South County Groundwater Protection/Acquisition. The Department requested \$7.0 million from approved general obligation bond proceeds, of which \$1.9 million will be used in FY 2018 and \$1.0 million in FY 2019 to purchase water development rights from private landowners for well sites identified as high capacity. This project is funded with \$9.3 million from bond proceeds, of which \$1.3 million was authorized by the voters in 2000 and \$8.0 million in 2004. *The Governor concurred with the total project costs; however, expenditures were reprogrammed in the five-year period to reflect an updated project schedule.* **The Assembly concurred.**

Statewide Emergency Water Interconnect Projects. Consistent with the approved plan, the Department requested \$3.7 million from previously approved general obligation bonds to be used through FY 2018 to continue a project to establish statewide emergency water interconnections between the state's 32 largest water supply systems. This assumes use of \$2.1 million in the current year for an interconnection from Woonsocket to Cumberland. A system of interconnections will enable the movement of water from one source or system to another during any emergency, such as pipe breaks or water source contamination. The interconnections are funded with \$15.0 million from bond proceeds, of which \$10.0 million was authorized by the voters in 1987 and \$5.0 million in 2004. *The Governor recommended funding as requested.* **The Assembly concurred.**

Projects	Projects Status 5 Year Total		Project Total		
Quonset Industrial Park Renovations	New	\$	14,000,000	\$	14,000,000
I-195 Redevelopment District	Revised		300,000		3,049,630
Quonset Piers	Ongoing		77,500,000		90,000,000
Innovation Centers	Ongoing		17,500,000		20,000,000
Port of Providence	Ongoing		2,500,000		20,000,000
Affordable Housing	Ongoing		30,000,000		65,000,000
Urban Revitalization and Blight Remediation	Ongoing		5,000,000		10,000,000
Total		\$	146,800,000	\$	222,049,630
Sources of Funds					
General Obligation Bonds		\$	95,500,000	\$	165,000,000
Other Funds			4,000,000		21,000,000
Other Revenue Bonds			21,000,000		31,449,630
Rhode Island Capital Funds			26,300,000		4,600,000
Total		\$	146,800,000	\$	222,049,630

Executive Office of Commerce

Summary. The Executive Office of Commerce requested total capital expenditures of \$267.0 million, of which \$136.6 million will be used in the five-year period for six projects. Funding in the five-year period consists of \$90.7 million from general obligation bond proceeds approved by the voters on the November 2016 ballot, \$21.0 million from Rhode Island Capital Plan funds and \$25.0 million from other fund sources.

The Governor recommended total project funding of \$221.4 million, of which \$151.8 million is for the fiveyear period. The recommendation is \$45.6 million less than requested, to reflect a correction to the request and the exclusion of exhausted fund sources. The recommendation includes one new \$14.0 million project funded from Rhode Island Capital Plan funds. The Assembly provided \$0.6 million more than recommended from Rhode Island Capital Plan funds for the I-195 Redevelopment Commission, and shifted funding for the Quonset Piers project from FY 2018 to the FY 2019 to FY 2023 period.

Quonset Industrial Park Renovations. The voters have previously approved general obligation bonds for infrastructure improvements at the Quonset Business Park in North Kingstown, including \$48.0 million in 2004, \$72.0 million in 1996, and \$90.0 million in 2016. The Quonset Development Corporation manages the park and its capital projects, which are designed to increase the appeal of Quonset to current and potential business tenants. Revenues supporting the Corporation's budget come from rentals, land sales and utility income generated at the park. The capital request did not include any new projects.

The Governor proposed infrastructure improvements at the Quonset Business Park, including increasing roadway crossing capacity and utility relocation to support increased shipping weight capacity for future development. The Governor recommended total project costs of \$14.0 million from Rhode Island Capital Plan Funds, and programmed funding of \$4.0 million each in FY 2019 and FY 2020, and \$6.0 million in FY 2021. The Assembly concurred.

I-195 Redevelopment District. The Office requested \$7.0 million, which is \$4.6 million more than the approved plan for professional legal and engineering services related to the maintenance and marketability

of the I-195 land under the I-195 Commission's purview. The request programs \$0.9 million each for FY 2018 and FY 2019, and \$0.8 million each for FY 2020 through FY 2023.

The Commission is the zoning entity for the I-195 Redevelopment District. It requires engineering and design work related to project feasibility, project diligence, and overall district planning; the Commission capitalizes these costs due to their transactional nature; however, these costs may not fit the definition of capital projects. It should be noted that if the Commission successfully closed on five properties per year, consistent with the assumptions in the requested budget, the available plots would be sold by mid-FY 2021; the budget plans funding through FY 2023.

The Governor recommended total project costs of \$2.4 million, including \$146,053 more than enacted from Rhode Island Capital Plan funds in the current year for projects under agreement, and \$0.3 million for FY 2019.

Subsequent to the budget submission, the Governor requested an amendment to provide an additional \$0.6 million for the I-195 Redevelopment Commission to cover the cost of temporary parking during the Garrahy garage construction. The Assembly concurred.

Quonset Piers. The Office requested \$95.0 million, \$5.0 million more from Rhode Island Capital Plan funds than the approved plan. Funding includes \$50.0 million from new general obligation bonds, \$21.0 million from revenue bonds to be issued by the Corporation, \$20.0 million from Rhode Island Capital Plan funds, and \$4.0 million from the Quonset Development Corporation to refurbish and build an extension on Pier 2 at the Port of Davisville. The bond funds were approved by the voters in November 2016.

The approved plan included a \$25.0 million revenue bond; however, to decrease its future debt obligations the Corporation plans to include \$4.0 million from its own resources in increments of \$1.0 million per year, beginning in FY 2019. The approved plan also includes \$15.0 million from Rhode Island Capital Plan funds, the additional \$5.0 million was requested in error. The request programs \$12.0 million for the current year, \$14.5 million for FY 2019, \$13.6 million for FY 2020, \$27.3 million for FY 2021, and \$27.3 million for FY 2022, of which \$21.0 million is from the revenue bonds.

The Governor recommended total project costs consistent with the approved plan to correct the request, and included \$21.0 million from revenue bonds and \$4.0 million from the Quonset Development Corporation's resources, consistent with the request. The recommendation programs \$12.1 million in the current year, \$14.5 million in FY 2019, \$13.5 million in FY 2020, \$27.5 million in FY 2021, and \$22.0 million in FY 2022. Based on projected expenditures, the Assembly shifted \$1.7 million from FY 2018 to later years, including \$0.7 million in FY 2019 and \$0.5 million each in FY 2020.

Innovation Centers. The Office requested \$20.0 million from general obligation bond funds approved by the voters in 2016 for one or more innovation campuses to facilitate collaboration between the University of Rhode Island, other higher education institutions, and the business community to expedite the conversion of research into marketable production or producers. The minimum award will be \$5.0 million and applicants must provide a match to state project funding of at least one to one. The request for proposals was released during the fall of 2017 and awards were anticipated be announced in spring of 2018.

The request programs \$2.5 million for the current year, \$7.5 million for FY 2019, and \$5.0 million each year for FY 2020 and FY 2021. *The Governor recommended funding as requested.* The Assembly concurred. No awards have been announced as of June 2018.

Port of Providence. The Office requested \$20.0 million from general obligation bond funds approved by the voters on the November 2016 ballot for land acquisition and infrastructure improvements to the Port of Providence. Expansion and improvements at the port are anticipated to attract three to four new tenants

through a container port development or other market-driven operations. Currently, a working group consisting of members of ProvPort, the Commerce Corporation, and the City of Providence are developing a land acquisition strategy; land acquisition and infrastructure improvements are anticipated to begin in the current year. The request programs \$17.5 million for FY 2018 and \$2.5 million for FY 2019, though it should be noted that the project is anticipated to continue through FY 2022. *The Governor recommended funding as requested.* The Assembly concurred.

Affordable Housing. Consistent with the approved plan, the Office requested \$43.0 million from general obligation bond funds to support the development or rehabilitation of 800 affordable homes. The current year request includes \$3.0 million from bonds approved in 2012, not yet disbursed, and \$40.0 million approved by the voters in November 2016. The request programs funding at \$13.0 million in the current year and \$10.0 million each year during the FY 2019 through FY 2021 period. *The Governor recommended total project costs of \$65.0 million and programed \$125,000 more in the current year than requested from bonds approved in 2012 but not yet disbursed, and the remaining funding as requested.* **The Assembly concurred.**

Urban Revitalization and Blight Remediation. The Office requested \$10.0 million from general obligation bond funds approved by the voters in November 2016 for the Urban Revitalization and Blight Remediation program administered by Rhode Island Housing. The requested funds support a statewide initiative to incentive razing and/or redeveloping residential or commercial properties, and public and community spaces; the program prioritizes urban areas through a \$7.5 million set aside. Rhode Island Housing reported the entire \$10.0 million will be available to development projects through its competitive application process. The request programs the \$10.0 million in FY 2018; however, the agency reported it does not anticipate disbursing all funding until FY 2020.

The Governor recommended total project costs as requested and programed \$5.0 *million each for FY 2018 and FY 2019.* **The Assembly concurred.**

Projects Center General Asset Protection	Status	5 Year Total		Project Total	
	Revised	\$	5,000,000	\$	7,468,035
Total		\$	5,000,000	\$	7,468,035
Sources of Funds					
Rhode Island Capital Funds		\$	5,000,000	\$	7,468,035
Total		\$	5,000,000	\$	7,468,035

Department of Labor and Training

Summary. The Department of Labor and Training requested a total of \$8.2 million, of which \$4.9 million would be used in the five-year period with funding from Rhode Island Capital Plan funds. The request is for two projects, one of which is new. *The Governor recommended a total of \$7.8 million from Rhode Island Capital Plan funds, with \$4.5 million to be spent in the five-year period.* **The Assembly reduced funding for FY 2018 by \$1.0 million, increased FY 2019 expenditures by \$0.5 million, and concurred with the remainder of the recommendation.**

Center General Asset Protection. The Department requested total project costs of \$8.0 million from Rhode Island Capital Plan funds for the Center General Asset Protection project. The Department programmed \$1.8 million to be spent in FY 2018 and \$4.9 million to be spent from FY 2019 through FY 2022. Funding supports 15 different asset protection projects for the Center General Complex in Cranston and the Arrigan Rehabilitation Center in Providence. The Department expects to complete all 15 projects from FY 2018 through FY 2022. The request is \$0.5 million more than the approved capital plan and \$2,500 more than last year's request, reflecting the Department's new estimated total project costs of \$1.3 million for the redesign and rebuild of the glass connectors between buildings 72 and 73 and replacement of the roofs on buildings 70, 72, and 73.

The Governor recommended a total project cost of \$7.8 million, or \$0.2 million less than the approved plan. The recommendation reflects \$3.3 million spent prior to the five-year period; the Department's request indicated it had spent \$3.1 million. The recommendation provides \$4.5 million to be spent from FY 2019 through FY 2023, which reflects an extension of the project timeline.

The Governor subsequently requested an amendment to reduce FY 2018 expenditures by \$1.0 million and increase FY 2019 expenditures by \$0.8 million to reflect updated timelines. The Assembly concurred with the Governor's amendment for FY 2018 and increased FY 2019 expenditures by \$0.5 million.

Real Jobs RI Data Management System. The Department requested total project costs of \$200,000 from the Information Technology Investment Fund for FY 2018 to build a data management system for the Department's Real Jobs RI program, which provides grants to local companies struggling to fill open positions using a combination of state and federal funds. These grants are then used to train workers for the open positions.

Currently, the Department uses a paper-based system to manage the grants. The Department noted that the system is time intensive which could lead to federal funding being returned, though none has to date. The request is for a system that will electronically manage participant enrollment, partnership engagement, and resource allocation. The Department believes this would make the program run more efficiently and provide time for staff to perform grant advising duties, eliminating a need for additional staff. *This project*

did not appear in the Governor's capital recommendation; however, the project is approved for funding from the Information Technology Investment Fund. **The Assembly concurred.**

Department of Revenue

Status	5 Year Total		Project Total	
Ongoing	\$	-	\$	20,559,481
	\$	-	\$	20,559,481
	\$	-	\$	20,347,481
		-		212,000
	\$	-	\$	20,559,481
		Ongoing \$ \$ \$	Ongoing \$ - \$ - \$ - \$ -	Ongoing \$ - \$ \$ - \$ \$ - \$ - \$

Summary. The Department of Revenue requested total project costs of \$28.1 million from all funds, of which \$2.9 million from Rhode Island Capital Plan funds would be spent in the FY 2019 through FY 2023 period. The request is for four projects, three of which are new.

The Governor's recommendation includes \$0.6 million from Certificates of Participation in FY 2018 to complete the Integrated Tax System taxpayer portal. **The Assembly concurred.**

Integrated Tax System. Consistent with the approved plan, the Department requested total project costs of \$25.2 million to consolidate separate Division of Taxation programs and functions into one computer system. The system was anticipated to launch a new consumer portal in June 2017; however, the Division opted to delay the launch related to data security concerns. The Division expected to have the issue resolved and launch the portal by the end of calendar year 2017.

The Governor recommended total project costs of \$20.6 million, including \$20.3 million from Certificates of Participation and \$0.2 million from federal funds, and programmed \$0.6 million in FY 2018. The Assembly concurred. The Department reported the portal is still delayed due to data security concerns. It anticipates launching the portal during FY 2019.

Lottery Building Roof. The Department requested total project costs of \$0.1 million from Rhode Island Capital Plan funds to repair the Lottery building's roof. The roof leaks, has been patched five times in the last year, and was last replaced in 2000 after a collapse. The requested amount is based on an estimate from the company that has been making the repairs, but has not yet been put out to bid. The request includes \$0.1 million in FY 2019; the project is anticipated to begin in July 2018 and be completed within one month.

The Governor's capital budget does not include this project; however, the Department of Revenue's operating budget funds this project through lottery funds. **The Assembly concurred.**

STAARS Cashiering and Reporting. The Department requested \$2.0 million from Rhode Island Capital Plan funds for FY 2019 to expand the functionality of the Division of Taxation's Integrated Tax System to include cashiering and reporting capabilities. It should be noted that the Department also has a simultaneous request under consideration for Information Technology Investment funds for FY 2018. Historically, use of Rhode Island Capital Plan funds has been limited to physical assets.

The Governor's FY 2018 recommended budget included \$1.0 million from general revenues for ongoing support, authority to borrow an additional \$2.0 million for enhancements to the new system including cashiering, statistical reporting, and auditing enhancements, and the Budget Office indicated \$1.7 million would be allocated from the Information Technology Investment Fund for items not of a recurring nature.

The 2017 Assembly provided the \$1.0 million from general revenues for ongoing support, but no debt issuance was authorized for phase II of this project.

The Governor did not include this initiative in the capital plan; the Department reported this project will be funded through the Information Technology Investment Fund. **The Assembly concurred.**

Taxation Redesign Floorplan. The Department requested \$0.8 million for FY 2019 from Rhode Island Capital Plan funds to redesign the layout for its office space, moving its cubicles and staffing in a manner that supports the functional changes that have become necessary due to the Integrated Tax System implementation. This reorganization is intended to stimulate that collaboration, enhance employee skillsets, and promote revenue enhancement, while maintaining the necessary privacy protocols.

The Governor did not recommend this initiative. The Assembly concurred.

Projects	Status	5 Yea	5 Year Total		ject Total
State Archives	Revised	\$	-	\$	150,000
Total		\$	-	\$	150,000
Sources of Funds					
Rhode Island Capital Funds		\$	-	\$	150,000
Total		\$	-	\$	150,000

Summary. The Secretary of State requested total project costs of \$49.4 million from Rhode Island Capital Plan funds from FY 2019 to FY 2023 in order to construct a permanent State Archives facility. The construction is intended to safeguard Rhode Island's historical documents, images and records. The FY 2017 final budget included \$150,000 from Rhode Island Capital Plan funds for a study that will build upon the preliminary study funded by the Rhode Island Foundation, which will provide the necessary information for the building's location and final size recommendation. The request is \$18.0 million less than last year's request to reflect a significantly smaller building, mostly limited to state archives. The previous request envisioned participation of the City of Providence and other entities. However, it should be noted that until the site selection study is complete, these costs are subject to significant revisions. *The Governor recommended \$107,546 of unspent Rhode Island Capital Plan funds for FY 2018 from FY 2017 to finalize the feasibility study but did not recommend additional funding to begin construction on the facility. The study had not been finalized at the time of the Governor's budget submission.*

The Governor subsequently requested an amendment to reduce capital expenditures by \$3,935 to reflect the final cost of the study. The Assembly provided funding consistent with the original recommendation as it is unclear if the project has been fully closed out.

Projects	Status	5 1	Year Total	Project Total		
Building Renovations	Revised	\$	450,000	\$	926,478	
Total		\$	450,000	\$	926,478	
Sources of Funds						
Other		\$	-	\$	233,258	
Restricted Receipts			450,000		693,220	
Total		\$	450,000	\$	926,478	

Public Utilities Commission

Summary. The Public Utilities Commission's FY 2019 through FY 2023 capital request includes \$450,000 for repairs and renovations at the Commission's headquarters at 89 Jefferson Boulevard in Warwick. The request also includes \$266,400 for a new solar panel project for FY 2018, partially funded from restricted receipts. *The Governor recommended \$0.9 million, including \$450,000 in the five-year period.* **The Assembly concurred.**

Solar Panel Canopy. The Commission requested \$266,400 for a new project in FY 2018 to install a solar array on the carport rooftop at its headquarters with \$156,400 funded through restricted receipts available from assessments of regulated utilities, \$55,000 from the Renewable Energy Fund, and \$55,000 from the Regional Greenhouse Gas Initiative funds. The Commission delayed its previously approved asset protection plan by one year in order to free up resources for this solar array project in FY 2018. *The Governor recommended funding as requested but programmed it as part of the Commission's on-going building renovations project.* **The Assembly concurred.**

Building Renovations. The Commission requested \$450,000 in the five-year period for repairs and renovations at its headquarters funded through restricted receipts available from assessments of regulated utilities. This request is substantially the same as the approved plan but excludes funds for FY 2018 as the Commission has prioritized a new solar canopy project for FY 2018. *The Governor recommended funding as requested for the five-year period. Her recommendation adds* \$266,400 for FY 2018 for the solar panel canopy. **The Assembly concurred.**

Projects	Status		Year Total	Project Total		
Rhode Island Training School Repairs	Revised	\$	4,200,000	\$	5,796,783	
Rhode Island Training School Generator	Revised		-		680,802	
Total		\$	4,200,000	\$	6,477,585	
Sources of Funds						
Rhode Island Capital Funds		\$	4,200,000	\$	6,477,585	
Total		\$	4,200,000	\$	6,477,585	

Department of Children, Youth and Families

Summary. The Department of Children, Youth and Families requested capital projects totaling \$4.8 million, including \$4.4 million from Rhode Island Capital Plan funds and \$0.4 million from federal funds. This includes \$1.8 million in the five-year period and two new projects. *The Governor recommended a total of \$6.5 million for two projects, including \$4.2 million in the five-year period for projects at the training school.* **The Assembly concurred.**

Rhode Island Training School Repairs. The Department requested \$2.9 million from Rhode Island Capital Plan funds for various repairs and improvements at the Youth Development Center and the Youth Assessment Center buildings in the Rhode Island Training School. This is an increase of \$1.3 million over the approved plan, including \$66,000 more for the current fiscal year, because of new components to the security upgrades and internal building repairs. The project includes continued repairs to the roofs at both buildings, installing a new security system, replacing security cameras, replacing sprinkler heads, replacing radio systems, replacing water-damaged flooring, and repairing deteriorating bathrooms.

The Governor recommended \$4.2 million in the five-year plan and \$550,000 for FY 2018. Her recommendation includes \$1.9 million for FY 2019 and \$1.7 million for FY 2020 and \$0.2 million annually for FY 2021 through FY 2023. She recommended that \$3.5 million of that be used for a new female dormitory outside of the training school and the remainder for other repairs at the training school. The Assembly concurred.

Rhode Island Training School Generator. The Department requested \$680,802 from Rhode Island Capital Plan funds to purchase one generator for the Rhode Island Training School. This represents an increase of \$100,000 over the approved plan to account for an updated cost estimate and installation preparation work. This is also a reduction in the number of generators to be purchased; the Department revised its previous requests from three generators to one. *The Governor recommended funding as requested*. **The Assembly concurred.**

Information Technology Modernization. The Department requested \$859,500 for FY 2018 and FY 2019 for a new project to upgrade its automated child welfare information system, Rhode Island Children's Information System. The request includes \$334,500 in the current fiscal year and \$525,000 in FY 2019; \$559,000 comes from Rhode Island Capital Plan funds and \$300,000 from federal Title IV-E funds. The Department has indicated that the current system is outdated, unsupported by the vendor, and out of compliance with the new federal requirements for such systems. It is, however, unlikely that the Department would receive approval in time to spend the requested Rhode Island Capital Plan funds during the current fiscal year, and those funds are not typically used for this kind of project. *The Governor did not recommend funding for this project.* The Assembly concurred.

Information Technology Expansion for Frontline Workforce Mobilization. The Department requested \$380,000 for the current fiscal year for a new project to purchase hardware, desktops or laptops and tablets, to enable front-line staff to update the Rhode Island Children's Information System from the field. This request includes \$247,000 from Rhode Island Capital Plan funds and \$133,000 from Title IV-E federal funds. It is, however, unlikely that the Department would receive approval in time to spend the requested Rhode Island Capital Plan funds during the current fiscal year, and those funds are not typically used for this kind of project. *The Governor did not recommend funding for this project.* The Assembly concurred.

Department of Health

Summary. The Department of Health requested capital expenditures of \$117.0 million, including \$116.3 million during the five-year period for five new projects. Funding includes \$90.0 million of new general obligation bonds to be submitted to the voters on the November 2018 ballot for the construction of a new health laboratory facility that would also be shared with the University of Rhode Island.

The Governor recommended use of the Information Technology Investment Fund in the Department of Administration's budget to upgrade the vital records system. She subsequently requested an amendment to assess surcharges for certified records. The receipts would be used to cover the costs of the system. Once costs for the system are fully reimbursed, receipts would then be deposited as general revenues.

The Assembly concurred, with the exception of excess receipts, which would be maintained in the Information Technology Investment Fund.

Vital Records Infrastructure Upgrade. The Department requested \$3.2 million through the issuance of new Certificates of Participation to purchase modules for the vital records system, including death registration, marriage, and induced termination of pregnancy data collection. Assuming an interest rate of 5.0 percent and a 10-year term, the annual debt service would be \$0.4 million.

The request assumes use of \$2.0 million to purchase the modules and annual maintenance costs of \$0.3 million. It should be noted that currently there is no state or federal requirements to upgrade these death and marriage registration systems, but the current systems are obsolete and do not communicate with other data systems in the 39 municipalities or any other states. According to the Centers for Disease Control and Prevention, as of August 2016, all but six states have not implemented an electronic death registration system. The Department currently records deaths, fetal deaths and induced terminations of pregnancies, which are all classified as death vital records. It records approximately 9,000 deaths, 750 fetal deaths and 5,500 induced terminations of pregnancy per year. These records are manually entered into a paper-based system that is approximately 25 years old. The Department also receives approximately 6,500 vital records for marriage annually; all are currently manually entered into a paper-based system between two to six months after the fact.

The Department proposed to increase the cost to obtain a certified copy of a vital record from \$20 to \$25 and requested that the funds be deposited into a restricted receipt account to be used for the maintenance of the system. Vital record surcharges are currently deposited into the General Fund and generates \$1.2 million annually.

The Governor recommended use of the \$1.7 million from the Information Technology Investment Fund in the Department of Administration's budget. Supporting documents suggest that certain vital record fees would increase and would be directed into the Fund to help offset project costs; however, the fees are set by statute and no legislation was submitted to effectuate this.

She subsequently requested an amendment to assess surcharges for certified records of no more than \$5.00 for mail-in, no more than \$3.00 for duplicate, and no more than \$2.00 for walk-in at municipal halls. The receipts would be deposited into the Information Technology Investment Fund for the implementation of an Electronic Statewide Registration System. Once costs for the system are fully reimbursed, receipts would then be deposited as general revenues. The Assembly concurred, with the exception of excess receipts, which would be maintained in the Information Technology Investment Fund.

Cannon Auditorium Renovations. The Department requested \$215,500 from Rhode Island Capital Plan funds for FY 2019 and FY 2020 to renovate the auditorium at the Cannon Building. Funds would be used

to upgrade the audio-visual equipment and replace the seats. The auditorium is used for functions such as public hearings, press events, trainings, and web conferencing. The Department's last three capital budget requests included funding for this project; however, neither the Governor nor the Assembly concurred.

The Governor did not recommend funding this project; however, she recommended a total of \$11.7 million for the Cannon Building project in the Department of Administration. **The Assembly concurred.**

Customer Service Desk – **Vital Records.** The Department requested \$203,000 from Rhode Island Capital Plan funds for FY 2019 and FY 2020 to build a reception area to serve as the main entrance for all visitors and reconfigure current office space at the Cannon Building. Currently visitors are directed throughout the building to drop off various license applications. This project would eliminate this security concern and would also provide a one-stop-shop location for the Office of Vital Records.

The Governor did not recommend funding this project; however, she recommended a total of \$11.7 million for the Cannon Building project in the Department of Administration. **The Assembly concurred.**

Laboratory Medical Equipment Fund. The Department requested \$2.4 million from Rhode Island Capital Plan funds to create a new Laboratory Medical Equipment Fund, which would allow the Department to replace or upgrade medical equipment in the following laboratories: Biological, Forensic and Environmental Sciences. The Department indicated that some of its current equipment is no longer being supported by the manufacturers and noted that without these instruments, it would not be able to process DNA samples or upload data into the national database; conduct analysis of metals in drinking water and food, including arsenic, lead, mercury and copper and measure certain substances, such as alcohol or drug levels. It appears that some of the instruments are more than 15 years old and, per the Department, the term of useful life is 10-12 years. This has caused down-time, thereby increasing the backlog of untested evidence as well as maintenance costs. The Department indicated that in previous years it applied for federal grants for similar projects; however, federal funds have not been secured for the replacement of the oldest equipment. It should be noted that the Department's last three capital budget requests included funding for this project; however, neither the Governor nor the Assembly concurred. *The Governor did not recommend funding this project*. **The Assembly concurred**.

New Health Laboratory and Medical Examiner Facilities. The Department requested a total of \$111.0 million, including \$90.0 million from new general obligation bonds to be submitted to voters on the November 2018 ballot to construct a new 93,000 square foot facility to house the operations of the Health Laboratory and the University of Rhode Island's laboratory operations. The request also includes \$21.0 million from Rhode Island Capital Plan funds to renovate the current Board of Elections' building in Providence for operations of the state Medical Examiners. Annual debt service on the new general obligation bonds would be \$7.2 million, assuming a 5.0 percent interest rate and a 20-year term. The Department requested funding for a new health laboratory facility in its last three capital budgets; however, neither the Governor nor the Assembly concurred.

The current Chapin facility was built in 1976 and has 70,000 square feet. It currently houses the Office of State Medical Examiners and health laboratory programs, which perform chemical, physical and microbiologic analyses of environmental samples, clinical specimens and forensic evidence. The proposed project would provide additional space for autopsy procedure tables and better configuration for the laboratories to avoid cross contamination. The request appears to be based on a study that was conducted in 2013, which identified five possible sites: two sites each in the Pastore Center and in Providence, or renovating the Chapin Building.

The Governor did not recommend funding for the new health laboratory. She did include a total of \$15.7 million from Rhode Island Capital Plan funds in the Department of Administration's budget to renovate the Board of Elections' building for the Office of State Medical Examiners. **The Assembly concurred.**

Projects	Status	5	Year Total	Project Total		
Veterans' Cemetery						
In-Ground Watering Expansion	New	\$	-	\$	77,000	
Outdoor Committal Shelter	New		80,000		80,000	
Staging Area Construction	New		75,000		75,000	
Paving	New		75,000		75,000	
Land Survey and Mapping	Revised		12,000		87,000	
Crypt Installation and Cemetery Expansion	Revised		3,300,000		3,300,000	
Other Projects						
New Veterans' Home	Ongoing		-		121,000,000	
Blind Vending Facilities	Ongoing		825,000		2,344,959	
Total		\$	4,367,000	\$	127,038,959	
Sources of Funds						
Federal Funds		\$	3,000,000	\$	63,588,000	
General Obligation Bonds			-		60,412,000	
Restricted Receipts			542,000		694,000	
Rhode Island Capital Funds			825,000		2,344,959	
Total		\$	4,367,000	\$	127,038,959	

Department of Human Services

Summary. The Department requested \$4.2 million for the period FY 2019 through FY 2023 and \$24.0 million for FY 2018. The request includes eight capital projects: six at the Veterans' Cemetery, one for the Veterans' Home, and one through the Office of Rehabilitation Services. *The Governor recommended total project costs of \$127.0 million, \$4.4 million to be spent in the five-year period. She subsequently requested an amendment to add \$0.1 million from Rhode Island Capital Plan funds for FY 2018.* **The Assembly concurred.**

Rhode Island Veterans' Memorial Cemetery

In-Ground Watering Expansion. The Department requested \$77,000 from restricted receipts for FY 2018 to expand in-ground water piping and install hydrants at the Veterans' Memorial Cemetery. The addition of 1,860 feet of water piping and three hydrants will increase water capacity throughout the cemetery grounds. This will enable staff to attend to six burial fields in the center of the grounds that are not regularly watered and improve the appearance of the cemetery grounds. These field are currently watered with portable water tanks. *The Governor recommended funding as requested.* **The Assembly concurred.**

Outdoor Committal Shelter. The Department requested \$80,000 from restricted receipts for FY 2019 to rebuild one of three existing committal shelters at the Veterans' Memorial Cemetery. The current shelter consists of a cement pad with a corrugated roof, which has become rusted and detached from supports. The Department reported that the structure's condition is a potential safety hazard and requested funding for a new covered structure. *The Governor recommended funding as requested*. **The Assembly concurred.**

Staging Area Construction. The Department requested \$75,000 from restricted receipts for FY 2019 for the construction of a staging area for funeral processions at the Veterans' Memorial Cemetery. Currently,

families may use the Cemetery's Administration Office parking lot, which accommodates 12 vehicles. All other vehicles typically park along the entrance to the cemetery and along Route 2, which the Department reported impacts traffic and is a safety concern. The project includes the leveling and paving of land across from the Office where funeral directors can meet with and organize families prior to being escorted to committal sites. Traffic and parking issues are one of the main complaints the Department receives from funeral directors and others who frequent the cemetery. The staging area will accommodate approximately 100 cars. *The Governor recommended funding as requested*. **The Assembly concurred**.

Paving. The Department requested \$75,000 from restricted receipts for FY 2020 to pave approximately three-quarters of a mile of the nearly five miles of roadway within the Veterans' Memorial Cemetery. It reported that multiple sections of the roadway present safety concerns and the requested funding will address the most egregious section of roadway, which is closed from public use. Potholes are patched as they occur. *The Governor recommended funding as requested.* **The Assembly concurred.**

Land Survey and Mapping. The Department requested \$87,000 from restricted receipts to conduct a survey of the Veterans' Memorial Cemetery's existing parcels to determine expansion potential within its existing acreage. The Cemetery has several acres of land that have been identified for burial plots. The survey would formally site the future burial plots and identify the capacity for burials. The request includes \$75,000 to conduct the land survey in FY 2018 and \$3,000 annually from FY 2019 through FY 2022 to update cemetery maps. This project has been approved in previous years, but was inadvertently excluded from the capital request in FY 2018. The Department subsequently reported that it is no longer pursuing the mapping component. *The Governor recommended funding as requested.* The Assembly concurred.

Crypt Installation and Cemetery Expansion. The Department requested total project costs of \$3.3 million, including \$3.0 million from federal funds and \$0.3 million from restricted receipts for FY 2020 to expand the availability of crypts at the Veterans' Cemetery and install a new columbarium wall. The Department's FY 2018 operating budget includes \$0.3 million from federal funds and \$0.6 million from restricted receipts for engineering services for this project; the request is \$2.4 million more than the approved plan to reflect the inclusion of construction costs, and programs all funds in FY 2020. Federal funding will provide 4,170 pre-placed double depth crypts and a fourth columbarium wall with approximately 2,160 niches; funding from restricted receipts will be used for architectural and engineering services. *The Governor recommended funding as requested*. **The Assembly concurred**.

Other Projects

New Veterans' Home. The Department requested expenditures totaling \$121.0 million for the new Veterans' Home, which opened October 2017. Consistent with the approved plan, the request includes \$60.6 million from federal funds and \$60.4 million from general obligation bonds for the construction of six single-story residential buildings located around a two-story common area. The common area will also serve as administrative and operations space and provide amenities for residents. *The Governor recommended funding as requested. She subsequently requested an amendment to carry forward* \$0.5 million of unspent federal funds from FY 2017 to FY 2018. **The Assembly concurred.**

Blind Vending Facilities. The Department requested \$243,000 for FY 2018 and \$165,000 annually from FY 2019 through FY 2022 from Rhode Island Capital Plan funds, for the ongoing construction and renovation of statewide blind vending facilities. Funding is consistent with the approved capital plan and reflects \$78,000 of unspent funds carried forward from FY 2017. Funding for FY 2023 was inadvertently excluded from the request. *The Governor recommended \$330,000 more than requested to reflect funding for FY 2023 and post-FY 2023. She subsequently requested an amendment to restore \$73,000 of unspent carry forward funds for FY 2018, reflecting project spending that occurred prior to the budget recommendation.* The Assembly concurred.

Projects	Status	5	Year Total	Project Total			
Medical Center Rehabilitation	Revised	\$	1,550,000	\$	6,102,025		
Community Facilities Fire Code Upgrades	Ongoing		600,000		2,716,258		
DD Residence Fire Code	Ongoing		200,000		4,968,875		
DD Group Homes - Asset Protection	Ongoing		2,500,000		9,437,338		
DD Regional Centers - Asset Protection	Ongoing		1,500,000		4,133,963		
DD Residential Support	Ongoing		2,500,000		7,772,157		
Administrative Buildings	Ongoing		1,250,000		13,124,409		
Mental Health Residences	Ongoing		2,400,000		9,100,000		
Mental Health Community Fac Asset Protection	Ongoing		1,000,000		3,471,522		
Substance Abuse - Asset Protection	Ongoing		1,200,000		1,974,029		
Hospital Equipment	Ongoing		1,500,000		2,279,229		
Zambarano Campus - Asset Protection	Ongoing		1,400,000		2,767,227		
Total		\$	17,600,000	\$	67,847,032		
Source of Funds							
Federal Funds		\$	100,000	\$	3,176,026		
Rhode Island Capital Funds			17,500,000		64,671,006		
Total		\$	17,600,000	\$	67,847,032		

Dept. of Behavioral Healthcare, Developmental Disabilities and Hospitals

Summary. The Department of Behavioral Healthcare, Developmental Disabilities and Hospitals requested \$126.5 million for 16 capital projects, which is \$41.3 million more than the approved capital plan. Of this amount, \$61.2 million would be spent in the FY 2019 through FY 2023 period. *The Governor recommended* \$17.8 million in the five-year period for 12 projects. Her budget now shows funding of \$23.8 million from Rhode Island Capital Plan funds for the hospital reorganization plan in the Department of Administration's capital budget.

She subsequently requested a new article to add \$22.0 million for renovations to Eleanor Slater Hospital, which is a \$49.9 million project to renovate three units for psychiatric patients which is now reflected in the Department of Administration's budget. She also included an amendment to reduce spending by \$0.9 million to reflect updated project costs.

The Assembly lowered FY 2018 spending by \$1.1 million based on third quarter report projections and FY 2019 by \$0.2 million to reflect historical spending. The Assembly concurred with the remainder of recommendation and included Article 16 to authorize debt for the renovations.

Medical Center Rehabilitation. The Department requested \$3.0 million from Rhode Island Capital Plan funds for the ongoing maintenance of the Pastore Center's Regan and Mathias buildings in the FY 2019 through FY 2023 period. The request is \$600,000 annually and is \$1.8 million more than the approved capital plan. The Department also included \$500,000 for FY 2018; this is \$250,000 more than enacted.

The Governor included \$300,000 for FY 2019 and FY 2020, \$350,000 for FY 2021 and \$400,000 for FY 2022 and FY 2023. Her recommendation is \$1.3 million less than requested. As noted, she requested an amendment for renovations to the Regan building as part of the reorganization plan in the Department of

Administration's budget and to come into compliance with Joint Commission on Accreditation of Healthcare Organization requirements.

The Assembly reduced FY 2018 by \$0.2 million to reflect current year spending and concurred with the remainder of the recommendation. As noted, the Assembly passed Article 16 to spend \$22.0 million as part of a \$49.9 million renovation project at Eleanor Slater Hospital.

Community Facilities Fire Code Upgrades. The Department requested \$0.4 million for FY 2018 and FY 2019 and \$0.2 million for FY 2020 for fire code projects at the remaining 11 state group homes that require fire alarms and/or sprinkler systems. Total project funding of \$3.1 million from Rhode Island Capital Plan funds is consistent with the approved plan. *The Governor recommended funding as requested. She requested an amendment to reduce funding by* \$0.3 *million to reflect an updated project schedule.* **The Assembly reduced FY 2018 by** \$366,061 and FY 2019 by \$200,000 based on the Department's third quarter report to provide \$50,000 for FY 2018, and \$200,000 annually for FY 2019 and FY 2020.

Developmental Disabilities Residence Fire Code. The Department requested \$0.2 million for FY 2018 and FY 2019 from Rhode Island Capital Plan funds and matching Medicaid funds to complete the \$5.1 million project to install and upgrade the fire alarm and sprinkler system in the private developmental disabilities residences. The request is consistent with the approved plan. The Department has completed sprinkler and fire alarm upgrades to 199 of 210 facilities. Of those not completed, nine have fire alarms and need sprinklers, one needs both, and another is in the process of both being completed. *The Governor recommended \$0.6 million for FY 2018 for current year spending and \$0.2 million for FY 2019. She requested an amendment to reduce expenses by \$0.1 million based on updated project spending.* The Assembly reduced FY 2018 by \$0.2 million to reflect the Department's third quarter report and concurred with the reminder of the recommendation.

Developmental Disabilities Group Homes - Asset Protection. The Department requested \$13.0 million from Rhode Island Capital Plan funds for asset protection projects at the state's 270 group homes for the developmentally disabled, including \$5.7 million to be spent in the FY 2019 through FY 2023 period. Of the total, 149 are state-owned, including 34 state operated and 115 privately operated, and 121 are privately owned and operated.

The Department's request is \$2.8 million more than the approved capital plan, of which \$1.2 million is for FY 2023. The approved plan includes \$1.0 million for FY 2017 and FY 2018 and \$750,000 annually for FY 2019 through FY 2022. The request includes \$1.1 million for FY 2019 through FY 2021, \$1.2 million for FY 2022 and FY 2023 to address the potential needs of group homes that have not been planned or anticipated for opening. The Department has not provided the list of projects to be completed for FY 2018 or the out-years.

It should be noted that the FY 2018 enacted budget includes savings from transitioning individuals from a 24-hour group home placement to a lesser setting and accelerating the implementation of new rules by the Centers for Medicare and Medicaid Services for the new home and community based services. This may reduce the number of group homes needed to support developmentally disabled individuals and have an impact on the number of asset protection projects funded in the five-year plan.

The Department spent \$0.8 million in each FY 2015 and FY 2016, and \$1.1 million in FY 2017 on asset protection projects.

The Governor included \$0.5 million annually for FY 2019 through FY 2023 and \$0.8 million for FY 2018. Her recommendation is \$3.6 million less than requested. The Governor requested an amendment to reduce funding by \$50,000 to reflect year to date expenses. The Assembly did not concur with the amendment and provided funding as recommended.

Developmental Disabilities Regional Centers - Asset Protection. The Department requested total funding of \$6.3 million from Rhode Island Capital Plan funds for the FY 2019 through FY 2023 period for repairs and renovations to the 11 state owned regional workshop centers; \$1.1 million is included for FY 2018. The request includes \$1.2 million for FY 2019 and FY 2020 and \$1.3 million for FY 2021 through FY 2023; this is \$5.9 million more than the approved plan. However, it should be noted that the state is under a federal consent decree to transition individuals from regional centers and sheltered workshops to employment and other integrated community settings. The Department reported that the facilities still need to be maintained but has not provided a specific list of projects under consideration.

The Governor recommended \$0.3 million annually for FY 2019 through FY 2023; she included \$540,275 for FY 2018 for updated project costs. Her recommendation is \$0.9 million less than requested for FY 2019 and FY 2020 and \$1.0 million less for FY 2021 through FY 2023. The Governor requested an amendment to reduce expenses by \$0.3 million to reflect an updated project schedule. The Assembly reduced funding by \$0.4 million based on the Department's third quarter projections.

Developmental Disabilities Residential Support. The Department requested \$0.5 million annually from Rhode Island Capital Plan funds for the period FY 2019 through FY 2023. The Department also included \$0.5 million for FY 2018, consistent with the approved capital plan. This project funds the thresholds program for residential development with additional funding provided by Rhode Island Housing to support new construction of and/or acquisition and rehabilitation of existing housing units. The Department is in the process of transitioning individuals to lesser restrictive settings resulting in vacancies within the 24-hour residential system so it is unclear why new homes would need to be purchased. New capacity would result in additional operating costs.

It also supports the access to independence program, which allows adults with developmental disabilities to remain in their homes and provides furniture for the residences. *The Governor recommended funding as requested.* **The Assembly concurred.**

Administrative Buildings. The Department requested \$2.4 million from Rhode Island Capital Plan funds for renovations at Barry and Simpson halls, including roof replacement, re-pointing, new windows and floors in its five-year capital plan. This includes \$2.5 million in FY 2018 for the HVAC project. The request is \$4.1 million more than the approved capital plan and includes \$1.0 million for FY 2019, \$0.3 million for FY 2020 and \$300,000 for FY 2023. *The Governor recommended \$250,000 annually for FY 2019 through FY 2023; she included \$2.4 million for FY 2018 reflecting final costs for the HVAC project.* **The Assembly concurred.**

Mental Health Residences. The Department requested \$4.0 million from Rhode Island Capital Plan funds for the FY 2019 through FY 2023 period to provide housing to behavioral health clients through the thresholds program in cooperation with Rhode Island Housing, which uses Rhode Island Capital Plan funds to leverage additional resources to support the new construction of and/or acquisition and rehabilitation of existing housing units. The request is consistent with the approved plan and adds \$0.8 million for FY 2023. The Department excluded \$8.0 million in prior spending from bond fund proceeds. *The Governor recommended \$0.8 million annually for FY 2018 and FY 2021 through FY 2023; she did not include any funding for either FY 2019 or FY 2020.* **The Assembly concurred.**

Mental Health Community Facilities - Asset Protection. The Department requested \$7.2 million from Rhode Island Capital Plan funds, including \$4.3 million in the five-year capital plan, for repairs to mental health community facilities, which is \$3.8 million more than the approved capital plan. The approved capital plan includes \$0.2 million annually, which is consistent with prior year's spending on asset protection projects. Similar to the substance abuse asset protection project, the Department has not provided a list of projects or explanation for the increase.

The request includes \$0.8 million for FY 2019 through FY 2021 and \$1.0 million for FY 2022 and adds \$1.0 million for FY 2023. It also includes \$0.8 million for FY 2018. Funding provides a source of asset protection and emergency repairs to the 22 state-owned community facilities and seven state-owned centers housing indigent mental health clients; \$5.3 million has already been spent for this purpose. *The Governor recommended \$0.2 million annually consistent with the approved capital plan. The Governor requested an amendment to reduce expenses by \$0.1 million to reflect updated project costs.* The Assembly did not concur with the amendment and provided funding as recommended.

Substance Abuse - Asset Protection. The Department requested \$2.0 million from Rhode Island Capital Plan funds for substance abuse asset protection projects in the FY 2019 through FY 2023 timeframe. The Department's request adds \$1.3 million to the plan and includes \$0.4 million annually; it also provides \$0.4 million for FY 2018. This is to address anticipated increases in costs, but the Department did not include information regarding these costs, which also do not reflect historical spending.

It should be noted that the Department spent an average of \$82,416 between FY 2011 through FY 2016 and spent \$148,692 in FY 2017 on asset protection and emergency repairs to 15 community facilities. *The Governor provided \$200,000 for FY 2019 and \$250,000 annually for FY 2020 through FY 2023. She also included \$159,037 for FY 2018.* **The Assembly concurred.**

Hospital Equipment. The Department requested \$3.3 million from Rhode Island Capital Plan funds for the FY 2019 through FY 2023 period for hospital equipment at both campuses of the Eleanor Slater hospital system and ongoing replacement of medical equipment at the state hospital. The approved capital plan includes \$0.3 million annually. The request includes \$0.6 million annually for FY 2019 through FY 2021 and \$0.8 million annually for FY 2022 and FY 2023. This is \$2.4 million more than approved and includes \$0.6 million for FY 2018 and \$0.8 million for FY 2023. The Department has not provided a list of potential purchases related to the increase. It appears that this is part of the reorganization plan that is also not finalized. The Department spent \$0.2 million in FY 2015 and \$0.3 million in FY 2016. *The Governor recommended \$0.3 million annually in the five-year plan and FY 2018 to reflect anticipated expenses.* **The Assembly concurred.**

Zambarano Campus - Asset Protection. The Department requested total expenditures of \$6.3 million from Rhode Island Capital Plan funds, including \$3.8 million for the FY 2019 through FY 2023 period, for asset protection projects related to repairs at the Zambarano campus of the Eleanor Slater Hospital. The request is \$3.1 million more than the approved plan, including \$0.8 million more in FY 2023. The Department included \$0.8 million in FY 2018, \$0.5 million more than the approved plan; however, does not include a list of updated projects or costs that explain the funding increase. The Department requested \$750,000 annually in the five-year plan; it spent \$99,360 in FY 2017, \$45,784 in FY 2016 and \$68,210 in FY 2015.

It should be noted that the Department of Administration's FY 2019 through FY 2023 capital budget includes funding for projects at the Zambarano campus.

The Governor included \$250,000 for FY 2019 and FY 2020 and \$300,000 for FY 2021 through FY 2023; her recommendation is \$2.4 million less than requested. She also included \$380,640 for FY 2018. In the Department of Administration's capital budget, she included \$13.7 million for FY 2018 through FY 2022 for Zambarano hospital projects. The Assembly concurred.

Hospital Reorganization. The Department requested \$25.0 million from Rhode Island Capital Plan funds for its hospital reorganization project, which is \$19.3 million more than the approved capital plan. The request includes: \$3.3 million for FY 2019, \$6.0 million for FY 2020, \$4.0 million for FY 2021, \$3.5 million for FY 2022 and \$3.2 million for FY 2023. The Department also requested \$3.3 million for FY 2018.

The Department submitted an option that included consolidating 65 civil psychiatric patients to the Regan medical building, relocating 20 ventilation patients from one section of the Regan building to another, and consolidating 60 forensic patients from the Pinel and Meyer buildings to the Mathias building. It should be noted that the FY 2018 enacted budget includes operating savings of \$11.2 million, including \$5.2 million from general revenues, based on a reorganization plan that included moving patients to the Department of Children, Youth and Families' Roosevelt Benton Youth Development Center. It appears the plans are still not formalized.

The Governor transferred the project to the Department of Administration's budget. She provided \$23.8 million in the five-year plan, including \$7.9 million for FY 2018, \$11.8 million for FY 2019 and \$4.1 million for FY 2020. She requested an amendment for a new article to authorize \$22.0 million for renovations to the Regan building as part of the reorganization plan in the Department of Administration's budget and to come into compliance with Joint Commission on Accreditation of Healthcare Organization requirements.

The renovation includes upgrading one medical unit, new information technology and data systems, new elevators, roof replacement, new flooring, masonry work and new furniture and equipment. The Assembly concurred and passed Article 16 to authorize the debt.

Hospital Electronic Medical Records System. The Department requested \$3.6 million from the Information Technology Investment Fund to purchase a new electronic medical records system for the staterun Eleanor Slater Hospital. This request includes \$0.5 million for FY 2018, \$2.5 million for FY 2019, and \$150,000 for FY 2020 through FY 2023. The Department has not provided any detailed information supporting this project. *The Governor did not include this project in her capital plan.* As noted, the Assembly passed Article 16 which included funding for information technology projects, which may provide for a new electronic medical records system.

Hospital System Upgrade. The Department requested \$100,000 from the Information Technology Investment Fund for FY 2018 for a new project to purchase an incident and risk management system and nutrition and dietary information system at the state hospital. *The Governor did not include this project in her capital plan.* As noted, the Assembly passed Article 16 which will provide funding for information technology projects, which may include these systems.

Information Technology Asset Protection. The Department requested \$500,000 from Information Technology Investment funds to replace approximately 500 computers, network switches and other unspecified upgrades for the Department. The request includes: \$375,000 for FY 2018 and \$125,000 for FY 2019. *The Governor did not include funding.* As noted, the Assembly passed Article 16 which will provide for information technology projects, which may include these items.

Projects	Status	!	5 Year Total	Project Total		
School Construction Bond	New	\$	200,000,000	\$	250,000,000	
School for the Deaf Asset Protection	New		250,000		250,000	
Met School Asset Protection	Revised		1,250,000		2,049,089	
Davies Asset Protection	Revised		750,000		2,696,829	
Davies School HVAC	Ongoing		2,656,000		5,055,068	
Met School HVAC	Ongoing		-		6,236,369	
Davies Advanced Manufacturing	Ongoing		3,250,000		3,650,000	
Comprehensive Education Information System	Ongoing		-		7,615,285	
Technology Infrastructure	Ongoing		-		19,800,000	
Total		\$	208,156,000	\$	297,352,640	
Sources of Funds						
Certificates of Participation		\$	-	\$	22,815,285	
Federal Funds			-		4,600,000	
General Obligation Bonds			200,000,000		250,000,000	
Rhode Island Capital Funds			8,156,000		19,937,355	
Total		\$	208,156,000	\$	297,352,640	

Department of Elementary and Secondary Education

Summary. The Council on Elementary and Secondary Education requested capital project expenditures totaling \$47.2 million, which is \$0.3 million more than the approved capital plan reflecting the addition of one new project. Of the total, \$4.3 million would be spent in the FY 2019 through FY 2023 period covered by the current request and \$11.2 million would be spent in FY 2018. *The Governor recommended total project costs of \$297.5 million, with \$204.2 million to be spent in the five-year period and \$11.6 million to be spent in FY 2018.* The Assembly reduced Rhode Island Capital Plan funding by \$0.1 million for one project at Davies Career and Technical School and shifted funding among years for two other projects at the School; it concurred with the remainder of the recommendation.

School Construction Bond. Following the release of the Department's 2017 State of Rhode Island Schoolhouses report, Governor Raimondo established the Rhode Island School Building Task Force through Executive Order 17-09. The report was the culmination of a year-long assessment commissioned by the School Building Authority and completed by Jacobs Engineering Group. The report identified more than \$2.2 billion in deficiencies across the state's 306 public schools. The task force, led by the General Treasurer and the Commissioner of Elementary and Secondary Education, met several times during the fall of 2017 and submitted several recommendations. Among its recommendations were enhanced incentives for new projects and oversight measures to ensure efficient spending. It also recommended referenda to be put on the November 2018 and 2022 ballots for authorization to issue \$250.0 million of general obligation bonds each, a total of \$500.0 million. The bonds would be used for public school construction and repairs over a five year-period, with no more than \$100.0 million issued in any one year.

The Governor's budget includes \$250.0 million of new general obligation bonds to be submitted to the voters on the November 2018 ballot for public school construction and repairs over the next five years, with an authorization limit of \$100.0 million in any one year. However, the capital budget assumes issuance of \$50.0 million each year from FY 2020 through post-FY 2023. Annual debt service would be \$20.7

million assuming a 5.0 percent interest rate and a 20-year term; total debt service would be \$401.4 million. **The Assembly concurred.**

School for the Deaf Asset Protection. The Council requested total project costs of \$0.3 million from Rhode Island Capital Plan funds for new asset protection projects at the Rhode Island School for the Deaf. The request includes \$100,000 for FY 2019 and \$50,000 annually from FY 2020 through FY 2023. Construction of the School's new facility was completed in 2010. However, the Department reported that there have been security and functional issues since the facility opened. Funding would be used to repair the keyless locking system, improve the television alert system used to notify of emergencies, improve the camera security system, and update the teaching kitchen to meet the functional needs of students. *The Governor recommended \$50,000 annually for FY 2019 through FY 2023*. The Assembly concurred.

Met School Asset Protection. The Council requested total project costs of \$2.0 million from Rhode Island Capital Plan funds, which is \$0.3 million more than approved to reflect an additional year of funding. The request includes \$250,000 annually for FY 2018 through FY 2022, consistent with the approved plan, and an additional \$250,000 for FY 2023 for asset protection projects at the Met School's Peace Street and Public Street campuses in Providence and the East Bay campus in Newport. Projects include building, safety, and parking lot repairs and the replacement of broken furniture at the Providence campuses and Gallagher building of the Newport campus. *The Governor recommended funding as requested.* **The Assembly concurred.**

Davies Asset Protection. The Council requested total project costs of \$2.5 million from Rhode Island Capital Plan funds, including \$150,000 annually from FY 2018 through FY 2022, and an additional \$150,000 for FY 2023 for asset protection projects at Davies Career and Technical School. The request is essentially consistent with the approved plan but adds funding for FY 2023. It appears that \$0.3 million of funding appropriated for prior year expenditures was excluded from the request. Davies confirmed that the excluded funds should have been carried forward to FY 2018. Specific asset protection projects for FY 2018 will be determined upon completion of the facilities master plan. *The Governor recommended funding consistent with the request and included \$0.3 million for FY 2018, reflecting available unspent FY 2017 funds that were inadvertently excluded from the request. She subsequently requested an amendment to reduce FY 2018 funding by \$0.1 million.* The Assembly concurred.

Davies School HVAC. The Council requested total project costs of \$5.1 million from Rhode Island Capital Plan funds programmed through FY 2019 to complete repairs to the heating, ventilation and air-conditioning system at Davies Career and Technical School. Total funding is consistent with the approved plan and includes \$1.0 million for FY 2018 and \$2.0 million for FY 2019. The Department will first replace units within the third floor freshman wing, which was identified as needing immediate attention, and then address remaining HVAC and plumbing issues throughout the rest of the school. *The Governor recommended funding as requested. She subsequently requested an amendment to reduce funding by \$0.3 million.* The Assembly did not concur with the reduction, but shifted \$0.7 million from FY 2018 and \$1.8 million from FY 2019 to FY 2020 and FY 2021, respectively, as portions of the project have been delayed.

Met School HVAC. The Council requested \$2.6 million from Rhode Island Capital Plan funds for FY 2018 to complete repairs to the heating, ventilation, and air-conditioning systems at the five buildings of the Metropolitan Career and Technical School's Peace Street and Public Street campuses. The Council spent \$3.6 million prior to FY 2018 for total costs of \$6.2 million. Total funding is consistent with the approved plan; however, the request carries forward \$0.4 million in unused funds from FY 2017 to FY 2018. The goal of the project is to replace outdated and inefficient equipment with more efficient and "green" energy equipment to prolong the life of the existing systems. Phase I is complete, with Phase II addressing the remaining three buildings anticipated to be completed in September 2017. *The Governor recommended funding as requested*. **The Assembly concurred**.

Davies Advanced Manufacturing. Consistent with the approved plan, the Council requested total project costs of \$3.7 million from Rhode Island Capital Plan funds for FY 2018 for renovations and improvements to the Advanced Manufacturing and Biomanufacturing programs at Davies Career and Technical School. In FY 2016, Davies received funding under the Department's Prepare RI grant program and developed a partnership with General Dynamics Electric Boat. Prepare RI funding was used to purchase new equipment to expand the manufacturing program. The physical Advanced Manufacturing shop will be relocated and require various upgrades to accommodate the equipment and an expected enrollment increase. Renovations will also expand the Biomanufacturing laboratory and new equipment will be purchased for both programs. *The Governor recommended funding as requested.* The Assembly concurred, but shifted \$3.3 million from FY 2018 to FY 2019 to reflect an updated project schedule.

Comprehensive Education Information System. The Council requested total project costs of \$7.6 million, including \$3.0 million from authorized Certificates of Participation and \$4.6 million from federal funds to finish implementing the comprehensive education information system to integrate state and local district information. The Department has spent \$7.3 million through FY 2017, and the remaining \$0.3 million from Certificates of Participation are programmed through FY 2018 for implementation. The Department reported that the project will be completed in FY 2018. *The Governor recommended \$15,285 more than requested, consistent with the approved plan.* **The Assembly concurred.**

Technology Infrastructure. The Council requested \$19.8 million from Certificates of Participation through FY 2018 to complete technology infrastructure upgrades in classrooms throughout the state to ensure that all local education agencies can access the comprehensive data systems by extending wireless access in classrooms. The project began in FY 2013 and is anticipated to be completed in FY 2018. All Certificates of Participation have been issued and should be fully spent by the end of FY 2018. *The Governor recommended funding as requested.* **The Assembly concurred.**

Projects	Status	5 Year Total	Project Total		
Systemwide					
Asset Protection	Ongoing	\$ 74,222,097	\$	201,543,411	
Office of Postsecondary Commissioner		4,000,000		10,957,000	
Community College		23,875,000		36,590,290	
College		53,300,000		144,431,178	
University		297,471,055		675,319,345	
Total		\$ 452,868,152	\$1	1,068,841,225	
Sources of Funds					
General Obligation Bonds - New		\$ 70,000,000	\$	70,000,000	
General Obligation Bonds		76,000,000		326,500,000	
Other Funds		22,540,930		85,264,165	
Rhode Island Capital Funds		136,797,097		333,654,633	
RIHEBC		130,943,781		205,030,005	
University and College Funds		16,586,343		48,392,421	
Total		\$ 452,868,152	\$ 1	1,068,841,225	

Public Higher Education

Summary. The Council on Postsecondary Education approved five-year capital requests that include projects totaling \$1,659.5 million, of which \$833.0 million would be spent between FY 2019 and FY 2023; \$212.2 million would be spent in FY 2018. *The Governor recommended \$1,068.8 million with \$446.3 million of projects to be spent in the FY 2019 through FY 2023 period and \$214.1 million to be spent in FY 2018. Average outlays for the five-year period total \$61.8 million.* **The Assembly provided total funding as recommended but reprogrammed funding for three projects based on revised project schedules.**

New Bond Initiatives. The current request includes \$300.0 million from new general obligation bonds for three projects, including one at the University and two at the College. The University's Narragansett Bay Campus Renewal project would be placed on the November 2018 ballot with a total cost of \$85.0 million. The new general obligation bonds for the phased renovations of academic buildings at the College are divided among several ballot years. The Academic Buildings Phase II project would be placed on the November 2022 ballots with a total cost of \$120.0 million. The Academic Buildings Phase III project would be placed on the November 2022 and November 2024 ballots with a total cost of \$120.0 million. The Academic Buildings Phase III project would be placed on the November 2022 and November 2024 ballots with a total cost of \$95.0 million. Annual debt service for all the newly requested general obligation bonds, assuming 20 years and a 5.0 percent interest rate, is \$24.8 million with a total cost of \$481.6 million.

The Governor's capital budget includes a recommendation that \$70.0 million be placed on the November 2018 ballot for voter approval. This includes \$45.0 million for the University of Rhode Island's Narragansett Bay Campus and \$25.0 million for Rhode Island College's Horace Mann Hall. Annual debt service on the entire \$70.0 million would be \$5.6 million assuming 20 years and 5.0 percent interest supported by general revenues. Consistent with last year, but in a departure from past practice, the Governor's recommendation does not assume any new referenda go before the voters in November 2020 or November 2022. The impact of future referenda is excluded from any bond or debt projections in the Governor's recommended budget. The Assembly concurred.

		Current Board Request								
Project		2018 Ballot	2	020 Ballot	2	022 Ballot	2	024 Ballot	2018	Ballot
Academic Buildings Phase II	RIC	\$ 45,000,000	\$	50,000,000	\$	25,000,000	\$	-	\$	-
Horace Mann Hall Renovation	RIC	-		-		-		-	25,0	00,000
Academic Buildings Phase III	RIC	-		-		65,000,000		30,000,000		-
Narragansett Bay Campus										
Renewal Phase I	URI	85,000,000		-		-		-	45,0	00,000
Total		\$ 130,000,000	\$	50,000,000	\$	90,000,000	\$	30,000,000	\$ 70,0	00,000

Other Debt. The Council's request also includes projects funded from revenue bonds. If a revenue stream is available, that revenue pays the debt service on the bonds. For example, housing fees would pay the debt service on a new dorm or renovation project. With projects for which there is no dedicated revenue stream, debt service is paid from either general revenues or tuition and fee revenues. The current request includes a total of \$205.0 million from revenue bonds, including \$130.9 million in the five-year period. Annual debt service on the \$130.9 million, assuming 20 years and a 5.0 percent interest rate, is \$10.5 million.

The Governor recommended a total of \$205.0 million from revenue bonds, including \$130.9 million in the five-year period. Annual debt service on the entire \$205.0 million is \$16.5 million. The Governor's recommendation includes a request for Assembly approval of debt issuance for three projects totaling \$19.8 million at the University. These include \$11.0 million from revenue bonds for repaving, hardscape and landscape, \$6.5 million for the first phase of utility infrastructure upgrades, and \$2.3 million for the second phase of fire safety and protection work for the auxiliary enterprise buildings. Annual debt service for the three projects would be \$1.6 million assuming 20 years and 5.0 percent interest supported by general revenues, tuition, and student fees. The Assembly authorized the debt as recommended.

Systemwide Projects

Asset Protection. The Council requested \$106.1 million from Rhode Island Capital Plan funds for asset protection projects for the five years of the current capital request. The request assumes use of \$16.4 million for FY 2018 and \$19.6 million for FY 2019. The five-year request is \$38.7 million more than the approved capital plan for projects at the University to reflect its estimation of need. The University indicated that its need for maintaining current assets will average between \$13.6 million for FY 2018 increasing to \$8.7 million in FY 2022. The five-year request for the College is \$8.1 million more than the approved capital plan. The College indicated that its need for maintaining current assets for the College is \$8.1 million more than the approved capital plan. The consistent with the approved capital plan. The Community College indicated that its needs for maintaining its current assets will average between \$2.4 million and \$2.8 million for the five years of the capital plan.

Ten years ago, the Assembly began increasing current and future allocations from Rhode Island Capital Plan funds. The last incremental increase to annual funding was effective with the FY 2012 budget.

The Governor recommended funding consistent with the approved plan for the College and Community College. For the University, the Governor reduced asset protection funding in FY 2019 and FY 2020 by a total of \$800,000 which is the amount of the Rhode Island Capital Plan Fund recommendation for the biological resources lab project; the Governor recommended funding consistent with the approved plan for the remaining years. **The Assembly concurred.**

Projects	Status	5	Year Total	Project Total		
Office of Postsecondary Commissioner						
Higher Education Center Model Expansion	New	\$	4,000,000	\$	4,000,000	
Westerly Buildout	Ongoing		-		6,957,000	
Total		\$	4,000,000	\$	10,957,000	

Office of Postsecondary Commissioner

Higher Education Center Model Expansion. The Westerly Higher Education and Job Skills Center opened during FY 2017. The center is administered by the Office of Postsecondary Commissioner in collaboration with the University, College, Community College, and Department of Labor and Training. It is financially self-supporting; operating costs are supported by program fees and revenues from leasing the space.

The Governor recommended \$4.0 million from Rhode Island Capital Plan funds to replicate the publicprivate education model being used at the Westerly center in northern Rhode Island. Rhode Island Capital Plan funds would be used over FY 2019 and FY 2020 to construct one or more education centers. The Assembly concurred and added proviso language that state funding shall comprise no more than 50.0 percent of the total cost of the project.

Westerly Buildout. The Council's request omits the \$7.0 million Westerly Higher Education and Job Skills Center project. The approved plan includes \$7.0 million programmed for FY 2017 and FY 2018 to provide furnishings and equipment for the center that opened in FY 2017. Funding includes \$2.0 million from Rhode Island Capital Plan funds, \$3.0 million from private sources, and \$2.0 million from general revenues. *The Governor recommended funding consistent with the approved plan.* The Assembly concurred.

560 Jefferson Boulevard. The Council requested \$150,000 from Rhode Island Capital Plan funds for a new project to renovate the Office of Postsecondary Commissioner's office building located at 560 Jefferson Boulevard in Warwick. Planned use of funds includes repairs to the building's roof and sidewalk replacements to ensure the facility meets accessibility requirements. Funding is programmed for FY 2018. A similar project was requested as part of the FY 2018 request but neither the Governor nor the Assembly approved it. *The Governor did not recommend funding for this project.* **The Assembly concurred.**

Projects	Status	5	Year Total	Project Total		
Community College of Rhode Island						
Knight Campus Lab Renovations	Revised	\$	375,000	\$	750,000	
Accessibility Improvements	Revised		1,700,000		2,514,829	
Flanagan Campus Renewal	Revised		10,250,000		10,250,000	
Flanagan Campus Lecture Halls	Revised		-		710,745	
Knight Campus Renewal	Revised		11,550,000		22,364,716	
Total		\$	23,875,000	\$	36,590,290	

Knight Campus Lab Renovations. The Community College requested \$3.3 million to renovate the physics and engineering labs at the Knight Campus. The project will bring the labs up to current code standards and reconfigure the space. The Community College spent \$0.1 million from College funds in FY 2017 on architectural and engineering work. Funding includes \$2.9 million from Rhode Island Capital Plan

funds, which is \$2.1 million more than the approved plan. The FY 2018 approved plan includes \$0.8 million from Rhode Island Capital Plan funds programmed for FY 2018 and FY 2019 to begin the work. The Community College expects engineering to start in FY 2018 with onsite construction to start at the beginning of FY 2019, requesting a delayed completion of the project by one year into FY 2020. *The Governor recommended funding consistent with the approved plan and included \$0.8 million from Rhode Island Capital Plan funds for architectural and engineering work*. **The Assembly concurred.**

Accessibility Improvements. The Community College requested \$2.9 million for ongoing work to upgrade buildings and facilities to address accessibility guidelines on the Flanagan, Liston, Knight, and Newport campuses. Funding includes \$2.4 million from the Governor's Commission on Disabilities accessibility funds and \$0.5 million from College funds. This is \$1.0 million more than the approved plan and alters the mix of funding sources attributable to updated project scope. Funding is programmed through FY 2023. Work will be done on restrooms, classrooms, communication systems, parking and elevators. *The Governor recommended a total of \$2.5 million. This includes \$0.5 million from Governor's Commission on Disabilities funds and \$2.0 million from College funds.* The Assembly concurred.

Flanagan Campus Renewal. The Community College requested \$30.3 million, which is \$20.2 million more than the approved plan for the renovations and upgrades to the Flanagan Campus. The FY 2018 approved plan delayed completion of the project by two years into the post-FY 2023 period, with work scheduled to begin in FY 2020. Though total requested funding is significantly higher than the approved plan, it is largely consistent with the FY 2018 request. Funding includes \$30.0 million from Rhode Island Capital Plan funds and \$0.3 million from College funds. The Community College requested advancing the start of the project by two years to begin in FY 2020. Planned work includes major renovations to classrooms and labs, construction of additional faculty space, various technological upgrades in classrooms and conference rooms, renovation of the student services center and the campus bookstore, upgrades to the building's elevators, improvements to food service facilities, and the relocation of the campus bus stop. *The Governor recommended funding consistent with the approved capital plan*. **The Assembly concurred.**

Flanagan Campus Lecture Halls. The Community College requested \$0.9 million programmed through FY 2018 for a project to renovate and upgrade all five lecture halls at the Flanagan Campus in Lincoln. Funding includes \$0.6 million from Rhode Island Capital Plan funds and \$0.3 million from private funding provided by the Champlin Foundation. The approved capital plan includes \$0.9 million but the funding sources are \$0.5 million from College funds and \$0.4 million from private funding. Planned work includes updating light fixtures, replacing broken and damaged auditorium chairs, replacing carpeting, technological upgrades including new audiovisual equipment and installation of modern projector monitors, disposal of outdated and unused equipment, and installing two wheelchair lifts to increase handicapped accessibility.

The Governor recommended a total of \$0.7 million for FY 2018 including \$0.3 million from private funding and \$0.4 million from College funds based on updated information from the Community College. The Champlin Foundation grant was revised down to \$0.3 million. **The Assembly concurred.**

Knight Campus Renewal. The Community Colleges requested \$22.3 million for the Knight Campus Renewal project, which is \$1.2 million less than the FY 2018 approved plan. Funding includes \$20.1 million from Rhode Island Capital Plan funds, \$0.1 million from College funds, and \$2.1 million from 1977 auxiliary bond funds redeemed by the Community College during the spring of 2015. The requested auxiliary bond funds differ from the approved plan to only account for architectural and engineering cost estimates. The Community College indicated that future requests will include project costs based on the final project scope.

Projects for FY 2018 include the repairs to the main entry ramp, structural repairs to the building, common lighting upgrades, plaza re-design with Americans with Disabilities Act compliant parking and bus drop off, completion of elevator upgrades, door replacements and electronic locks, and acoustical upgrades in

the main commons area. Funding is programmed through FY 2020. *The Governor recommended funding essentially as requested*. Based on delays in several components of the project, the Assembly reduced FY 2018 funding by \$3.6 million and shifted \$0.6 million of it to FY 2019, and \$1.5 million each to FY 2020 and FY 2021.

Projects Rhode Island College Academic Buildings Phase II	Status Revised	5 Year Total		Project Total	
		\$	25,000,000	\$	25,000,000
Infrastructure Modernization	Revised		16,500,000		34,000,000
Academic Buildings Phase III	Revised		300,000		300,000
Academic Buildings Phase I	Revised		6,000,000		62,100,000
Auxiliary Enterprise Asset Protection	Revised		5,500,000		15,531,178
Energy Performance Contract	Ongoing		-		7,500,000
Total		\$	53,300,000	\$	144,431,178

Rhode Island College

Academic Buildings Phase II. The College requested \$120.0 million from new general obligation bonds for the second phase of academic building renovations, which is \$30.0 million more than the approved plan. The request divides the bonds into three ballot years. The first question would be for \$45.0 million to be placed on the November 2018 ballot for the construction of a new student services building, campus roadway and walkway infrastructure improvements, and the renovation of Horace Mann Hall. The second question would be for \$50.0 million on the November 2020 ballot for renovations to the Adams Library and Whipple Hall. The third question would be for \$25.0 million on the November 2022 ballot for renovations to the Clarke Science Building. Funding is programmed to begin in FY 2019 into post-FY 2023. The total project cost, assuming 5.0 percent interest and a 20-year term, is \$196.1 million with annual debt service of \$9.6 million supported by general revenues once all debt is issued. Given the span of the requested funds, the average annual debt will be less than that, but over a longer period.

The Governor recommended \$25.0 million of new general obligation bonds be submitted to the voters on the November 2018 ballot for the Horace Mann Hall portion of this project. Annual debt service, supported by general revenues, would be \$2.0 million assuming a 5.0 percent interest rate and 20-year term; total debt service would be \$40.9 million. It should be noted that the Governor's recommendation does not assume any new referenda go before the voters in November 2020 or November 2022. The impact of future referenda is excluded from any bond or debt projections in the Governor's recommended budget. The Assembly concurred.

Infrastructure Modernization. The College requested \$39.5 million from Rhode Island Capital Plan funds programmed through FY 2023 for infrastructure modernization. This is \$6.9 million more than the approved plan, but largely consistent with last year's funding request to reflect a larger project scope. Projects include electrical, HVAC, drainage, gas, water system, and steam distribution system infrastructure upgrades. The College requested \$1.1 million more for FY 2021, \$1.2 million more for FY 2022, and \$4.7 million in new funding for FY 2023. Planned work for FY 2018 will primarily focus on drainage, sewer, steam system improvements, and roadway and parking lot improvements on campus. *The Governor recommended a total of \$34.0 million from Rhode Island Capital Plan funds programmed through FY 2023 based on the overall availability of Rhode Island Capital Plan funds and the Administration's priorities.* **The Assembly concurred.**

Academic Buildings Phase III. The College requested \$95.3 million including \$95.0 million from new general obligation bond funds and \$0.3 million from Rhode Island Capital Plan funds for the third phase of academic building renovations. The College requested the general obligation bond funds to be divided into

two ballot years. The first question would be for \$65.0 million to be placed on the November 2022 ballot to modernize and rehabilitate the Henry Barnard School building and four buildings on the East Campus. The second question would be for \$30.0 million on the November 2024 ballot for renovations to the Adams Library. Funding is programmed to begin in FY 2019 and FY 2020 with feasibility studies for the Henry Barnard School and East Campus renovations and continue into the post-FY 2023 period. The total cost, assuming 5.0 percent interest and a 20-year term, is \$155.2 million with annual debt service of \$7.6 million supported by general revenues. *The Governor recommended \$0.3 million from Rhode Island Capital Plan funds for a feasibility study only. The Governor's recommendation does not assume any new referenda go before the voters in November 2020 or November 2022. The impact of future referenda is excluded from any bond or debt projections in the Governor's recommended budget. The Assembly concurred.*

Academic Buildings Phase I. The College requested \$61.9 million for the modernization and renovation of Craig Lee and Gaige Halls, the Fogarty Life Sciences Building, and the repurposing of Adams Library to accommodate several departments that will be moving from Craig Lee Hall while that building is renovated. Funding includes \$49.8 million from general obligation bonds approved by the voters in November 2012 and \$12.1 million from Rhode Island Capital Plan funds. Funding for the remaining work is programmed through FY 2019.

The 2012 Assembly included \$50.0 million of new general obligation bonds for academic buildings to include renovations, upgrades and expansion of health and nursing facilities. The Council divided the funding into two projects, including the Fogarty Life Sciences Building renovation project and the first phase of the College's Academic Buildings renovation project, and it is reflected that way in the approved capital plan. However, the College opted to combine both approved general obligation bond funding under this project. The request understates general obligation bonds support by \$0.2 million. *The Governor recommended funding consistent with the approved plan programmed through FY 2020.* The Assembly concurred.

Auxiliary Enterprise Asset Protection. The College's request includes \$15.5 million from auxiliary dining and student union revenues programmed for FY 2018, which is \$10.3 million more than the approved plan for asset protection projects on their auxiliary enterprise operations to reflect a larger scope of work. Projects include renovations and improvements to the Student Union, Willard Hall residence, Browne Hall residence, Sweet Hall residence, Donovan Dining Center and Residential Life. The most recent projections provided by the College suggest the following balances: Student Union \$2.6 million, Donovan Dining Hall \$3.6 million, and Residential Life \$5.5 million. The College has opted to pursue renovations to some of the residence halls awaiting the results of the feasibility study for the new residence hall and the master modernization/renovation project of the residence halls. *The Governor recommended funding as requested*. **The Assembly concurred**.

Energy Performance Contract. Consistent with the approved plan, the College requested total project costs of \$7.5 million through Certificates of Participation to enter into an energy performance contract with an energy services company to purchase energy saving improvements in buildings and infrastructure. An energy audit was completed in April 2016 and the College signed a contract with a third-party verification company to ensure the pursued anticipated utility cost savings. The request anticipates the project being completed in FY 2018. *The Governor recommended funding as requested.* **The Assembly concurred.**

New Residence Hall II. The College requested \$55.1 million from all sources including \$15.0 million more than the approved plan from Rhode Island Capital Plan funds, for the construction of a new 129,121 square foot residence hall. Funding includes \$40.0 million from third party funds, \$15.0 million from Rhode Island Capital Plan funds, and \$0.1 million from College funds. Funding is programmed for FY 2019 through FY 2021. These funds include \$0.1 million from College funds already spent on a feasibility study, which was completed in FY 2016.

The request is consistent with last year's request. The third-party financing for this project would come from an as yet unidentified public-private partnership, into which the College is currently conducting a request for information. The 2017 Assembly did not concur with the Governor's recommendation for Rhode Island Capital Plan funding pending completion of a comprehensive review that identifies the total requested state subsidy and a plan for self-sufficiency. The College is undergoing a comprehensive review that it will submit upon its completion. *The Governor did not recommend funding for this project.* The Assembly concurred.

Residence Halls Modernization/Renovation. The College requested \$95.1 million, which is \$10.0 million more than the approved plan for a project to renovate five of the College's six residence halls including: Thorp, Weber, Browne, Willard, and Sweet Halls. Funding includes \$85.0 million from third party financing, \$10.0 million from Rhode Island Capital Plan funds and \$86,000 from College funds; the approved plan included only third-party funds. The five facilities range from 26 to 58 years old with limited renovations done during those time periods. This request is consistent with last year's request, except that the College opted to include Willard Hall in the project instead of demolishing it as stated in the past.

The third-party financing for this project would come from an as yet unidentified public-private partnership, for which the College is currently conducting a request for information. After the third party is identified, the College will put out a request for proposals, which will include more accurate project cost estimates. The College requested advancing funding for the project for FY 2021 and deferring completion to the post-FY 2023 period. The Assembly is awaiting a comprehensive review from the College that identifies the total requested state subsidy and a plan for self-sufficiency. *The Governor did not recommend funding for this project*. **The Assembly concurred.**

Projects	Status	5 Year Total	Project Total	
University of Rhode Island				
Biological Resources Lab	New	\$ 3,800,000	\$	5,898,386
Agricultural Innovation District	New	5,200,000		5,200,000
Fire Safety & Protection - Auxiliary Phase II	New	2,300,000		2,300,000
Ranger Hall Renovations Phase II	New	3,500,000		3,500,000
Narragansett Bay Campus Renewal Phase I	New	45,000,000		45,000,000
Engineering Building Renovations Phase I	Revised	58,215,021		131,106,756
Upper College Road Multiuse Development	Revised	993,924		1,530,000
Fine Arts Center Renovation and Addition	Revised	11,000,000		12,000,000
White Hall Renovations	Revised	-		1,450,000
Repaving, Hardscape, and Landscape	Revised	11,000,000		11,000,000
Combined Health and Counseling Center	Revised	32,900,000		32,900,000
College of Pharmacy Building	Ongoing	-		70,529,144
New Chemistry Building	Ongoing	-		76,863,755
Electric Utility Substation Replacement	Ongoing	-		6,369,508
Fire Safety & Protection - Academic &				
Administrative Phase I	Ongoing	-		25,848,356
Fire Safety & Protection - Auxiliary Enterprises				
Phase I	Ongoing	4,985,248		18,205,000
Nursing Education Center	Ongoing	-		11,791,714
Repaving and Road Construction	Ongoing	3,185,926		14,400,680
Fraternity Circle Infrastructure - Phase I	Ongoing	5,088,910		5,430,506
Gateway to URI (Welcome Center)	Ongoing	42,419		7,626,041
Energy Conservation - Phase II	Ongoing	547,320		12,600,000
White Horn Brook Apartments	Ongoing	42,834,270		94,337,000
Engineering Building Renovations Phase II	Ongoing	23,500,000		25,500,000
Energy Performance Contract - Phase III	Ongoing	5,328,589		11,600,000
Athletic and Recreation Facilities - Planning	Ongoing	-		250,000
Utility Infrastructure Upgrades Phase I	Ongoing	6,500,000		6,500,000
Hope Commons Expansion	Ongoing	2,200,000		2,200,000
Fraternity Circle Master Plan Implementation	Ongoing	3,200,000		3,200,000
Utility Infrastructure Upgrades Phase II	Ongoing	18,382,499		18,382,499
Facilities Services Sector Upgrade	Ongoing	7,766,929		11,800,000
Total		\$ 297,471,055	\$	675,319,345

Biological Resources Lab. The University requested \$5.9 million for a new project to renovate a facility designed to centralize and replace the numerous small laboratory animal care facilities on the Kingston Campus. Funding includes \$5.7 million from Rhode Island Capital Plan funds and \$0.2 million from University funds. The project was previously part of the approved plan funded from private sources. The Governor's FY 2018 capital plan assumes the University would dedicate some of its increased allocation of asset protection funds in FY 2017 and FY 2019 for this project. The request is \$0.9 million more than last year's request; the University attributed the cost increase to a design change to incorporate more space for rats as well as errors made in last year's request when computing the cost of the housing equipment.

The current project involves the construction of a facility to be located in the lower two floors of the new College of Pharmacy Building. The facility will contain Bio Safety Level 2 laboratories, lab animal holding rooms, and redundant emergency HVAC and electrical systems for secure care of the animals and research work. *The Governor recommended funding as requested*. **Based on a revised project schedule, the Assembly reduced FY 2018 funding by \$3.0 million and shifted \$2.3 million of it to FY 2019 and \$0.7 million to FY 2020.**

Agricultural Innovation District. The University requested \$5.2 million from University funds for a new 52-acre development within the Peckham Farm area of campus to create an Agricultural Innovation District, which will create a platform for collaborative innovation within the agricultural fields. This would be achieved through a public-private partnership with the University and multiple private companies. The University has an ongoing public bid process through letters of interest to identify potential developers for this district. Funding is programmed from FY 2019 to FY 2020. The public-private partnership would direct funding to invest in agricultural technologies to develop the production of agricultural products for later storage and distribution for the state's consumption and use. The University indicated that the project will not proceed unless there is third party interest for it to be self-sustaining in the long-term. *The Governor recommended funding as requested from third-party funds.* The Assembly concurred.

Fire Safety and Protection – **Auxiliary Enterprises Phase II.** The University requested \$2.3 million from revenue bonds programmed from FY 2019 through FY 2021 for the second phase of a project to upgrade existing fire alarm systems and install fire-suppressing sprinkler systems in all the University's auxiliary enterprise buildings that are not presently equipped with sprinkler and addressable alarm systems. Phase I, authorized by the 2008 Assembly, is projected to be completed in FY 2019. *The Governor recommended funding as requested and included authorization for Assembly approval of \$2.3 million from revenue bonds. Annual debt service, assuming 5.0 percent interest and 20 years, would be \$0.2 million with a total cost of \$3.8 million supported by student fees. The Assembly authorized \$2.3 million from revenue bonds.*

Ranger Hall Renovations Phase II. The University requested \$3.5 million for the second phase of the rehabilitation and restoration of Ranger Hall. The second floor currently houses the Harrington School of Communication and Media and will be renovated to provide needed academic space to further support the school. The first phase of the project concentrated in the rehabilitation of the exterior of the building, Americans with Disabilities Act accessible entrances, and the installation of new plumbing core, heating system and fire protection system. Funding includes \$1.8 million from unidentified private funds and \$1.8 million from University funds. Funding is programmed from FY 2019 through FY 2021. *The Governor recommended funding as requested.* The Assembly concurred.

Narragansett Bay Campus Renewal Phase I. The University requested \$95.0 million for the first phase of a new two-phase project to complete a comprehensive renewal of the Narragansett Bay Campus. Funding includes \$85.0 million from new general obligation bonds to be placed on the November 2018 ballot for voter approval and \$10.0 million from private funding. Funding is programmed to begin in FY 2020 and continue into FY 2023.

The University completed an advanced planning study for this project in FY 2016. The work scope identified in the study includes extensive renovations or total replacement of existing buildings on the campus to meet the University's future programmatic plans. Site work and utility improvements are also identified as necessary including work to the waterfront research vessel dock, roadways and walkways. The FY 2019 request defers construction and renovations of several buildings into a second phase to allow for a lower general obligation bond request for Phase I. The University is reevaluating the Narragansett Bay Campus Master Plan to address changes made to project scope to review preliminary cost estimates for the second phase of the project.

The Governor recommended \$45.0 million of new general obligation bonds to be submitted to the voters on the November 2018 ballot. Annual debt service would be \$3.6 million assuming a 5.0 percent interest rate and 20-year term; total debt service would be \$73.5 million. The Governor's recommended plan omits the private funding requested as privately financed components are usually late-phase additions conditioned on the completion of future phases that are not contemplated in this five-year plan. While referred to as phase I, there is no funding included in the plan for any additional phases. **The Assembly concurred.**

Engineering Building Renovations Phase I. The University requested \$131.1 million, which is \$6.1 million more than the approved plan, for the first phase of a project encompassing 195,000 square feet to renovate buildings in the engineering quadrangle. Funding includes \$125.0 million from general obligation bonds approved by the voters on the November 2014 ballot, \$5.8 million from private funding and \$0.3 million from University funds. The first phase involves the razing of Crawford, Gilbreth, Kelly, and Wales Halls and Kelly Annex, renovations to Kirk Hall, site work to the engineering quadrangle, and construction of a new building. The University indicated it identified additional funding sources, which includes private funds from the College of Engineering's "Future Fund." The project will focus on the improvement of classrooms and offices, modernization of teaching laboratories, upgrading elevators, and restrooms. The heating, ventilating, and air conditioning systems will also be replaced along with the roofs. Funding is programmed through FY 2020. *The Governor recommended funding as requested*. **The Assembly concurred.**

Upper College Road Multiuse Development. The University requested \$1.5 million from University funds programmed through FY 2019 to enter into a public-private partnership to turn space on Upper College Road into a multi-use development. This request is \$0.1 million more than the approved plan, which reflects the Council approving the hiring of outside project management staff to oversee the project. Required work includes relocating faculty and staff from Adams and Tucker Houses to Fogarty and Washburn Halls to allow for demolition of the two buildings to take place.

During FY 2017, the University issued a request for proposals for project management and received only one qualified bid. The University indicated that potential bidders had concerns that they may be excluded from bidding on the actual project if selected as project manager. The Council approved an amendment from the University to put out a request for proposals for both the developer and the project manager concurrently to align these concerns. *The Governor recommended funding as requested*. **The Assembly concurred**.

Fine Arts Center Renovation and Addition. The University's request includes \$68.7 million from Rhode Island Capital Plan funds and \$4.5 million from private funding to complete the renovation and enhancement of the 120,720 square foot fine arts center on the Kingston Campus, which serves the University's program in the musical, theatrical, visual and graphic arts. Total requested funding is consistent with last year's request; the approved plan only included \$1.0 million from Rhode Island Capital Plan funds for site preparation and other initial work for the project.

The University indicated that it requested Rhode Island Capital Plan funds instead of general obligation bonds to reduce the overall cost of the project. In addition to \$1.8 million in savings from reduced cost escalation because of the accelerated construction schedule, use of Rhode Island Capital Plan funds would also save the state approximately \$38 million in debt service payments, assuming a 5.0 percent interest rate and a 20-year term on \$64.2 million from new general obligation bonds.

The Governor recommended \$12.0 million from Rhode Island Capital Plan funds, \$56.7 million less than requested. The recommendation is intended to fund the first phase of the project involving HVAC system replacements and exterior envelope repairs. The Governor's recommended plan omits the private funding requested as privately financed components are usually late-phase additions conditioned on the completion of future phases that are not contemplated in this five-year plan.

The Governor subsequently requested an amendment to advance \$5.4 million to FY 2019 and \$2.6 million to FY 2020. This would provide \$6.4 million for FY 2019 and \$4.6 million for FY 2020. Total funding is as recommended. The Assembly concurred.

White Hall Renovations. The University requested \$3.5 million from Rhode Island Capital Plan funds and \$0.1 million from University funds for renovations to White Hall, the current home of the University's College of Nursing. This is largely consistent with the approved plan, except it alters the mix of funding sources. The approved plan includes \$1.3 million from Rhode Island Capital Plan funds and \$2.3 million from University funds programmed through FY 2018, but the request shifts \$2.2 million from University funds to Rhode Island Capital Plan funds. Funding will be used to support the completion of a new HVAC system and a series of building renovations. Funding is programmed through FY 2019 in the request, one year later than in the approved plan. *The Governor recommended \$1.5 million from all sources, including \$0.1 million from University funds, as requested, and \$1.3 million from Rhode Island Capital Plan funds, consistent with the approved capital plan.*

Repaving, Hardscape and Landscape. The University requested \$11.0 million from revenue bonds for the fourth phase of the University's efforts to repave and reconstruct major parking facilities, internal roadways, and walkways. The request is \$1.0 million more than the approved plan to reflect updated cost estimates. Annual debt service, assuming 5.0 percent interest and 20 years, would be \$0.9 million with a total cost of \$18.0 million. Debt service would be supported by parking fees for the parking lot portions of the project and general revenues, tuition and fees for the roads and walkways portion. Funding is programmed from FY 2019 through FY 2021. *The Governor recommended funding as requested and included authorization for Assembly approval of \$11.0 million from revenue bonds*. **The Assembly authorized the revenue bonds as recommended.**

Combined Health and Counseling Center. Consistent with the approved plan, the University requested \$21.0 million from auxiliary fund balances, revenue bonds and private funds programmed to begin in FY 2019 for a project to combine its health services and the counseling center into a single facility. The University reported that the capacity of both facilities is insufficient to meet the growing demand for health and counseling services. Furthermore, the existing, physically separate facilities require duplications in support staff and medical recordkeeping. Annual debt service on the revenue bonds, assuming 5.0 percent and a 20-year term, would be \$1.7 million with a total cost of \$34.3 million backed by student fees to support the revenue bonds.

At its October 25th meeting, the Council approved an amended request from the University for \$32.9 million, which is \$11.9 million more than the approved plan. Funding includes \$28.9 million from revenue bonds and \$4.0 million from University funds. The University reported that per the advanced planning study the scope of the project has changed to account for an increase of 2,300 overall students on campus and national trends in mental healthcare. The new center is expected to be 49,000 square feet, which is 19,000 square feet more than the original request.

Under the Council's approved plan, annual debt service on the revenue bonds, assuming 5.0 percent interest and a 20-year term, would be \$2.3 million with a total cost of \$47.2 million backed by student fees. *The Governor recommended funding consistent with the amended request.* The Assembly concurred.

College of Pharmacy Building. Consistent with the approved plan, the University's request includes the \$70.5 million project to construct a 148,000 square foot facility to house the College of Pharmacy. The request includes \$65.0 million from general obligation bond funds, \$1.0 million from University funds and \$4.5 million from private donations and other third party funds. The voters approved \$65.2 million from general obligation bonds for this project on the November 2006 ballot. The building includes classrooms, teaching laboratories, research laboratories, faculty, staff and administrative offices, and outreach programs for the College of Pharmacy. The University indicated that the project is in the final stage of closeout and

will be fully completed over the current year. The final \$487,390 in funding is programmed for FY 2018. *The Governor recommended funding as requested.* **The Assembly concurred.**

New Chemistry Building. The University's request includes \$76.8 million to design and construct a new 130,000 square foot chemistry building, consistent with the approved plan. Funding includes \$61.0 million from general obligation bonds approved by the voters on the November 2010 ballot, \$8.8 million from Rhode Island Capital Plan funds, \$4.0 million from private funds, \$0.2 million from third party financing, and \$2.8 million from University funds. The request is largely consistent with the approved plan, except it includes \$79,995 of additional expenditures incurred from private funds. The project is in the closeout phase. Funding is programmed for FY 2018. *The Governor recommended funding as requested.* The Assembly concurred.

Electric Utility Substation Replacement. The University's request includes total project costs of \$7.0 million from Rhode Island Capital Plan funds to replace the electric utility substations on the Kingston Campus, largely consistent with the approved plan. The new substations will receive and distribute power underground versus the current overhead configuration, making the substation more reliable in the event of environmental influences. The request delays \$1.2 million programmed for FY 2017 to FY 2018. The University indicated that the project is in the closeout phase, with only final payments to contractors to be completed. *The Governor recommended a total of \$6.4 million with \$0.6 million for FY 2018 based on final expenses.* The Assembly concurred.

Fire Safety and Protection – Academic and Administrative Phase I. Consistent with the approved plan, the University requested \$25.8 million for a project to upgrade existing fire alarm systems and install fire-suppressing sprinkler systems in all of the University's academic and administrative buildings that are not presently equipped with sprinkler and addressable alarm systems. Funding includes \$13.4 million from Rhode Island Capital Plan funds and \$12.5 million from federal fiscal stabilization funds. Funding is programmed through FY 2018, one year later than the approved plan. The University indicated that work is ongoing to address smoke evacuation and fire alarm upgrades in the Ryan Center and White Hall. This is the first phase of a comprehensive two-phase project to upgrade all fire protection equipment throughout the campus. *The Governor recommended funding as requested*. **The Assembly concurred.**

Fire Safety and Protection – **Auxiliary Enterprises Phase I.** Consistent with the approved plan, the University requested \$18.2 million from revenue bonds to upgrade existing fire alarm systems and install fire-suppressing sprinkler systems in all the University's auxiliary enterprise buildings that are not presently equipped with sprinkler and addressable alarm systems. Funding is programmed through FY 2019, one year later than the approved plan. Remaining work includes electrical emergency upgrades in the Roger Williams Complex residence halls. The 2008 Assembly authorized the University to issue \$19.4 million from revenue bonds backed by student fees for this project and the cost reflects the \$18.2 million that is available net of issuance costs. Annual debt service for this project is \$1.3 million, paid entirely from auxiliary revenue sources. *The Governor recommended funding as requested.* **The Assembly concurred.**

Nursing Education Center. The University's request includes \$12.4 million for the new Rhode Island Nursing Education Center, including \$10.5 million through Certificates of Participation to purchase equipment, fixtures and furnishings approved by the 2014 Assembly and \$1.9 million from Rhode Island Capital Plan funds for project management, legal services, and design work that occurred in FY 2014. The request is \$0.6 million more from Rhode Island Capital Plan funds than the approved plan for services associated with delayed completion of the project.

The 2014 Assembly authorized the Board of Education and the Department of Administration to enter into a 15-year lease with the developer of the South Street Landing property in Providence for use as a joint Nursing Education Center by the University of Rhode Island and Rhode Island College. The same legislation also authorizes the issuance of the Certificates of Participation with a maximum interest rate of

7.0 percent over a ten-year term. Annual debt service on the Certificates of Participation is \$1.2 million for FY 2019. *The Governor recommended a total of \$11.8 million including \$10.5 million through Certificates of Participation and \$1.3 million from Rhode Island Capital Plan funds, consistent with the approved plan.* **The Assembly concurred.**

Repaving and Road Construction. The University requested \$14.4 million for the third phase of its efforts to repave and reconstruct major parking facilities, internal roadways, walkways across three of its four campuses, and to construct two new roadway extensions on the Kingston Campus. Funding includes \$13.7 million from revenue bonds supported by auxiliary parking revenues and \$0.7 million from University funds. Annual debt service on the revenue bonds, assuming 5.0 percent interest and a 20-year term, is \$1.1 million. Remaining work includes stabilizing the Fine Arts lot, reconstruction of Lower and Upper College Road, and a new Campus Avenue parking lot. The request is largely consistent with the approved plan, except that it delays some of the funding programmed for FY 2018 to FY 2019. *The Governor recommended funding as requested.* The Assembly concurred.

Fraternity Circle Infrastructure – Phase I. The University requested \$5.4 million from revenue bonds, which is \$0.3 million more than the approved plan for the first phase of a project to make road, utilities and landscaping improvements to Fraternity Circle. The increase is attributable to cost escalation from the one year delayed completion. Key elements of the first phase of the project include utility improvements, storm water management and street and pedestrian networks such as new roadways, parking lots, pedestrian walkways, and new site lighting. Funding is programmed through FY 2020.

The 2015 Assembly authorized \$5.1 million from revenue bonds, to be supported by general revenues, tuition and fees. Because of premium payments; the bonds yielded \$5.4 million in proceeds. The premium payments offset the cost escalation that was incurred due to delay in bond issuance. *The Governor recommended funding as requested.* **The Assembly concurred.**

Gateway to URI (Welcome Center). The University requested \$7.6 million from unrestricted University funds for a project to design and construct a new welcome center called the "Gateway to URI." This is \$26,041 more than the approved plan to reflect increased expenditures to provide additional improvements to temporary swing space and delay completion of the project to FY 2019. This project will comprise a 12,000 square-foot building located on Upper College Road at the location of the current Visitors Center. The building will contain a large presentation room for information sessions and smaller classroom-like spaces, small meeting rooms and staff offices to meet with visiting groups, students, families and faculty. *The Governor recommended funding as requested.* The Assembly concurred.

Energy Conservation - Phase II. The University requested \$12.6 million through Certificates of Participation approved in 2010 for the second phase of a project for the University to enter into an energy performance contract to purchase energy-saving improvements in buildings and infrastructure. The request is largely consistent with the approved plan, except it delays completion of project into early FY 2019. Planned work includes exterior lighting upgrades, replacement of steam and condensate lines, replacement of air handlers and air-conditioning units, replacement of steam valves and stairwell lighting, and the insulation of steam fittings. *The Governor recommended funding as requested*. **The Assembly concurred.**

White Horn Brook Apartments. Consistent with the approved plan, the request includes \$88.8 million from revenue bonds and \$5.5 million from University funds to construct a new residence hall as part of the University's continuing initiative to expand housing capacity on the Kingston Campus. The project will involve the construction of a six-story residence hall providing approximately 500 new, apartment style beds for third and fourth-year students. The University began the architectural and engineering process with auxiliary fund balances. Construction is anticipated to begin in FY 2018 with the opening of the facility slated for fall 2019.

The 2017 Assembly authorized the University to issue \$88.8 million from revenue bonds backed by dorm fees for this project. The University completed the bond issuance on October 17, 2017. The University issued two bonds, one from auxiliary sources and one supported by general revenues, tuition, and fees. The interest rate for the auxiliary bonds was 3.73 percent and for unrestricted source bonds was 3.41 percent. The University estimated \$5.0 million of debt service savings from initial estimates. The authorization had assumed a total project cost of \$173.0 million; however, under the issued bonds the total project cost will be \$147.0 million. *The Governor recommended funding as requested*. **The Assembly concurred.**

Engineering Building Renovations Phase II. Consistent with the approved capital plan, the University requested \$25.5 million from general obligation bonds for the second phase of the engineering building renovation project, which were approved by voters on the November 2016 ballot. Funding is programmed from FY 2018 through FY 2020, advancing the completion date one year from the approved plan. Annual debt service, assuming a 5.0 percent interest rate and a 20-year term, would be \$2.0 million with a total project cost of \$41.7 million. The second phase of the engineering building renovation includes the renovation of Bliss Hall and the construction of an addition to that building. The approved capital plan also includes \$125.0 million from general obligation bonds for the first phase of renovations to buildings in the engineering quadrangle, which were approved by voters on the November 2014 ballot. *The Governor recommended funding as requested*. **The Assembly concurred.**

Energy Performance Contract – Phase III. The University requested \$11.6 million through Certificates of Participation programmed from FY 2018 through FY 2020 for the third phase of its Energy Performance Contract project. This is largely consistent with the approved plan, except that it delays the schedule for completion of the project into early FY 2020 instead of FY 2019. The scope of work to be completed in Phase III of the program includes comprehensive multi-campus interior LED dimmable lighting, fume hood upgrades at the Center for Biology and Environmental Studies, replacement of HVAC components, installation of plug load controllers, electric sub-metering through the Kingston Campus, heating system upgrades, a program of continuous commissioning, and a continuation of the building weatherization upgrades. *The Governor recommended funding as requested*. **The Assembly concurred**.

Athletic and Recreation Facilities Planning. The University requested \$250,000 from University funds to hire an architectural and engineering firm to perform a new advanced planning study for the renovation of the University's Athletic Complex. This is largely consistent with the approved plan, except that it delays funding from FY 2017 to FY 2018. Possible renovation projects include the rehabilitation of Slate Outdoor Track and Field, the reconstruction of the Meade Stadium Grandstands, and the replacement of the University's Natatorium. Upon completion of the study, recommendations will be presented for future projects to support the development of the University's athletic and recreational programs. *The Governor recommended funding as requested*. The Assembly concurred.

Utility Infrastructure Upgrades – Phase I. Consistent with the approved plan, the University requested \$6.5 million from revenue bonds for the first phase of a two-phase project to upgrade the University's utility infrastructure system. Funding is programmed from FY 2019 to FY 2020. The total request for both phases of the utility infrastructure upgrade plan is \$24.9 million, including the \$6.5 million from revenue bonds in Phase I and \$18.4 million from revenue bonds for Phase II. The project involves the replacement of the steam/condensate distribution system, water distribution system, electrical distribution system, the sanitary sewer system, and the storm water management system. The total cost of Phase I, assuming 5.0 percent interest and a 20-year term, is \$10.6 million with annual debt service of \$0.5 million. *The Governor recommended funding as requested and included authorization for Assembly approval of \$6.5 million from revenue bonds.*

Hope Commons Expansion. The University requested \$2.2 million from University funds for a project to engage an architectural and engineering firm to begin design for the renovation and expansion of the University's dining room in Hope Commons. This is \$0.1 million less than the approved plan because it

advances the schedule for completion of the project by one year. The University had assumed cost escalation of \$0.1 million per year in its prior request. Further plans include the update of cashier/greeting stations and the expansion of the University's ability to offer late night, off-hours, on-campus dining opportunities for its growing student population. Funding is programmed to begin in FY 2019 for architectural and engineering work with construction slated to start in FY 2020. *The Governor recommended funding as requested*. **The Assembly concurred**.

Fraternity Circle Master Plan Implementation. The University requested \$3.2 million from private funds for the second phase of a project to make road, utilities and landscaping improvements to Fraternity Circle. Key elements of the project will include landscaping, recreational areas and roadway and parking facilities as well as improvements to the underground utility infrastructure including water, waste water and drainage systems. This is \$0.2 million more than the approved plan to reflect a one-year delay in the start of the project. The University plans to engage an architectural and engineering firm to develop plans for the first phase of this project in the fall of 2017. Work for the second phase of the project includes the construction of pedestrian walkways, new site lighting, and recreational amenities. Funding for the second phase is programmed for FY 2019 and FY 2020. *The Governor recommended funding as requested but programmed it over FY 2020 and FY 2021*. **The Assembly concurred.**

Utility Infrastructure Upgrades – Phase II. Consistent with the approved plan, the University's request includes \$18.4 million from revenue bonds supported by general revenues and tuition and fees for Phase II of the University's utility infrastructure upgrade project. The total request for both phases of the utility infrastructure upgrade plan is \$24.9 million, including the \$6.5 million from revenue bonds in Phase I and \$18.4 million from revenue bonds for Phase II. The project involves the replacement of the steam/condensate distribution system, water distribution system, electrical distribution system, sanitary sewer system, and storm water management system. The total cost of Phase II, assuming 5.0 percent interest and a 20-year term, is \$30.1 million with annual debt service of \$1.5 million. *The Governor recommended funding as requested.* The Assembly concurred.

Facilities Services Sector Upgrade. Consistent with the approved plan, the University requested \$11.8 million from new revenue bonds supported by general revenues, tuition, and fees to make improvements to the service sector area that houses the operations and maintenance functions and stores equipment, furniture and supplies. Funding is programmed from FY 2021 through FY 2023. The request calls for the demolition of the automotive garage and the grounds building. New buildings will accommodate equipment and furniture storage, automotive garages and other workshops. Annual debt service, assuming 5.0 percent interest and a 20-year term, would be \$0.9 million with a total project cost of \$19.3 million. *The Governor recommended funding as requested.* The Assembly concurred.

Fogarty Hall Core Infrastructure. The University requested \$6.3 million from Rhode Island Capital Plan funds for a new project to renovate Fogarty Hall, the former home of the College of Pharmacy. This is \$0.2 million more than last year's request which was not approved and delays the start of the project by one year to FY 2019. The 60,550 square foot facility currently houses the State Crime Lab. The University plans for the Crime Lab to vacate the building in FY 2022 and move to a larger, more secure facility in West Kingston, which presently houses researchers from the Nutrition and Food Sciences and the Cellular and Molecular Biology academic departments. Fogarty Hall will undergo renovations with the potential to house administrative and academic departments. Funding is programmed to begin in FY 2019 and continue through FY 2021. *The Governor did not recommend funding for this project.* **The Assembly concurred.**

Fire Safety and Protection – **Academic and Administrative Phase II.** The University requested \$7.7 million from Rhode Island Capital Plan funds for the second phase of a project to upgrade existing fire alarm systems and install fire-suppressing sprinkler systems in all the University of Rhode Island's academic and administrative buildings that are not presently equipped with sprinkler and addressable alarm systems. Funding is programmed from FY 2019 through FY 2021. The University indicated it will engage

a qualified architectural/engineering firm to develop plans for the renovations based on the programmatic needs identified. This is the second phase of a comprehensive two phase project to upgrade all fire protection equipment throughout campus. Phase I is projected to be completed in FY 2018. *The Governor did not recommend funding for this project.* The Assembly concurred.

Edwards Hall Renovation. The University requested \$4.2 million from Rhode Island Capital Plan funds for a new project to make exterior and interior renovations to Edwards Hall. This is \$0.2 million more than last year's request, which was not approved and delays the start of the project by one year from FY 2020 to FY 2021. The building was constructed in 1928 as the University's assembly hall. Planned renovations include new doors and windows, installation of new heating and air conditioning equipment, handicap accessibility improvements, historic restoration of the hall, restroom improvements, and landscaping work. The increased cost estimate reflects cost escalation associated with a one-year delay in the start of the project. *The Governor did not recommend funding for this project.* The Assembly concurred.

Rhode Island State Crime Lab. The University requested \$5.0 million from Rhode Island Capital Plan funds for a new project to move the State Crime Lab to a different facility and combine several parts of its operations into a single location, including administration, firearms, latent prints and trace. This request is consistent with last year's request, which was not approved. The Crime Lab, currently located in the basement of Fogarty Hall, would be moved to a larger and more secure facility in West Kingston. The facility will accommodate nine full-time equivalent positions and the various instruments used by the staff as well as space to house the firing tank, which is located a half mile away from the Crime Lab's existing facility. The University cited upcoming federal regulatory changes that will affect forensic labs across the country that receive federal grant funding as a major reason for this project, as various upgrades will be necessary to ensure the Crime Lab's continued eligibility for many of these grants. *The Governor did not recommend funding for this project*. **The Assembly concurred.**

Public Safety Building. The University requested \$8.2 million from Rhode Island Capital Plan funds programmed from FY 2021 to FY 2023 for a new public safety building to house the campus police, parking, risk management and safety compliance offices of the University. The University consolidated the campus police and safety and risk management operations, and would like to locate these departments in a common space. This request is consistent with the University's FY 2018 request; which the Assembly concurred with the Governor's recommendation to not fund. *The Governor did not recommend funding for this project.* The Assembly concurred.

Storm Water Management. The University requested \$7.8 million for a new project to make storm water improvements to existing drainage systems on campus. The drainage improvements would provide additional storage volume and improve channel and pipe sizes and alignment to reduce the frequency of overtopping and flooding. Requested funding includes \$4.4 million from Rhode Island Capital Plan funds and \$3.4 million from University funds programmed for FY 2021 through FY 2023. This is \$0.2 million more than requested last year based on a reassessment of past engineering bids for the project. For FY 2018, the Assembly concurred with the Governor's recommendation to not fund that request. *The Governor did not recommend funding for this project.* The Assembly concurred.

Morrill Hall Renovation. The University requested \$28.5 million from Rhode Island Capital Plan funds for a new project to renovate Morrill Hall to house general assignment classrooms and improve adjacent parking and landscaping. This 37,000 square-foot, four-story masonry building was constructed in 1965 and has been largely vacant since the fall of 2013 when the Department of Cellular and Molecular Biology moved to the new Center for Biotechnology and Life Sciences. The current request is consistent with the FY 2018 request with funding programmed from FY 2022 into the post-FY 2023 period. The Assembly concurred with the Governor's recommendation to not fund that request. *The Governor did not recommend funding for this project.* The Assembly concurred.

Projects	Status	5 Year Total		Project Total		
Creative and Cultural Economy Grants	Ongoing	\$	-	\$	30,000,000	
Total		\$	-	\$	30,000,000	
Sources of Funds						
General Obligation Bonds		\$	-	\$	30,000,000	
Total		\$	-	\$	30,000,000	

Rhode Island State Council on the Arts

Summary. Consistent with the approved plan, the Council requested \$30.0 million from general obligation bond proceeds for the Creative and Cultural Economy Grants program, of which \$4.4 million would be spent in the FY 2019 through FY 2023 period. The request allocates \$23.1 million to specific arts organizations as identified in the ballot question approved by the voters in November 2014, \$6.5 million to arts and culture organizations on a competitive basis, and \$0.4 million is budgeted for issuance and other administrative costs. The grants will fund capital improvement, preservation and renovation projects for public and nonprofit artistic and performance centers, historical sites, museums, and other cultural arts centers located throughout the state.

The request includes \$9.1 million in the current year, \$2.6 million in FY 2019 and \$1.8 million in FY 2020. The Council anticipates that all funds will be granted by FY 2020.

The Governor recommended total funding as requested and programmed the remaining \$13.1 million in FY 2018. **The Assembly concurred.**

Projects	Status	5 Year Total		Project Total	
Asset Protection	Ongoing	\$	250,000	\$	789,135
Total		\$	250,000	\$	789,135
Sources of Funds					
Rhode Island Capital Funds		\$	250,000	\$	789,135
Total		\$	250,000	\$	789,135

Rhode Island Atomic Energy Commission

Summary. Consistent with the approved plan, the Commission requested \$0.3 million from Rhode Island Capital Plan funds for asset protection projects at the Rhode Island Nuclear Science Center in Narragansett during the five-year period of the capital plan. Projects include office renovations, exterior renovations, and improvements to the confinement building. Planned work for FY 2019 includes replanting of trees and low growth plants around cooling towers, refurbishment of an office wing basement to house the facility machine shop and installment of a heating, ventilation and air conditioning system for the confinement room. The request excluded the \$27,649 of unspent funds from FY 2017 that reappropriated to FY 2018. *The Governor recommended funding as requested*.

The Governor subsequently requested an amendment to add \$28,000 from Rhode Island Capital Plan funds to restore the unspent funds from FY 2017. The Assembly added \$27,649 for FY 2018 based on the actual amount reappropriated from FY 2017 and concurred with the remainder of the recommendation.

Projects	Status	5	Year Total	Project Total	
Historic Preservation Grants	Ongoing	\$	2,000,000	\$	5,000,000
Total		\$	2,000,000	\$	5,000,000
Sources of Funds					
General Obligation Bonds		\$	2,000,000	\$	5,000,000
Total		\$	2,000,000	\$	5,000,000

Historical Preservation and Heritage Commission

Summary. The Historical Preservation and Heritage Commission requested \$11.0 million from general obligation bond proceeds for the State Preservation Grants program, \$6.0 million more than the approved plan. The request includes \$5.0 million approved by the voters in November 2014 and \$6.0 million from new general obligation bond proceeds to be placed before the voters on the November 2018 ballot. Preservation grants provide funds for capital preservation projects for museums, cultural art centers, and public historic sites located in historic structures.

The request includes \$2.4 million for the current year, \$1.7 million for FY 2019, \$0.5 million for FY 2020, and \$2.0 million per year for the FY 2021 through FY 2023 period. The requested cash flow appears inconsistent with the demonstrated disbursement rate.

The Governor did not recommend a new general obligation bond and programmed \$2.6 *million for the current year, and* \$1.0 *million each for FY 2019 and FY 2020.* **The Assembly concurred.**

Projects	Status	5	Year Total	Project Total		
New Building and Other Renovations	Revised	\$	10,181,000	\$	52,872,081	
Building Repairs and Renovations	Revised		750,000		3,417,062	
Automated Fingerprint Identification System	Ongoing		-		2,360,843	
Total		\$	10,931,000	\$	58,649,986	
Sources of Funds						
Federal Funds		\$	10,181,000	\$	54,226,443	
General Obligation Bonds			-		1,006,481	
Rhode Island Capital Funds			750,000		3,417,062	
Total		\$	10,931,000	\$	58,649,986	

Office of the Attorney General

Summary. The Office requested \$60.0 million including \$12.1 million to be spent in FY 2019 through FY 2023 for three projects. The request includes the use of \$52.9 million from Google Settlement funds, with \$10.2 million in the five-year plan, and the remainder from Rhode Island Capital Plan funds and general obligation bonds. *The Governor recommended \$10.9 million in the five-year plan, which is \$1.2 million less than requested.* **The Assembly concurred.**

New Building and Other Renovations. The Office requested \$52.9 million from its \$60.0 million share of Google Settlement funds for projects related to its facilities. Funding includes \$27.0 million for FY 2018 and \$10.2 million for FY 2019 for renovations to its offices at 150 and 180 South Main Street and to build a new 26,000 square foot facility at the Pastore Center in Cranston. It would relocate 35 existing staff, including investigators, consumer protection unit and diversion unit staff and those performing background and fingerprint checks to the new space. Flexible office space will also be made available and 6,000 square feet will be reserved for future expansion and storage.

The Office spent \$15.7 million prior to FY 2018 on capital acquisitions, including the building located at 180 South Main Street, renovations and upgrades for its space at the Licht Judicial Complex and improvements to technology programs operated by the Office. This project includes renovations to other facilities that should be reflected as part of the "Buildings Renovations and Repairs" project. Including the new request, there is approximately \$7.1 million remaining from Google Settlement funds. *The Governor recommended funding as requested.* The Assembly concurred.

Building Repairs and Renovations. The Office requested \$2.1 million from Rhode Island Capital Plan funds for renovations and repairs to the 150 South Main Street building in Providence for the FY 2019 through FY 2023 period. This is \$1.5 million more than the approved plan, which provided \$0.2 million annually for FY 2018 through FY 2022. The Office requests \$0.2 million each for FY 2018 and FY 2019, \$0.3 million for FY 2020, \$1.1 million for FY 2021, \$0.3 million for FY 2022 and adds \$0.2 million in both FY 2023 and the post-FY 2023 period.

The request reflects ongoing projects that include: replacing the building's roof and resealing the building's brick and limestone veneer exterior, repairs to the freight elevator, and other interior renovations. It should also be noted that the agency has a separate project to be funded from Google Settlement funds that includes those items. *The Governor recommended \$150,000 annually in the five-year plan; she included \$150,000 for FY 2018.* **The Assembly concurred.**

Automated Fingerprint Identification System. The Office requested \$0.2 million from general obligation bonds for FY 2018 to complete the upgrade of the software and hardware components of the Automated Fingerprint Identification System that includes new servers and web-based applications capable of connecting directly to the Federal Bureau of Investigation. The unused bond proceeds from the authorization will be used for the new State Police Headquarters and Municipal Police Academy, which could also be used for the fingerprint identification system. *The Governor recommended funding as requested.* The Assembly concurred.

Status	5	Year Total	Project Total		
New	\$	1,000,000	\$	1,000,000	
Revised		26,000,000		31,594,712	
Revised		10,350,000		11,785,045	
Revised		17,000,000		37,332,798	
Ongoing		-		250,000	
Ongoing		1,350,000		7,782,629	
Ongoing		1,900,000		4,705,469	
	\$	57,600,000	\$	94,450,653	
	\$	57,600,000	\$	94,450,653	
	\$	57,600,000	\$	94,450,653	
	New Revised Revised Revised Ongoing Ongoing	New \$ Revised Revised Ongoing Ongoing Ongoing \$	New \$ 1,000,000 Revised 26,000,000 Revised 10,350,000 Revised 17,000,000 Ongoing - Ongoing 1,350,000 Ongoing 1,900,000 \$ 57,600,000 \$ 57,600,000	New \$ 1,000,000 \$ Revised 26,000,000 \$ Revised 10,350,000 \$ Revised 17,000,000 \$ Ongoing - \$ Ongoing 1,350,000 \$ S 57,600,000 \$	

Department of Corrections

Summary. The Department of Corrections' five-year capital plan includes eight projects totaling \$100.0 million, of which \$50.7 million would be spent in the FY 2019 through FY 2023 period. The request includes one new project to conduct a study of the Department's information technology needs and upgrade its data and telecommunications systems. *The Governor recommended total project costs of \$99.3 million, with \$52.3 million to be spent in the five-year period and \$11.8 million to be spent in FY 2018. This includes a new project but not the one requested.* **The Assembly provided \$1.5 million less than recommended for the five-year period.**

High Security Renovations. The High Security Center has the highest cost per inmate of all the facilities. The population consists of inmates who require close custody because they pose a significant threat to the safety, security and orderly operation of other facilities or whose enemy situations are so severe to be placed in a general population environment would pose a considerable risk of bodily injury. The Center can house up to 166 inmates; however, operational capacity is 138 inmates. As of December 2017, there were 89 inmates and the facility was at 64.5 percent of its operational capacity. The Department did not request any stand-alone projects for high security. Any work is funded through asset protection projects. *The Governor recommended \$1.0 million for FY 2019 to improve operating efficiencies through module combination and other renovations as part of the initiative to save \$1.5 million in overtime savings in FY 2019*. **The Assembly concurred.**

Medium Infrastructure. The Department requested \$28.2 million from Rhode Island Capital Plan funds, including \$7.7 million for the current year for infrastructure improvements at the Moran medium security facility. The request is \$5.1 million more than the approved plan to reflect increased material cost projections. The project includes expanding the kitchen, dining, laundry and programming areas; purchasing more energy efficient equipment for kitchen and laundry; expanding and renovating the industries corridor, administration and shift command areas and the parking lot; replacing the stone ballast roof; improving the gas lines for domestic hot water distribution; and renovating heat, ventilation and air conditioning in housing units and in the education area. The Department intended to begin the renovations in FY 2017, which are now scheduled to begin in FY 2018. The Department reported that while architecture and engineering is complete, the project has been on hold pending approval from the Building Code Commission and the Fire Marshal since July 2015. Project costs for FY 2018 have been updated to reflect

the delay. The Governor recommended a total of \$31.6 million, which is \$3.4 million more than requested. This reflects expected cost escalation associated with the reprogramming of expenditures to later years.

The Governor subsequently requested an amendment to reduce FY 2018 funding by \$2.0 million based on delays in the project; however, it appears that there are savings of \$3.0 million in the current year based on projected expenditures. The Assembly shifted \$3.0 million of FY 2018 funding to FY 2022 and FY 2023 based on the current progress.

Intake Service Center Renovations. The Department requested a total of \$11.8 million from Rhode Island Capital Plan funds, including \$2.0 million for the current year, to restore the exterior of the Center, a \$3.6 million increase from the approved plan. This increase includes \$2.0 million to replace, instead of repair, the building's exterior envelope and \$1.6 million to replace interior and exterior lighting. The project also includes replacing windows, patching joints, replacing the lock and door system, and expanding and repairing the parking lot and perimeter road. *The Governor recommended funding as requested*.

The Governor subsequently requested an amendment to decrease FY 2018 funding by \$1.3 million based on anticipated expenditures. The Assembly shifted \$1.3 million of FY 2018 funding to later years, including \$250,000 each to FY 2019 and FY 2020, \$300,000 to FY 2021, and \$500,000 to FY 2022. Total funding is as recommended.

Asset Protection. The Department requested \$40.3 million from Rhode Island Capital Plan funds for asset protection projects at various facilities, including \$18.8 million for FY 2019 through FY 2023 and \$4.0 million for the current year. The request, which is \$3.5 million more than the approved plan, adds \$3.8 million for FY 2023 and reduces funding by \$0.3 million to accommodate an increase in the facilities study project. *The Governor recommended \$17.0 million for the five-year period. This includes \$3.0 million in each year for FY 2019 through FY 2021 and \$4.0 million in each FY 2022 and FY 2023.* The Assembly reduced FY 2018 funding by \$500,000 based on the Department's planned expenditures and concurred with the remainder of the recommendation.

Correctional Facilities Study. The Department requested \$0.5 million from Rhode Island Capital Plan funds for the current fiscal year to examine all inmate classifications and facility building designs to ensure that inmate populations are housed in the most appropriate, safe, secure, and cost effective facility. This is \$250,000 more than the approved plan, based on bid proposals received. The Department also programmed the project for FY 2018, one year later than the approved plan. *The Governor recommended \$1.1 million for FY 2018, \$0.6 million more than requested based on the final cost of the contract. It should be noted that the Governor's FY 2019 recommended budget includes overtime savings of \$1.5 million assuming that this study will produce cost savings that can be implemented immediately.*

The Governor subsequently requested an amendment to add \$0.3 million for FY 2018; however, it appears this funding is not necessary. The Assembly provided only the \$250,000 consistent with the FY 2018 appropriation as the Department of Administration authorized the project to move forward without the funding to support it.

General Renovations Maximum. The Department requested total project costs of \$7.8 million from Rhode Island Capital Plan funds to renovate the maximum security facility, consistent with the approved plan. The project includes improvements to the shower exhaust system, steam pipes, and laundry area. Other components include the rehabilitation of the yard area as well as replacement of the roof and upgrades throughout the facility. *The Governor recommended funding as requested.* **The Assembly concurred.**

Dix Building Renovations. The Department requested \$4.7 million from Rhode Island Capital Plan funds for renovations to the Dix building, including \$1.3 million for the current year and \$0.9 million for FY 2019 through FY 2020. This project includes completing the office space remodeling, renovating the heating,

ventilation, and air conditioning system, and expanding the parking lot. Adjusting for a reporting issue with pre-FY 2018 expenditures, the request totals \$7.6 million, consistent with the approved plan. *The Governor recommended funding as requested.* The Assembly shifted \$1.0 million of FY 2018 funding to FY 2019 and FY 2020 with \$500,000 each year based on architectural and engineering work taking longer than originally anticipated.

Gloria McDonald Renovations. The Department requested total project costs of \$3.5 million from Rhode Island Capital Plan funds, including \$150,000 in the current year to complete additional parking at the rear of the Gloria McDonald facility. Adjusting for a reporting error on pre-FY 2018 expenditures, the request totals \$6.6 million; this is consistent with the approved plan, though delayed by one year. *The Governor recommended funding as requested.*

The Governor subsequently requested an amendment to remove all funding for FY 2018 as no expenditures are planned. **The Assembly concurred.**

Data and Telecommunication Upgrades. The Department requested \$3.2 million from the Information Technology Investment Fund for a new data and telecommunication upgrades project. The request includes \$2.2 million in the current fiscal year for a feasibility study for a project to build a central distribution warehouse inventory system, create an electronic medical records system and replace the probation and parole case management system. The request also includes \$1.0 million in FY 2019 to replace the inmate facility tracking system and upgrade older computer software. It is unlikely that the Department would receive approval in time to spend all of the requested funds during the current fiscal year. *The Governor did not recommend funding for this project.* The Assembly concurred.

Judicial Department

Projects	Status	5	Year Total	Project Total			
Judicial Complexes Asset Protection	Revised	\$	4,950,000	\$	13,749,069		
Judicial Complexes - HVAC	Revised		5,000,000		12,262,000		
Licht Judicial Complex Restoration	Revised		3,750,000		6,500,000		
Garrahy Courtroom Restoration	Revised		1,000,000		1,000,000		
Murray Courtroom Restoration	Revised		700,000		700,000		
Licht Chillers Replacement	Ongoing		1,200,000		1,200,000		
Noel Shelled Courtroom Build Out	Ongoing		3,939,066		10,000,000		
Licht Window/Exterior Restoration	Ongoing		800,000		1,300,000		
Total		\$	21,339,066	\$	46,711,069		
Sources of Funds							
Rhode Island Capital Funds		\$	21,339,066	\$	46,711,069		
Total		\$	21,339,066	\$	46,711,069		

Summary. The Judiciary requested capital project expenditures totaling \$58.2 million, which is \$15.7 million more than the approved capital plan. The request programs \$29.0 million to be spent in the FY 2019 through FY 2023 period, and includes ten projects. *The Governor recommended total project costs of \$46.7 million for eight projects. The recommendation includes \$9.2 million less in the five-year period, which reflects the exclusion of the Fan Coil Unit Replacement and Fogarty Building Restoration projects and adjustments to other projects. The Assembly made adjustments to the Noel project schedule and concurred with the remainder of the recommendation.*

Judicial Complexes Asset Protection. The Judiciary requested \$5.9 million from Rhode Island Capital Plan funds for the FY 2019 through FY 2023 period and \$1.0 million for FY 2018 for asset protection projects. The total request of \$14.7 million is \$1.9 million more than the approved plan. This includes an additional \$0.2 million each year in FY 2019 through FY 2022 reflective of the amounts requested by the Judiciary last year and the addition of funding for FY 2023. The Judiciary's asset protection projects planned through FY 2023 include security upgrades, courtroom restoration, fire suppression and alarm system upgrades, interior refurbishments to public areas and office spaces, cellblock upgrades, and elevator upgrades. Approved five-year funding is designed to be flexible for changing priorities without increases in any given year.

The Governor recommended total project costs of \$13.7 million, \$0.9 million less than requested and \$1.0 million more than the approved plan to reflect an additional year of funding. **The Assembly concurred.**

Judicial Complexes - HVAC. The Judiciary requested \$11.0 million from Rhode Island Capital Plan funds for the FY 2019 through FY 2023 period and \$0.9 million for FY 2018 for the replacement and/or restoration and/or cleaning of the heating, ventilation and air conditioning systems for all judicial complexes including Licht, Garrahy, Murray, McGrath, Kent, Traffic Tribunal and Fogarty Judicial Annex. Work includes water pump and boiler installations and the replacement of water lines, exhaust fans, air handlers, baseboard control valves, the variable air volume box and the domestic water system.

The total request of \$18.3 million is \$8.0 million more than the approved plan, of which \$5.0 million reflects two additional years of funding. The remaining change includes \$3.0 million more to expand planned work

in FY 2019 through FY 2021. *The Governor recommended total project costs of \$12.3 million, \$6.0 million less than requested and \$2.0 million more than the approved plan to reflect two additional years of funding.* **The Assembly concurred.**

Licht Judicial Complex Restoration. The Judiciary requested \$6.5 million from Rhode Island Capital Plan funds for the restoration of the Licht Judicial Complex. Restoration projects include plaster repair, courtroom benches, carpet replacement, and repainting of the courthouse interior. Other projects include woodwork and ornamental plaster restoration, repairs to the Courthouse's outside doors at the Benefit Street entrance, and fixing the outdoor floor at the North Main Street entrance. The request is \$0.8 million more than the approved plan to reflect funding for one additional year, during which the Judiciary expects to complete additional courtrooms. *The Governor recommended funding as requested.* The Assembly concurred.

Garrahy Courtroom Restoration. The Judiciary requested \$1.7 million from Rhode Island Capital Plan funds for a project to restore the Garrahy Judicial Complex. Restoration projects include replacing courtroom seating and benches, sealing and repainting the walls, carpet replacement, and woodwork refinishing. The request is \$1.2 million more than the approved plan, which includes funding to complete a total of eight courtrooms in FY 2021 and FY 2022. Funding is programmed in FY 2019 through the post-FY 2023 period, and the Judiciary estimates that it can complete work in four to five courtrooms in each of those years, a total of 27 at an average cost of \$62,500 per courtroom. The Judiciary requested to accelerate the project timeline by two years; it noted that the courtrooms have fallen into disrepair and the accelerated timeline will extend the life expectancy of the building. *The Governor recommended \$1.0 million, \$0.7 million less than requested. The funding includes \$0.3 million in FY 2022 and \$0.8 million in FY 2023.* **The Assembly concurred.**

Murray Courtroom Restoration. The Judiciary requested \$0.7 million from Rhode Island Capital Plan funds to restore the Murray Judicial Complex, consistent with the approved plan amount. Restoration projects include replacing courtroom seating and benches, sealing and repainting the walls, carpet replacement, and woodwork and ornamental plaster restoration. The Judiciary requested to accelerate the project timeline by two years, with the work to be completed in FY 2019 and FY 2020. It noted that the courtrooms have fallen into disrepair, and the accelerated timeline will extend the life expectancy of the building. *The Governor recommended total funding as requested, but shifted the funding to FY 2021 and FY 2022 consistent with the approved plan.* **The Assembly concurred.**

Licht Chillers Replacement. Consistent with the approved plan, the Judiciary requested \$1.2 million from Rhode Island Capital Plan funds to replace the chillers at the Licht Judicial Complex in FY 2019 and FY 2020. The current chiller systems are approximately 30 years old, five years beyond their useful life. The Judiciary further indicated that it will replace two chillers at the same time to achieve efficiencies and avoid changing the piping system twice. It further noted that the condition of the chillers continues to worsen and have cost approximately \$150,000 from general revenues to repair over the last two fiscal years. *The Governor recommended total funding as requested, but shifted the funding to FY 2020 and FY 2021 based on overall capital priorities and availability of Rhode Island Capital Plan funds.* **The Assembly concurred.**

Noel Shelled Courtroom Build Out. Consistent with the approved plan, the Judiciary requested \$10.0 million from Rhode Island Capital Plan funds to build out the shelled courtrooms and administrative space at the Noel Judicial Complex to relieve overcrowding at the Garrahy Judicial Complex. The request also includes funding for the construction of a new parking lot to accommodate the need for additional parking for the added courtrooms. The Judiciary expects to complete the project in FY 2019. *The Governor recommended total funding as requested and assumes the project will be completed in FY 2019.* The Assembly shifted \$1.6 million from FY 2018 to FY 2019 to reflect that the project is behind schedule. The Judiciary indicates it still expects to complete the project in FY 2019.

Licht Window/Exterior Restoration. Consistent with the approved plan, the Judiciary requested \$1.3 million from Rhode Island Capital Plan funds to restore the exterior of the Licht Judicial Complex in FY 2018 and FY 2019. This project includes exterior pointing, painting and window replacements. Exterior pointing is being requested to prevent water from getting behind the brick facades and into the metal and wood frames. The Judiciary noted that delaying the project may result in the need for additional pointing and other masonry work throughout the building. *The Governor recommended funding as requested*. **The Assembly concurred.**

Fan Coil Unit Replacements. The Judiciary requested \$3.6 million from Rhode Island Capital Plan funds for a new project to replace the fan coil units at the Licht and Murray judicial complexes and the Fogarty Judicial Annex. In previous years, this work has been included as part of the HVAC project, but the Judiciary has separated it based on cost and scheduling priorities. The Judiciary requested \$3.7 million for this project last year, but the project was not included in the Governor's recommendation or the approved plan. The agency indicated the project costs are the same as when requested last year, but it inadvertently requested \$0.1 million less. The current fan coil units are approximately 30 years old, five years beyond their useful life. The Judiciary further noted that the new fan coil units will be more efficient than the current antiquated units, resulting in energy savings. *The Governor's recommendation did not include the project*. **The Assembly concurred.**

Fogarty Building Restoration. The Judiciary requested \$0.2 million from Rhode Island Capital Plan funds for a new project to restore the John E. Fogarty Building in FY 2019. The work includes \$0.1 million for restoration and preservation of the hemispherical dome and lantern and \$0.1 million for window repairs. The Judiciary noted that the building is 160 years old, was listed in the National Register of Historic Places in 1972, and was purchased by the State of Rhode Island in 1990 to expand the operations of Superior Court. *The Governor's recommendation did not include the project.* **The Assembly concurred.**

Projects	Status	5	Year Total	Project Total			
Middletown Armory	New	\$	2,707,000	\$	3,642,000		
Joint Force Headquarters Building	Revised		18,906,152		32,440,860		
Military Staff Asset Protection	Revised		8,773,750		23,288,542		
Quonset Air National Guard Facilities	Revised		64,141,000		145,921,000		
Bristol Readiness Center	Ongoing		125,000		125,000		
Armory of Mounted Commands Rehabilitation	Ongoing		960,000		9,021,728		
Benefit Street Arsenal Rehabilitation	Ongoing		-		697,657		
Total		\$	95,612,902	\$	215,136,787		
Sources of Funds							
Federal Funds		\$	81,921,750	\$	190,957,761		
Rhode Island Capital Funds			13,691,152		24,179,026		
Total		\$	95,612,902	\$	215,136,787		

Military Staff

Summary. The Military Staff submitted a capital budget totaling \$222.3 million for eight projects. The request includes \$93.4 million for the FY 2019 through FY 2023 period, including \$83.7 million from federal funds and \$9.7 million from Rhode Island Capital Plan funds. *The Governor recommended* \$214.7 million, including \$90.3 million in the five-year period. The total project cost is \$7.5 million less than requested, which primarily reflects revisions to asset protection projects. The Assembly adjusted the Middletown Armory and Asset Protection projects consistent with the Governor's requested amendments, made adjustments to several projects based on revised schedules, and concurred with the remainder of the original recommendation.

Middletown Armory. The Military Staff requested \$2.9 million from federal funds for FY 2018 and FY 2019 for a new project to construct 13,540 square feet of additional armory and storage space at the Middletown Armory. The Military Staff indicated that the current facility lacks the necessary training, administrative, and storage space to adequately conduct its operations. This project is contingent upon the Department of Transportation transferring control of over six acres of land located at the Newport State Airport adjacent to the Middletown Armory. This proposed transfer is the subject of ongoing negotiations that include the Department of Administration; it would have to be approved by the Federal Aviation Administration and the Rhode Island Airport Corporation. This suggests the requested timeline may need revision. *The Governor recommended funding as requested. She subsequently requested an amendment to add \$700,000 from Rhode Island Capital Plan funds in FY 2018 to compensate the Airport Corporation for the value of the long-term lease consistent with Federal Aviation Administration guidance.* The Assembly concurred with the amended recommendation.

Joint Force Headquarters Building. The Military Staff requested \$32.4 million from all funds to build a new joint force headquarters at Camp Fogarty in East Greenwich, including \$21.7 million from federal National Guard Bureau funds and \$10.7 million from Rhode Island Capital Plan funds. The request is consistent with the approved plan amount but shifted \$0.5 million from FY 2019 to FY 2018. The project schedule was also altered last year during the FY 2018 budget cycle. The federally owned land is already occupied by the Military Staff and additional land does not need to be purchased. The Military Staff indicated that the scattered locations of the Rhode Island National Guard posts adversely impact the command's ability to mobilize during emergencies. A portion of the operation of the current headquarters

would be transferred to the Rhode Island Emergency Management Agency. *The Governor recommended total funding as requested but did not shift \$0.5 million from FY 2019 to FY 2018.* The Assembly shifted \$4.2 million of FY 2018 funding to later years, with \$2.4 million for FY 2019 and \$1.8 million for FY 2020 based on delays in the project.

Military Staff Asset Protection. The Military Staff requested \$31.1 million from all funds for asset protection projects, including \$11.5 million from Rhode Island Capital Plan funds and \$19.6 million from federal funds. The agency has identified 19 distinct asset protection projects, including repairs and upgrades to roofs, windows, and heating, ventilation and air conditioning systems. The request is \$8.9 million more than the approved plan. This includes \$3.0 million more to reflect updated costs for current and planned work and the addition of \$6.0 million for FY 2023 and beyond. The requested changes include \$0.8 million more for FY 2018, \$1.3 million more for FY 2019, \$0.5 million less for FY 2020, \$0.1 million less for FY 2021, and \$1.0 million more for FY 2022. Approved five-year funding is designed to be flexible for changing priorities without increases in any given year.

The Governor recommended total project costs of \$23.6 million, including \$16.1 million from federal funds and \$7.5 million from Rhode Island Capital Plan funds. She included \$3.8 million in FY 2018 and \$8.8 million in the five-year period. This is \$7.4 million less than requested and reflects revised project estimates, updated state matching fund calculations ranging from 10.0 percent to 75.0 percent, and the exclusion of funding for the post-FY 2023 period.

The Governor subsequently requested an amendment to reduce Rhode Island Capital Plan funds by \$0.3 million in FY 2018 based on projected expenditures. The Assembly concurred with the amended recommendation.

Quonset Air National Guard Facilities. The Military Staff requested \$145.9 million for various projects at the Quonset Air National Guard base, which are funded solely from federal National Guard Bureau funds. Some of the larger projects include construction of a new Wing Headquarters and 282nd Combat Communications Squadron facility, renovations and repairs to base supply and vehicle maintenance buildings, additional construction work and repairs to the base fire and crash rescue station, replacement of the security fence, and upgrades to the Quonset airfield instrument landing system. The request is \$26.6 million more than the approved plan based on updated funding estimates, including \$17.8 million less for FY 2018 through FY 2020, and \$44.4 million more for FY 2021 through FY 2023. *The Governor recommended funding as requested*. **The Assembly concurred**.

Bristol Readiness Center. Consistent with the approved plan, the Military Staff requested \$125,000 from Rhode Island Capital Plan funds for FY 2018 for a feasibility study and environmental assessment. The project includes renovation of an existing site and construction of a new armory facility in Bristol that will meet all updated federal requirements and is capable of supporting two Rhode Island National Guard units and a field maintenance shop. The existing West Bay armories and field shop do not meet the standards or needs of the National Guard. The construction of the facility will be 100 percent federally funded. *The Governor recommended funding as requested*. **The Assembly shifted the \$125,000 from FY 2018 to FY 2019 based on delays in the project**.

Armory of Mounted Commands Rehabilitation. Consistent with the approved plan, the Military Staff requested a total of \$9.0 million for the rehabilitation of the Armory of Mounted Commands building, including \$4.3 million from federal sources and \$4.7 million from Rhode Island Capital Plan funds. Individual components include heating, ventilation and air conditioning systems upgrades, elevator installation, roof replacement and parking lot paving. The Military Staff expects to complete the project in FY 2018. *The Governor recommended funding as requested.* The Assembly shifted \$960,000 of FY 2018 funding to later years, with \$700,000 for FY 2019 and \$260,000 for FY 2020 based on several delays in the project.

Benefit Street Arsenal Rehabilitation. Consistent with the approved plan, the Military Staff requested a total of \$0.7 million from Rhode Island Capital Plan funds to complete the rehabilitation of the Benefit Street Armory. Funds were used for exterior masonry work, painting, window and shutter repair, interior electrical, water damage repair, fire alarm and sprinkler installation and emergency egress. The approved plan assumes the project would be completed in FY 2017; the Military Staff noted the final invoice of \$12,613 was paid in September 2017. *The Governor concurred.* **The Assembly concurred.**

Burrillville Regional Training Institute. Consistent with the approved plan, the Military Staff requested \$44,500 from Rhode Island Capital Plan funds for planning costs related to a new Regional Training Institute to be located on 133 acres of land in Burrillville. The facility will provide sufficient space to train soldiers on the essential skills of land navigation, map and compass reading and will consist of administration, general instruction, dining and individual sleeping quarters. The requested amount includes \$22,350 spent for a wetland survey and environmental work and \$22,150 in FY 2018 for the execution of a limited site master plan that would better determine the scope and use of the site. The Military Staff subsequently indicated that this project has been closed out. *The Governor's plan did not include the project, as the current project is not moving forward.* The Assembly concurred.

Projects	Status	5	Year Total	Project Total		
Emergency Management Building	Revised	\$	-	\$	189,750	
RI Statewide Communications System Network	Revised		5,983,242		9,972,071	
Total		\$	5,983,242	\$	10,161,821	
Sources of Funds						
Federal Funds		\$	1,500,000	\$	2,500,000	
Rhode Island Capital Funds			4,483,242		7,661,821	
Total		\$	5,983,242	\$	10,161,821	

Rhode Island Emergency Management Agency

Summary. The Emergency Management Agency's capital plan includes two projects totaling \$18.3 million, of which \$14.0 million would be spent in the FY 2019 through FY 2023 period. Both projects have been revised from the approved plan. *The Governor recommended \$10.2 million with \$6.0 million to be spent in the FY 2019 through FY 2023 period and \$2.2 million for FY 2018.* **The Assembly concurred.**

Emergency Management Building. The Emergency Management Agency requested \$8.3 million, including \$7.2 million from Rhode Island Capital Plan funds and \$1.1 million from federal funds to refurbish a state-owned building on Colorado Avenue in Warwick for its use. The funding would also be utilized to construct a steel-framed building to store vehicles and equipment. The Agency requested \$0.3 million in FY 2018 for a feasibility study concerning the building, including \$0.2 million from Rhode Island Capital Plan funds included in the approved plan and an additional \$0.1 million of funding available from the Federal Emergency Management Agency for this purpose. The remaining \$8.0 million is programmed in FY 2019. The approved plan still assumes a portion of the operation of the current headquarters would be transferred to the Agency once the Rhode Island National Guard moves its personnel to a new Joint Force Headquarters building, funding for which is included in the Military Staff's capital request.

The Governor recommended \$0.2 million from Rhode Island Capital Plan funds for the feasibility study in FY 2018. The capital recommendation did not include the requested federal funds; however, information in the Budget Office documents suggests the Agency's FY 2019 operating budget includes federal funding to be utilized for this project. The Assembly concurred.

Rhode Island Statewide Communications Network. Consistent with the approved plan, the Agency requested \$10.0 million, including \$2.5 million from federal funds and \$7.5 million from Rhode Island Capital Plan funds for maintenance and improvements to the Rhode Island Statewide Communications Network through FY 2021. The request reflects proposed upgrades to the Network and excludes the general revenues for the operations contract. *The Governor recommended funding as requested.* **The Assembly concurred.**

Projects	Status	5	Year Total	Project Total		
State Police Facilities Master Plan	New	\$	100,000	\$	300,000	
Training Academy Upgrades	Revised		500,000		1,027,268	
Administrative Support Building Renovation	Ongoing		500,000		500,000	
Asset Protection (Headquarters)	Ongoing		1,250,000		2,200,000	
Secure Vehicle Garage	Ongoing		-		986,115	
State Fire Training Academy	Ongoing		-		10,725,000	
Total		\$	2,350,000	\$	15,738,383	
Sources of Funds						
Federal Funds		\$	-	\$	986,115	
General Obligation Bonds			-		6,400,000	
Rhode Island Capital Funds			2,350,000		8,352,268	
Total		\$	2,350,000	\$	15,738,383	

Department of Public Safety

Summary. The Department requested capital expenditures of \$44.1 million for 11 projects, including \$18.5 million during the FY 2019 through FY 2023 period. The request is \$20.9 million more than the approved plan nearly all from Rhode Island Capital Plan funds for five new projects. *The Governor recommended \$2.5 million from Rhode Island Capital Plan funds during the five-year period for seven projects; two are new.* **The Assembly concurred, with the exception of the \$0.1 million for the Radio Bureau new project.**

State Police Facilities Master Plan. In addition to its headquarters in Scituate, the State Police has several facilities throughout the state. This includes the training academy and barracks in Lincoln and Richmond. Funding for a master plan was not included in the Department's request. *The Governor recommended a total of \$0.3 million from Rhode Island Capital Plan funds, including \$0.2 million in FY 2018 and \$0.1 million in FY 2019 to determine the building needs of the agency and its personnel.* **The Assembly concurred.**

Training Academy Upgrades. The Department requested \$0.6 million from Rhode Island Capital Plan funds to upgrade the Training Academy's firing range, which the Department indicated was last renovated in 1999. Funding would also be used to renovate the gym and replace equipment for the obstacle course. The FY 2018 approved plan appropriated \$0.1 million for FY 2018 and \$0.5 million for FY 2019. *The Governor recommended a total project cost of \$1.0 million, \$0.4 million more than the approved plan. This includes \$0.5 million in FY 2018 to renovate the facility before the start of the next training class.* **The Assembly concurred.**

Administrative Support Building Renovation. The Department requested \$0.6 million from Rhode Island Capital Plan funds, including \$100,000 in FY 2019 and \$500,000 in FY 2020 to renovate the building that previously served as the Scituate barracks and as office space for the Department's administrative support. The Department indicated that the 18th Century building needs a new heating, ventilation and air conditioning system as well as electrical upgrades, exterior siding, and trim replacement. The request differs from the approved plan in that it is \$0.1 million more and advances the project two years earlier. The feasibility study will provide a much more accurate assessment and cost estimate as the total project cost will likely increase. *The Governor recommended funding consistent with the approved plan, which*

includes Rhode Island Capital Plan funds of \$250,000 each in FY 2021 and FY 2022. The Assembly concurred.

Asset Protection (Headquarters). Consistent with the approved plan, the Department requested total funding of \$2.0 million from Rhode Island Capital Plan funds for asset protection projects. Funding is programmed as \$250,000 annually through FY 2022. *The Governor concurred and added \$250,000 for FY 2023.* **The Assembly concurred.**

Secure Vehicle Garage. The FY 2018 approved plan included a total of \$1.2 million from federal forfeitures for the purchase and installation of a prefabricated secure garage to be located at the headquarters facility complex in North Scituate. The Department reported that its specialized vehicle fleet had outgrown its current storage site in the State Police supply building and that it would likely outgrow a garage of the approved size within a relatively short time-frame. The Department's request did not include funding for this as the project was expected to be completed by the end of FY 2017. *The Governor included \$61,507 from Google settlement funds in FY 2018 to make accommodations for an armored vehicle that the State Police will purchase.* The Assembly concurred.

State Fire Training Academy. The Department requested \$0.5 million from Rhode Island Capital Plan funds for FY 2018 to complete construction of the state Fire Training Academy. The academy project is requested in three phases. Funds will be used in FY 2018 to complete the third phase, which includes construction of a 4,000-square foot cold storage building as an addition to the existing fire academy. The facility will be used to house trailers, firetrucks and other diesel equipment that the Academy uses for training, which are currently stored outside.

Phase I was funded from general obligation bond proceeds and completed in December 2011. Phase II of the project includes construction of a new classroom and administration building, the construction of an additional garage bay, and the installation of an electrified fence and back-up generators. The project also includes new office space for the State Fire Marshal, to be located at the site of the Academy. *The Governor recommended funding as requested*. **The Assembly concurred**.

Hope Valley Barracks. The Department requested \$6.2 million from Rhode Island Capital Plan funds for the construction of a new Hope Valley Barracks, which is \$6.0 million more than the approved plan. The proposed barracks will be a two story, colonial style structure measuring approximately 11,000 square feet, more than double the size of the existing facility, with sally ports, secure entryways, three-bay garages, gyms, shower facilities and locker rooms, and secure prisoner holding and processing areas. The FY 2018 approved plan included \$0.2 million for a feasibility study regarding the construction of a new barracks or renovating an existing barracks. Previously, the project was included with a general barrack renovations project for Hope Valley and Wickford, but the Department's request has separated them as stand-alone projects.

The Governor did not recommend funding this project. She also excluded previously approved funds for the feasibility study and recommended funding for a master plan. **The Assembly concurred.**

Information Technology Projects. The Department requested total project costs of \$2.4 million from the Information Technology Investment Fund for a new project to purchase information technology hardware and software for the State Police. The request assumes use of \$0.9 million in FY 2019 and \$0.8 million each in FY 2020 through FY 2021. Projects include the purchase of mobile radios, cruiser laptops and fingerprint machines to bring the State Police's information technology hardware up-to-date. It should be noted that the Mobile Portable Radio Replacement and Fingerprint Equipment project was included in the Department's FY 2018 budget request; neither the Governor nor the Assembly included the project.

The Governor did not recommend funding this project. She did recommend \$258,850 from general revenues in FY 2018 to replace switches and a router at the State Police headquarters and \$1.1 million in FY 2019 from Google settlement funds for various information technology upgrades. The Assembly concurred.

Lincoln Woods Barracks Renovation. Consistent with the approved plan, the Department requested total project costs of \$7.4 million from all funds for renovations to the State Police Lincoln Barracks. Requested sources include \$0.1 million from federal funds, \$3.4 million from Rhode Island Capital Plan funds and \$3.8 million from restricted receipts available through forfeiture funds from Google, Inc. The project is intended to provide the Division of State Police with a modern facility with administrative space, detective space, male and female locker rooms, a secure entryway and prisoner holding area, a sally port, and Americans with Disabilities Act accessible facilities. The final \$0.5 million in funding is programmed for FY 2018. *This project has been completed; the Governor did not recommend funding.* **The Assembly concurred.**

Portsmouth Barracks. The Department requested \$6.0 million from Rhode Island Capital Plan funds for a new project aimed at the improvement and renovation of the Portsmouth Barracks, which has been closed since 2015. Upgrades to the barrack would include electrical, heating, ventilation, air conditioning, mechanical, plumbing, and structural. The Department indicated there is urgency to renovate the Portsmouth Barracks to accommodate detectives from the State Police Gaming Enforcement Unit who will be needed for the new Tiverton Casino, under construction. Funding is programmed for FY 2018. *The Governor did not recommend this project.* The Assembly concurred.

Radio Bureau and Three Bay Garage Renovation. The Department requested \$450,000 from Rhode Island Capital Plan funds, including \$0.1 million in FY 2019 to conduct a feasibility study and \$350,000 in FY 2020 for renovations to the Radio Bureau building and attached garage, located at the headquarters facility in North Scituate. This includes \$0.4 million for replacing the siding and roofs, installing flooring, constructing an Americans with Disabilities Act compliant bathroom, replacing windows, and installing new heating and cooling systems. It should be noted that the Department included this project in its FY 2016, FY 2017, and FY 2018 capital budget requests; neither the Governor nor the Assembly provided funding. *The Governor recommended \$0.1 million for the feasibility study*. **The Assembly did not recommend separate funding for this study, as the master plan will encompass the requested work.**

Rhode Island State Police Headquarters Annex Building. The Department requested \$1.7 million from Rhode Island Capital Plan funds for a new roof repairs project at the State Police headquarters building and renovation of the annex building. Renovations would include roof reconstruction, three work stations, HVAC, electrical upgrades, and Americans with Disabilities Act compliance related renovations. Funding is programmed for FY 2019. The State Police headquarters building was completed in FY 2011. *The Governor did not recommend funding this project.* The Assembly concurred.

Wickford Barracks. The Department requested \$6.0 million from Rhode Island Capital Plan funds for a new project to replace the Wickford Barracks. The proposed barracks will be a two story, colonial style structure measuring approximately 11,000 square feet, more than double the size of the existing facility, with sally ports, secure entryways, three-bay garages, gyms, male and female shower facilities and locker rooms, and secure prisoner holding and processing areas. The approved plan includes \$0.2 million for a feasibility study regarding the construction of a new barracks or renovating an existing barracks. Previously, the project was considered as a general barrack renovations project for Hope Valley and Wickford, but the Department's request separates each as stand-alone projects. *The Governor did not recommend funding this project. She also excluded previously approved funds for the feasibility study and recommende funding for a master plan.* The Assembly concurred.

Coastal Resiliency and Public Access Projects New \$ 4,000,000 \$ 5,000,000 Dredging - Downtown Providence Rivers New 7,000,000 7,000,000 Wastewater Treatment Facility Resiliency Improvements New 4,000,000 5,000,000 Brownfields Remeditation Revised 8,000,000 14,000,000 5,000,000 Drawnfields Remeditation Revised 6,500,000 14,000,000 9,500,000 Drank Repair Revised 1,200,000 4,112,947 Local Land Acquisition Grants Revised 11,000,000 19,000,000 Local Recreation Development Grants Revised 11,000,000 15,000,000 S400,000 15,000,000 State Bikeway Development Revised 11,750,000 55,308,659 Blackstone Valley Park Improvements Ongoing 718,253 718,253 718,253 Fort Adams Sailing Improvements Ongoing 1,000,000 3,000,000 Fort Adams Sailing Improvements Ongoing 3,200,000 1,573,395 Fis and Wildlife Maintenance Facility Ongoing - 13,238,607 Galilee Piers Ongoing - <	Projects	Status	5	Year Total	Pı	oject Total
Wastewater Treatment Facility Resiliency New 4,000,000 5,000,000 Brownfields Remeditation Revised 8,000,000 14,000,000 Dams Repair Revised 8,000,000 9,500,000 Farmland Development Rights Acquisition Revised 4,000,000 9,500,000 Fort Adams Trust/Rehabilitation Revised 1,200,000 4,112,947 Local Land Acquisition Grants Revised 5,000,000 19,500,000 Marine Infrastructure/Pier Development Revised 13,000,000 15,000,000 State Bikeway Development Revised 13,000,000 15,000,000 State Recreation Facilities Improvements Ongoing 250,000 1,153,730 Fish and Wildlife Maintenance Facility Ongoing 1,173,000 3,000,000 Food Prevention Ongoing - 13,233,607 Galiee Piers Ongoing - 13,233,607 Galiee Piers Ongoing - 3,200,000 Natargansett Bay and Watershed Restoration Ongoing - 1,674,259 Reviseed Ongoing	Coastal Resiliency and Public Access Projects	New	\$	4,000,000	\$	5,000,000
Improvements New 4,000,000 5,000,000 Brownfields Remeditation Revised 8,000,000 14,000,000 Dams Repair Revised 6,500,000 10,173,548 Farmland Development Rights Acquisition Revised 4,000,000 9,500,000 Fort Adams Trust/Rehabilitation Revised 1,200,000 4,112,947 Local Land Acquisition Grants Revised 5,000,000 19,500,000 Marine Infrastructure/Pier Development Revised 13,000,000 15,000,000 State Bikeway Development Grants Revised 13,000,000 15,000,000 State Revised 13,000,000 15,000,000 55,308,659 Blackstone Valley Park Improvements Revised 13,000,000 1,53,730 Fish and Wildlife Maintenance Facility Ongoing 1,82,53 718,253 Flood Prevention Ongoing 3,000,000 5,000,000 Intitoric State Park Development Program Ongoing 3,000,000 5,573,955 Newport Piers/Building Project Ongoing 1,674,259 Nocky Point Master Plan and Implem	Dredging - Downtown Providence Rivers	New		7,000,000		7,000,000
Brownfields Remeditation Revised 8,000,000 14,000,000 Dams Repair Revised 6,500,000 10,173,548 Farmland Development Rights Acquisition Revised 4,000,000 9,500,000 Fort Adams Trust/Rehabilitation Revised 1,200,000 4,112,947 Local Land Acquisition Grants Revised 5,000,000 19,500,000 Marine Infrastructure/Pier Development Revised 5,250,000 5,800,000 State Bikeway Development Revised 13,000,000 15,500,000 State Recreation Facilities Improvements Revised 11,750,000 55,308,659 Blackstone Valley Park Improvements Ongoing 718,253 718,253 Fload Prevention Ongoing 1,73,000 3,000,000 Fort Adams Salling Improvements Ongoing - 3,228,607 Galilee Piers Ongoing - 3,200,000 Natragansett Bay and Watershed Restoration Ongoing - 3,200,000 Natragansett Bay and Watershed Restoration Ongoing - 1,674,259 Newport Piers	Wastewater Treatment Facility Resiliency					
Dams Repair Revised 6,500,000 10,173,548 Farmland Development Rights Acquisition Revised 4,000,000 9,500,000 Fort Adams Trust/Rehabilitation Revised 1,200,000 4,112,947 Local Land Acquisition Grants Revised 5,000,000 19,000,000 Marine Infrastructure/Pier Development Grants Revised 11,000,000 19,000,000 Marine Infrastructure/Pier Development Revised 13,000,000 15,000,000 State Bikeway Development Revised 11,750,000 55,308,659 Blackstone Valley Park Improvements Ongoing 250,000 1,153,730 Fish and Wildlife Maintenance Facility Ongoing 1,000,000 3,000,000 Fort Adams Sailing Improvements Ongoing - 13,238,607 Galilee Piers Ongoing - 3,200,000 14,340,653 Historic State Park Development Program Ongoing - 3,200,000 Naragansett Bay and Watershed Restoration Ongoing - 1,674,259 Newport Piers/Building Project Ongoing - 13,95	Improvements	New		4,000,000		5,000,000
Farmland Development Rights Acquisition Revised 4,000,000 9,500,000 Fort Adams Trust/Rehabilitation Revised 1,200,000 4,112,947 Local Land Acquisition Grants Revised 5,000,000 19,000,000 Marine Infrastructure/Pier Development Revised 5,250,000 5,800,000 State Bikeway Development Revised 13,000,000 15,000,000 State Bikeway Development Revised 11,750,000 55,308,659 Blackstone Valley Park Improvements Revised 11,750,000 55,308,659 Blackstone Valley Park Improvements Ongoing 11,82,53 718,253 Flood Prevention Ongoing 1,23,607 Galilee Piers 0100,000 3,000,000 Fort Adams Sailing Improvements Ongoing 3,000,000 12,500,000 17,340,653 Historic State Park Development Program Ongoing 3,000,000 12,500,000 Natragansett Bay and Watershed Restoration Ongoing -1,674,259 Newport Piers/Building Project Ongoing -1,674,259 Newport Piers/Building Project Ongoing -0,000,000 3,000,000 2,600,000 Reseres/Buildin	Brownfields Remeditation	Revised		8,000,000		14,000,000
Fort Adams Trust/Rehabilitation Revised 1,200,000 4,112,947 Local Land Acquisition Grants Revised 5,000,000 19,000,000 Local Recreation Development Grants Revised 11,000,000 19,000,000 Marine Infrastructure/Pier Development Revised 13,000,000 15,000,000 State Bikeway Development Revised 11,750,000 55,308,659 Blackstone Valley Park Improvements Revised 11,750,000 55,308,659 Blackstone Valley Park Improvements Ongoing 118,253 718,253 Flood Prevention Ongoing 1,000,000 3,000,000 Fort Adams Sailing Improvements Ongoing 5,350,000 17,340,653 Historic State Park Development Program Ongoing 3,000,000 5,000,000 Narragansett Bay and Watershed Restoration Ongoing 1,000,000 5,573,955 Newport Piers/Building Project Ongoing 1,074,259 8,000,000 Rocky Point Master Plan and Implementation Ongoing 1,674,259 8,000,000 Roger Williams Park Ongoing 9,000,000	Dams Repair	Revised		6,500,000		10,173,548
Local Land Acquisition Grants Revised 5,000,000 19,000,000 Local Recreation Development Grants Revised 11,000,000 19,500,000 Marine Infrastructure/Pier Development Revised 13,000,000 15,000,000 State Bikeway Development Revised 13,000,000 15,000,000 State Recreation Facilities Improvements Revised 11,750,000 55,308,659 Blackstone Valley Park Improvements Ongoing 250,000 1,153,730 Fish and Wildlife Maintenance Facility Ongoing 1,000,000 3,000,000 Fort Adams Sailing Improvements Ongoing - 13,238,607 Galilee Piers Ongoing 3,000,000 5,000,000 Instoric State Park Development Program Ongoing - 3,200,000 Natragansett Bay and Watershed Restoration Ongoing 1,000,000 5,533,950,000 15,573,955 Newport Piers/Building Project Ongoing - 16,74,259 Nocky Point Master Plan and Implementation Ongoing - 13,950,000 State Building Demolition Ongoing 2	Farmland Development Rights Acquisition	Revised		4,000,000		9,500,000
Local Recreation Development Grants Revised 11,000,000 19,500,000 Marine Infrastructure/Pier Development Revised 5,250,000 5,800,000 State Bikeway Development Revised 13,000,000 15,000,000 State Recreation Facilities Improvements Revised 11,750,000 55,308,659 Blackstone Valley Park Improvements Ongoing 250,000 1,153,730 Fish and Wildlife Maintenance Facility Ongoing 1,000,000 3,000,000 Fort Adams Sailing Improvements Ongoing - 13,238,607 Galilee Piers Ongoing 5,350,000 17,340,653 Historic State Park Development Program Ongoing 3,000,000 5,000,000 Narragansett Bay and Watershed Restoration Ongoing - 3,200,000 Natural Resources Office/Visitor's Center Ongoing - 1,674,259 Rocky Point Master Plan and Implementation Ongoing - 1,674,259 Rocky Point Master Plan and Implementation Ongoing - 2,600,000 State Building Demolition Ongoing 2,000,000	Fort Adams Trust/Rehabilitation	Revised		1,200,000		4,112,947
Marine Infrastructure/Pier Development Revised 5,250,000 5,800,000 State Bikeway Development Revised 13,000,000 15,000,000 State Recreation Facilities Improvements Revised 11,750,000 55,308,659 Blackstone Valley Park Improvements Ongoing 250,000 1,153,730 Fish and Wildlife Maintenance Facility Ongoing 1,000,000 3,000,000 Fort Adams Sailing Improvements Ongoing 1,000,000 3,000,000 Fort Adams Sailing Improvements Ongoing 5,350,000 17,340,653 Historic State Park Development Program Ongoing 3,000,000 5,000,000 India Point Acquisition Ongoing 1,000,000 12,500,000 Natural Resources Office/Visitor's Center Ongoing - 13,674,259 Rocky Point Master Plan and Implementation Ongoing - 13,674,259 Rocky Point Master Plan and Implementation Ongoing 100,000 12,500,000 State Building Demolition Ongoing 3,000,000 16,500,000 State Land Acquisition - Open Space Ongoing <	Local Land Acquisition Grants	Revised		5,000,000		19,000,000
State Bikeway Development Revised 13,000,000 15,000,000 State Recreation Facilities Improvements Revised 11,750,000 55,308,659 Blackstone Valley Park Improvements Ongoing 250,000 1,153,730 Fish and Wildlife Maintenance Facility Ongoing 718,253 718,253 Flood Prevention Ongoing 1,000,000 3,000,000 Fort Adams Sailing Improvements Ongoing 5,350,000 17,340,653 Historic State Park Development Program Ongoing 3,000,000 5,000,000 India Point Acquisition Ongoing 1,000,000 12,500,000 Naragansett Bay and Watershed Restoration Ongoing 1,000,000 12,500,000 Natural Resources Office/Visitor's Center Ongoing 1,000,000 5,573,955 Newport Piers/Building Project Ongoing 100,000 200,000 Rocky Point Master Plan and Implementation Ongoing 3,000,000 200,000 State Building Demolition Ongoing 3,000,000 200,000 State Land Acquisition - Open Space Ongoing 3,000,000	Local Recreation Development Grants	Revised		11,000,000		19,500,000
State Recreation Facilities Improvements Revised 11,750,000 55,308,659 Blackstone Valley Park Improvements Ongoing 250,000 1,153,730 Fish and Wildlife Maintenance Facility Ongoing 718,253 718,253 Flood Prevention Ongoing 1,000,000 3,000,000 Fort Adams Sailing Improvements Ongoing - 13,238,607 Galilee Piers Ongoing 5,350,000 17,340,653 Historic State Park Development Program Ongoing 3,000,000 5,000,000 Narragansett Bay and Watershed Restoration Ongoing 1,000,000 12,500,000 Natural Resources Office/Visitor's Center Ongoing - 13,950,000 Nogeing - 13,950,000 18,000,000 Rocky Point Master Plan and Implementation Ongoing - 16,674,259 Rocky Point Master Plan and Implementation Ongoing 2,000,000 18,000,000 State Building Demolition Ongoing 2,000,000 3,000,000 200,000 Stortees of Funds \$ 2,726,000 \$ 21,61	Marine Infrastructure/Pier Development	Revised		5,250,000		5,800,000
Blackstone Valley Park Improvements Ongoing 250,000 1,153,730 Fish and Wildlife Maintenance Facility Ongoing 718,253 718,253 Flood Prevention Ongoing 1,000,000 3,000,000 Fort Adams Sailing Improvements Ongoing - 13,238,607 Galilee Piers Ongoing 5,350,000 17,340,653 Historic State Park Development Program Ongoing 3,000,000 5,000,000 Narragansett Bay and Watershed Restoration Ongoing - 3,200,000 Natural Resources Office/Visitor's Center Ongoing - 1,674,259 Rocky Point Master Plan and Implementation Ongoing - 13,950,000 Roger Williams Park Ongoing 100,000 200,000 State Building Demolition Ongoing 2,000,000 3,000,000 Stortwater Pollution Prevention Ongoing 2,000,000 3,000,000 Stortwater Pollution Prevention Ongoing 2,000,000 3,000,000 Stortmwater Pollution Prevention Ongoing 2,000,000 3,000,000 Wor	State Bikeway Development	Revised		13,000,000		15,000,000
Fish and Wildlife Maintenance Facility Ongoing 718,253 718,253 Flood Prevention Ongoing 1,000,000 3,000,000 Fort Adams Sailing Improvements Ongoing - 13,238,607 Galilee Piers Ongoing 5,350,000 17,340,653 Historic State Park Development Program Ongoing 3,000,000 5,000,000 India Point Acquisition Ongoing - 3,200,000 Naragansett Bay and Watershed Restoration Ongoing 1,000,000 12,500,000 Natural Resources Office/Visitor's Center Ongoing - 1,674,259 Rocky Point Master Plan and Implementation Ongoing - 13,950,000 Roger Williams Park Ongoing 100,000 200,000 State Building Demolition Ongoing 3,000,000 16,500,000 State Land Acquisition - Open Space Ongoing - 2,600,000 World War II Park Ongoing - 2,600,000 Sources of Funds Federal Funds \$ 2,726,000 \$ 21,616,707 General Obligation Bonds New 34,900,000 3	State Recreation Facilities Improvements	Revised		11,750,000		55,308,659
Flood Prevention Ongoing 1,000,000 3,000,000 Fort Adams Sailing Improvements Ongoing - 13,238,607 Galilee Piers Ongoing 5,350,000 17,340,653 Historic State Park Development Program Ongoing 3,000,000 5,000,000 India Point Acquisition Ongoing - 3,200,000 Narragansett Bay and Watershed Restoration Ongoing 1,000,000 12,500,000 Natural Resources Office/Visitor's Center Ongoing - 1,674,259 Newport Piers/Building Project Ongoing - 13,950,000 Rocky Point Master Plan and Implementation Ongoing - 13,950,000 State Building Demolition Ongoing 100,000 200,000 State Land Acquisition - Open Space Ongoing 2,000,000 3,000,000 World War II Park Ongoing - 2,600,000 World War II Park Ongoing 2,726,000 \$ 21,616,707 General Obligation Bonds S 2,726,000 \$ 21,616,707 General Obligation Bonds New 34,900,000 39,400,000	Blackstone Valley Park Improvements	Ongoing		250,000		1,153,730
Fort Adams Sailing Improvements Ongoing - 13,238,607 Galilee Piers Ongoing 5,350,000 17,340,653 Historic State Park Development Program Ongoing 3,000,000 5,000,000 India Point Acquisition Ongoing - 3,200,000 Narragansett Bay and Watershed Restoration Ongoing 1,000,000 12,500,000 Natural Resources Office/Visitor's Center Ongoing - 1,674,259 Newport Piers/Building Project Ongoing - 13,950,000 Rocky Point Master Plan and Implementation Ongoing - 13,950,000 Roger Williams Park Ongoing 100,000 200,000 State Land Acquisition - Open Space Ongoing 2,000,000 3,000,000 Stormwater Pollution Prevention Ongoing - 2,600,000 World War II Park Ongoing - 2,600,000 Sources of Funds \$ 2,726,000 \$ 21,616,707 General Obligation Bonds 44,800,000 138,200,000 34,900,000 34,400,000 39,400,000	Fish and Wildlife Maintenance Facility	Ongoing		718,253		718,253
Galilee Piers Ongoing 5,350,000 17,340,653 Historic State Park Development Program Ongoing 3,000,000 5,000,000 India Point Acquisition Ongoing 3,000,000 12,500,000 Narragansett Bay and Watershed Restoration Ongoing 1,000,000 12,500,000 Natural Resources Office/Visitor's Center Ongoing 5,000,000 5,573,955 Newport Piers/Building Project Ongoing - 1,674,259 Rocky Point Master Plan and Implementation Ongoing - 13,950,000 Roger Williams Park Ongoing 100,000 200,000 State Building Demolition Ongoing 3,000,000 16,500,000 State Land Acquisition - Open Space Ongoing - 2,600,000 Vorld War II Park Ongoing - 2,600,000 Sources of Funds Federal Funds \$ 2,726,000 \$ 21,616,707 General Obligation Bonds \$ 4,800,000 138,200,000 General Obligation Bonds 8 34,900,000 39,400,000 Other Funds 29,350,000 84,085,651	Flood Prevention	Ongoing		1,000,000		3,000,000
Historic State Park Development Program Ongoing 3,000,000 5,000,000 India Point Acquisition Ongoing - 3,200,000 Narragansett Bay and Watershed Restoration Ongoing 1,000,000 12,500,000 Natural Resources Office/Visitor's Center Ongoing 5,000,000 5,573,955 Newport Piers/Building Project Ongoing - 1,674,259 Rocky Point Master Plan and Implementation Ongoing - 13,950,000 Roger Williams Park Ongoing 100,000 200,000 State Building Demolition Ongoing 100,000 200,000 State Land Acquisition - Open Space Ongoing 2,000,000 3,000,000 Stormwater Pollution Prevention Ongoing - 2,600,000 World War II Park Ongoing - 2,600,000 Sources of Funds Federal Funds \$ 2,726,000 \$ 21,616,707 General Obligation Bonds \$ 3,4900,000 39,400,000 39,400,000 General Obligation Bonds - New 34,900,000 39,400,000 34,900,000 34,900,000 34,900,000 34,	Fort Adams Sailing Improvements	Ongoing		-		13,238,607
India Point Acquisition Ongoing - 3,200,000 Narragansett Bay and Watershed Restoration Ongoing 1,000,000 12,500,000 Natural Resources Office/Visitor's Center Onoging 5,000,000 5,573,955 Newport Piers/Building Project Ongoing - 1,674,259 Rocky Point Master Plan and Implementation Ongoing - 13,950,000 Roger Williams Park Ongoing 9,800,000 18,000,000 State Building Demolition Ongoing 100,000 200,000 State Land Acquisition - Open Space Ongoing 3,000,000 16,500,000 Stormwater Pollution Prevention Ongoing - 2,600,000 World War II Park Ongoing - 2,600,000 Sources of Funds Federal Funds \$ 2,726,000 \$ 21,616,707 General Obligation Bonds S 2,726,000 \$ 21,616,707 General Obligation Bonds 8 3,900,000 39,400,000 39,400,000 Other Funds 34,900,000 39,400,000 34,900,000 39,400,000 34,900,000 34,900,000	Galilee Piers	Ongoing		5,350,000		17,340,653
Narragansett Bay and Watershed Restoration Ongoing 1,000,000 12,500,000 Natural Resources Office/Visitor's Center Onoging 5,000,000 5,573,955 Newport Piers/Building Project Ongoing - 1,674,259 Rocky Point Master Plan and Implementation Ongoing - 13,950,000 Roger Williams Park Ongoing 9,800,000 18,000,000 State Building Demolition Ongoing 100,000 200,000 State Land Acquisition - Open Space Ongoing 3,000,000 16,500,000 Stormwater Pollution Prevention Ongoing 2,000,000 3,000,000 World War II Park Ongoing - 2,600,000 Sources of Funds Federal Funds \$ 2,726,000 \$ 21,616,707 General Obligation Bonds \$ 44,800,000 138,200,000 General Obligation Bonds - New 34,900,000 39,400,000 Other Funds \$ 29,350,000 84,085,651	Historic State Park Development Program	Ongoing		3,000,000		5,000,000
Natural Resources Office/Visitor's Center Onoging 5,000,000 5,573,955 Newport Piers/Building Project Ongoing - 1,674,259 Rocky Point Master Plan and Implementation Ongoing - 13,950,000 Roger Williams Park Ongoing 9,800,000 18,000,000 State Building Demolition Ongoing 100,000 200,000 State Land Acquisition - Open Space Ongoing 3,000,000 16,500,000 Stormwater Pollution Prevention Ongoing 2,000,000 3,000,000 World War II Park Ongoing - 2,600,000 Sources of Funds Federal Funds \$ 2,726,000 \$ 21,616,707 General Obligation Bonds New 34,900,000 138,200,000 3,400,000 General Obligation Bonds - New 34,900,000 39,400,000 3,400,000 3,400,000 Other Funds 142,253 3,742,253 3,742,253 3,742,253	India Point Acquisition	Ongoing		-		3,200,000
Newport Piers/Building Project Ongoing - 1,674,259 Rocky Point Master Plan and Implementation Ongoing - 13,950,000 Roger Williams Park Ongoing 9,800,000 18,000,000 State Building Demolition Ongoing 100,000 200,000 State Land Acquisition - Open Space Ongoing 3,000,000 16,500,000 Stormwater Pollution Prevention Ongoing 2,000,000 3,000,000 World War II Park Ongoing - 2,600,000 Sources of Funds \$ 2,726,000 \$ 21,616,707 General Obligation Bonds New 34,900,000 39,400,000 39,400,000 Other Funds \$ 2,726,000 \$ 21,616,707 General Obligation Bonds New 34,900,000 39,400,000 Other Funds 142,253 3,742,253 Rhode Island Capital Funds 29,350,000 84,085,651	Narragansett Bay and Watershed Restoration	Ongoing		1,000,000		12,500,000
Rocky Point Master Plan and Implementation Ongoing - 13,950,000 Roger Williams Park Ongoing 9,800,000 18,000,000 State Building Demolition Ongoing 100,000 200,000 State Land Acquisition - Open Space Ongoing 3,000,000 16,500,000 Stormwater Pollution Prevention Ongoing 2,000,000 3,000,000 World War II Park Ongoing - 2,600,000 Sources of Funds Federal Funds \$ 2,726,000 \$ 21,616,707 General Obligation Bonds New 34,900,000 39,400,000 39,400,000 Other Funds 142,253 3,742,253 Rhode Island Capital Funds 29,350,000 84,085,651	Natural Resources Office/Visitor's Center	Onoging		5,000,000		5,573,955
Roger Williams Park Ongoing 9,800,000 18,000,000 State Building Demolition Ongoing 100,000 200,000 State Land Acquisition - Open Space Ongoing 3,000,000 16,500,000 Stormwater Pollution Prevention Ongoing 2,000,000 3,000,000 World War II Park Ongoing - 2,600,000 Sources of Funds Federal Funds \$ 2,726,000 \$ 21,616,707 General Obligation Bonds S 2,726,000 39,400,000 138,200,000 Other Funds \$ 34,900,000 39,400,000 142,253 3,742,253 Rhode Island Capital Funds 29,350,000 84,085,651 24,350,000 34,985,651	Newport Piers/Building Project	Ongoing		-		1,674,259
State Building Demolition Ongoing 100,000 200,000 State Land Acquisition - Open Space Ongoing 3,000,000 16,500,000 Stormwater Pollution Prevention Ongoing 2,000,000 3,000,000 World War II Park Ongoing - 2,600,000 Total \$ 111,918,253 \$ 287,044,611 Sources of Funds Federal Funds \$ 2,726,000 \$ 21,616,707 General Obligation Bonds 44,800,000 138,200,000 General Obligation Bonds - New 34,900,000 39,400,000 Other Funds 142,253 3,742,253 Rhode Island Capital Funds 29,350,000 84,085,651	Rocky Point Master Plan and Implementation	Ongoing		-		13,950,000
State Land Acquisition - Open Space Ongoing 3,000,000 16,500,000 Stormwater Pollution Prevention Ongoing 2,000,000 3,000,000 World War II Park Ongoing - 2,600,000 Total \$ 111,918,253 \$ 287,044,611 Sources of Funds Federal Funds \$ 2,726,000 \$ 21,616,707 General Obligation Bonds \$ 44,800,000 138,200,000 General Obligation Bonds - New 34,900,000 39,400,000 Other Funds 142,253 3,742,253 Rhode Island Capital Funds 29,350,000 84,085,651	Roger Williams Park	Ongoing		9,800,000		18,000,000
Stormwater Pollution Prevention Ongoing 2,000,000 3,000,000 World War II Park Ongoing - 2,600,000 Total \$ 111,918,253 \$ 287,044,611 Sources of Funds 2 2 Federal Funds \$ 2,726,000 \$ 21,616,707 General Obligation Bonds 44,800,000 138,200,000 General Obligation Bonds - New 34,900,000 39,400,000 Other Funds 142,253 3,742,253 Rhode Island Capital Funds 29,350,000 84,085,651	State Building Demolition	Ongoing		100,000		200,000
World War II Park Ongoing - 2,600,000 Total \$ 111,918,253 \$ 287,044,611 Sources of Funds Federal Funds \$ 2,726,000 \$ 21,616,707 General Obligation Bonds 44,800,000 138,200,000 General Obligation Bonds - New 34,900,000 39,400,000 Other Funds 142,253 3,742,253 Rhode Island Capital Funds 29,350,000 84,085,651	State Land Acquisition - Open Space	Ongoing		3,000,000		16,500,000
Total\$ 111,918,253\$ 287,044,611Sources of FundsFederal Funds\$ 2,726,000\$ 21,616,707General Obligation Bonds\$ 2,726,000\$ 21,616,707General Obligation Bonds44,800,000138,200,000General Obligation Bonds - New34,900,00039,400,000Other Funds142,2533,742,253Rhode Island Capital Funds29,350,00084,085,651	Stormwater Pollution Prevention	Ongoing		2,000,000		3,000,000
Sources of Funds \$ 2,726,000 \$ 21,616,707 General Obligation Bonds \$ 2,726,000 \$ 21,616,707 General Obligation Bonds 44,800,000 138,200,000 138,200,000 General Obligation Bonds - New 34,900,000 39,400,000 39,400,000 Other Funds 142,253 3,742,253 3,742,253 Rhode Island Capital Funds 29,350,000 84,085,651	World War II Park	Ongoing		-		2,600,000
Federal Funds\$2,726,000\$21,616,707General Obligation Bonds44,800,000138,200,000General Obligation Bonds - New34,900,00039,400,000Other Funds142,2533,742,253Rhode Island Capital Funds29,350,00084,085,651	Total		\$	111,918,253	\$	287,044,611
Federal Funds\$2,726,000\$21,616,707General Obligation Bonds44,800,000138,200,000General Obligation Bonds - New34,900,00039,400,000Other Funds142,2533,742,253Rhode Island Capital Funds29,350,00084,085,651	Sources of Funds					
General Obligation Bonds 44,800,000 138,200,000 General Obligation Bonds - New 34,900,000 39,400,000 Other Funds 142,253 3,742,253 Rhode Island Capital Funds 29,350,000 84,085,651			\$	2,726.000	\$	21,616.707
General Obligation Bonds - New 34,900,000 39,400,000 Other Funds 142,253 3,742,253 Rhode Island Capital Funds 29,350,000 84,085,651			Ŧ		Ŧ	
Other Funds 142,253 3,742,253 Rhode Island Capital Funds 29,350,000 84,085,651						
Rhode Island Capital Funds 29,350,000 84,085,651	e					
10tai \$ 111,918,255 \$ 287,044,611	Total		\$	111,918,253	\$	287,044,611

Department of Environmental Management

Summary. The Department requested a total of \$187.0 million, of which \$88.3 million would be used in the five-year period. Funding in the five-year period includes \$2.7 million from federal funds, \$46.8 million from general obligation bonds, \$1.0 million from other funds, and \$37.7 million from Rhode Island Capital

Plan funds. The request is for 25 projects, all previously approved though several have been revised. *The Governor recommended \$99.8 million in the five-year period for total project costs of \$281.2 million. The Governor's budget includes a \$48.5 million Green Economy and Clean Water general obligation bond to go before voters on the November 2018 ballot; the bond supplants \$11.9 million of Rhode Island Capital Plan funds in the approved capital plan.* The Assembly included a \$47.3 million general obligation bond and revised a number of projects based on updated schedules.

Coastal Resiliency and Public Access Projects. While not part of its formal capital request, during the capital committee meeting on September 29, 2017, the Department requested that a Green Economy and Clean Water general obligation bond be placed on the November 2018 ballot. The proposal included \$5.0 to \$10.0 million for a project to provide up to 75.0 percent matching grants to public and non-profit entities to restore or improve the resiliency of coastal habitats. These projects aim to improve community resiliency and public safety in the event of flooding or further environmental degradation.

The Governor recommended \$5.0 million from a proposed new general obligation bond for the 2018 ballot for coastal resiliency and public access projects. Annual debt service would be \$0.4 million assuming a 5.0 percent interest rate and 20-year term; total debt service would be \$8.2 million. The Assembly concurred.

Dredging – Downtown Providence Rivers. While not part of its formal capital request, during the capital committee meeting on September 29, 2017, the Department requested that a Green Economy and Clean Water general obligation bond be placed on the November 2018 ballot. The proposal included a number of different projects to be funded from the new bond proceeds. None of the requested projects related to dredging. *The Governor did not include funding for dredging as part of her recommended \$48.5 million bond. The House Finance Committee did take testimony from several witnesses regarding the need for dredging support. Separate legislation was also adopted by the Senate.* **The Assembly included a \$7.0 million project on the bond for the dredging of downtown Providence's rivers. Annual debt service on the project would be \$0.6 million assuming a 5.0 percent interest rate and 20-year term; total debt service would be \$11.4 million.**

Wastewater Treatment Facility Resiliency Improvements. While not part of its formal capital request, during the capital committee meeting on September 29, 2017, the Department requested that a Green Economy and Clean Water general obligation bond be placed on the November 2018 ballot. The proposal included a number of different projects to be funded from the new bond proceeds. None of the requested projects related to wastewater treatment facility resiliency improvements.

The Governor recommended \$5.0 million from a proposed new general obligation bond for the 2018 ballot for wastewater treatment facility resiliency improvements. This would provide up to 50.0 percent matching grants for eligible projects, including infrastructure upgrades and flood mitigation. Annual debt service would be \$0.5 million assuming a 5.0 percent interest rate and 20-year term; total debt service would be \$8.2 million. The Assembly concurred.

Brownfields Remediation. Consistent with the approved plan, the Department requested total project costs of \$13.0 million, including \$5.0 million from FY 2019 through FY 2022, to provide 80.0 percent matching grants to public, private, and non-profit entities for brownfields remediation projects at abandoned industrial sites throughout the state. Funding for this project includes \$8.0 million of general obligation bond proceeds approved by voters on the November 2014 ballot and \$5.0 million of general obligation bond proceeds approved by the voters on the November 2016 ballot. The Department currently operates a brownfields program funded through federal sources. Properties classified as brownfields include any property that cannot be developed, expanded or reused due to the presence of an environmental hazard. Funding is used to both investigate what types of hazardous materials are present, as well as to assist in the remediation of these sites.

The Governor recommended funding as requested for FY 2019 and \$2.0 million annually from FY 2020 through FY 2022. This reflects an additional \$4.0 million from a proposed new general obligation bond for the 2018 ballot. Annual debt service would be \$0.3 million assuming a 5.0 percent interest rate and 20-year term; total debt service would be \$6.5 million. The Assembly concurred.

Dam Repair. The Department requested total project costs of \$11.6 million from Rhode Island Capital Plan funds for repair of "high hazard" state owned dams at various recreational and management areas operated by the Department. The request is consistent with the approved plan and adds \$1.0 million for FY 2023. The current request is for design and repairs at the Lower Curran Reservoir Dam, the Upper Wyoming Pond Dam in Richmond/Hopkinton, the Trestle Trail culvert, the Browning Mill Pond Dam, and the Silver Spring Dam from FY 2018 through FY 2023. The Department noted that future capital budget requests may be adjusted as costs are finalized. *The Governor recommended \$1.1 million annually from FY 2019 through FY 2022 from a proposed new general obligation bond for the 2018 ballot; this supplants \$4.8 million from previously approved Rhode Island Capital Plan funds. Annual debt service would be \$0.4 million assuming a 5.0 percent interest rate and 20-year term; total debt service would be \$7.2 million.*

The Governor subsequently requested an amendment to shift \$1.9 million from Rhode Island Capital Plan funds from FY 2018 to FY 2019 based on delays on certain projects. **The Assembly concurred.**

Farmland Development Rights Acquisition. The Department requested total project costs of \$8.4 million, with \$7.5 million from general obligation bonds approved by voters in 2012 and 2014, through FY 2020 for farmland acquisition. The Agricultural Land Preservation Commission accepts and scores farmland applications for these funds. The goal is to eliminate economic pressures on farmers to sell land for residential or commercial development. The request is \$0.9 million more than the approved plan to reflect proceeds accrued from the resale of land. These proceeds will then be used to acquire more farmland. The request estimates program costs of \$0.3 million annually from FY 2021 through FY 2023.

The Governor recommended funding as requested through FY 2020. Her recommendation provides \$1.0 million in FY 2021 and FY 2022 from a proposed new general obligation bond for the 2018 ballot. Annual debt service would be \$0.2 million assuming a 5.0 percent interest rate and 20-year term; total debt service would be \$3.3 million. The Assembly concurred.

Fort Adams Trust/Rehabilitation. The Department requested total project costs of \$4.4 million from Rhode Island Capital Plan funds to restore and repair historic structures at the Fort Adams State Park in Newport. The state operates the fort and is responsible for conducting programs, developing restoration plans and raising funds from public and private sources. The request is \$0.3 million more from Rhode Island Capital Plan funds than the approved plan to reflect new funding for FY 2023 for additional improvements to fire and safety procedures, masonry repairs to the fort, and continued restoration to the redoubt.

The Governor recommended funding as requested, but shifted the source for the five-year period from Rhode Island Capital Plan funds to a proposed new general obligation bond for the 2018 ballot, this supplants \$1.2 million from previously approved Rhode Island Capital Plan funds. Her recommendation also added \$0.3 million in FY 2023 from the proposed bond. Annual debt service would be \$0.1 million assuming a 5.0 percent interest rate and 20-year term; total debt service would be \$2.5 million. The Assembly maintained funding for this project through Rhode Island Capital Plan funds, providing \$0.3 million annually from FY 2019 through FY 2022.

Local Land Acquisition Grants. The Department requested \$5.5 million from general obligation bonds approved on the 2012 and 2016 ballots for local land acquisition grants from FY 2018 through FY 2021. The Department noted that the passage of the 2016 bond was critical to continue ongoing efforts at providing grants to municipalities, local land trusts and non-profit organizations to preserve open space in

Rhode Island through FY 2021. Since 1988, the program has awarded over 130 grants preserving over 6,200 acres of land. Adjusting for excluded spent general obligation bonds, this request is consistent with the approved plan.

The Governor recommended funding as requested and added \$1.0 million in FY 2022 and FY 2023 from a proposed new general obligation bond for the 2018 ballot. Annual debt service would be \$0.2 million assuming a 5.0 percent interest rate and 20-year term; total debt service would be \$3.3 million. The Assembly concurred.

Local Recreation Development Grants. The Department requested \$10.5 million from general obligation bond proceeds approved by the voters on the 2012 and 2016 ballots for local recreation development grants. The Department noted that the passage of the 2016 bond was critical to continue ongoing efforts at providing grants to municipalities for recreation development and acquisition through FY 2022. The Department is responsible for the administration of these grants and has awarded \$41.3 million in grants to municipalities for recreation development and acquisition projects since 1988. Adjusting for excluded spent general obligation bonds, this request is consistent with the approved plan.

The Governor recommended \$2.0 million more than requested in the five-year period. Her recommendation reduces funding in FY 2020 by \$1.0 million but adds \$3.0 million in FY 2023 and \$2.0 million for the post-FY 2023 period. The increase reflects \$5.0 million in funding from a proposed new general obligation bond for the 2018 ballot. Annual debt service would be \$0.4 million assuming a 5.0 percent interest rate and 20-year term; total debt service would be \$8.2 million. The Assembly concurred.

Marine Infrastructure/Pier Development. The Department requested total project costs of \$7.9 million from Rhode Island Capital Plan funds, with \$7.0 million to be used in the five-year period, for marine infrastructure and pier development at sites critical to Rhode Island's tourism and fishing economy. The requested funds would be used to develop piers at sites including Rocky Point in Warwick, the former Shooters nightclub in Providence, and the former Navy pier on Green Lane in Middletown. The Department's request is \$3.1 million more than the approved plan mainly to reflect the Department seeking funds for a Marine Facilities Master Plan at the Jerusalem facility, which will plan for an aquaculture research and development facility. The Department noted that actual costs are reflected in FY 2018 and FY 2019, while costs for years beyond FY 2019 are estimates. *The Governor recommended funding essentially consistent with the approved plan and added \$1.0 million for FY 2023. The approved plan provides \$4.0 million from FY 2019 to FY 2022, \$1.0 million annually. The recommendation shifts \$250,000 from FY 2019 and FY 2020 to FY 2022 and FY 2023.*

The Governor subsequently requested an amendment to reduce FY 2018 expenditures by \$0.4 million and shift \$0.3 million of that to FY 2019 to reflect updated timelines for the project. **The Assembly concurred with the shift.**

State Bikeway Development. The Department requested total project costs of \$10.0 million from general obligation bonds approved by the voters on the November 2016 ballot. This funding will be used for new design and construction of bikeways, including continued work on the Blackstone bikeway and the South County bikeway. The Department noted that it will continue to work with the Department of Transportation, partner organizations and municipalities to develop the best approach to prioritizing projects for funding. The Department also considered recommendations of the Transportation Improvement Plan in its prioritization. Funding is programmed at \$2.0 million annually from FY 2018 through FY 2022.

The Governor recommended funding as requested in FY 2018. Her recommendation spreads the previously approved \$4.0 million over two years, FY 2019 and FY 2020. Additionally, she recommended \$5.0 million from a proposed new general obligation bond for the 2018 ballot, with \$2.0 million each in FY 2021 and

FY 2022 as well as \$1.0 million in *FY* 2023. Annual debt service on the new \$5.0 million would be \$0.4 million assuming a 5.0 percent interest rate and 20-year term; total debt service would be \$8.2 million. **The Assembly concurred.**

State Recreation Facilities Improvements. The Department requested total project costs of \$47.4 million, including \$34.3 million from Rhode Island Capital Plan funds and \$13.1 million from federal funds, for a variety of major capital development projects at state parks, beaches and campgrounds. The request is \$3.3 million more than the approved plan to reflect additional federal funding in FY 2019 and Rhode Island Capital Plan funding in FY 2023. The request includes projects under the Historic State Park program: the restoration of the pavilion at Goddard State Park, including parking lot and drainage improvements, Colt State Park stone barn, and Fort Adams State Park.

The Governor recommended funding as requested for FY 2019 and \$2.0 million annually from FY 2020 through FY 2023 from a proposed new general obligation bond for the 2018 ballot; this supplants \$6.0 million from previously approved Rhode Island Capital Plan funds. Her recommendation also includes \$0.5 million in the post-FY 2023 period from this source. Annual debt service would be \$0.7 million assuming a 5.0 percent interest rate and 20-year term; total debt service would be \$13.9 million.

The Governor subsequently requested an amendment to reduce FY 2018 expenditures by \$1.5 million to reflect projected spending and shift \$0.9 million of that to FY 2019. The Assembly concurred with the amendment. Additionally, the Assembly maintained funding for this project from Rhode Island Capital Plan funds, providing \$9.0 million from FY 2020 through FY 2023. Total funding is \$2.4 million more than the approved plan which reflects funding in FY 2023.

Blackstone Valley Park Improvements. The Department requested project costs of \$0.4 million from Rhode Island Capital Plan funds through FY 2018 for ongoing efforts at improving access to the Blackstone River Valley and related work in the Blackstone Valley Corridor. The Department noted that funds for FY 2018 will be used primarily to provide for an addition to the Sycamore Landing building on the banks of the Blackstone River in Lincoln. This building serves as a main meeting and gathering place for volunteers and education program leaders. The addition will be an 832 square foot building with meeting space and restroom facilities for visiting public. Adjusting for Rhode Island Capital Plan funds spent prior to FY 2018 and excluded from the request, this request is consistent with the approved plan. *The Governor recommended funding consistent with the approved plan.* The Assembly reduced FY 2018 expenditures by \$0.5 million and shifted \$0.3 million of that to FY 2019 based on delays in the project. The Budget Office subsequently indicated the excess funding may be needed in later years.

Fish and Wildlife Maintenance Facility. Consistent with the approved plan, the Department requested total project costs of \$0.7 million for FY 2019, including \$0.2 million from Rhode Island Capital Plan funds to provide state matching funds for the construction of a maintenance facility for the Division of Fish and Wildlife at the Great Swamp Management Area. State funds will be matched with \$0.4 million from federal funds from United States Fish and Wildlife grants and \$0.1 million from insurance proceeds from a fire. The current facility is over 30 years old and is too small to store equipment. While the funding is consistent, the Department revised this project schedule to begin with the groundbreaking of the Natural Resources Center in FY 2019 rather than FY 2018 as assumed in the approved plan. *The Governor recommended funding as requested.* **The Assembly concurred.**

Flood Prevention. The Department requested total project costs of \$2.0 million from general obligation bonds approved on the November 2014 ballot for grants to public and non-profit entities for projects related to dam repairs and restoration of coastal habitats, rivers and stream floodplains. Spending is budgeted for FY 2018 and FY 2019. Adjusting for excluded spent general obligation bonds, this request is consistent with the approved plan. *The Governor recommended funding consistent with the approved plan.* **The Assembly concurred.**

Fort Adams Sailing Improvements. The Department requested total project costs of \$11.8 million, including \$2.2 million from Rhode Island Capital Plan funds for FY 2019 through FY 2023, for improvements to Fort Adams State Park, which allow the state to host large-scale sailing events. The request is \$2.2 million more than the approved plan as the Department is seeking to complete the final remaining capital improvements, with feasibility studies to begin in FY 2019. Requested funding after FY 2019 is estimated. These projects were not included in last year's request. The remaining projects are the renovation and reuse of the Mule Barn, the renovation of restroom facilities at the beach, and improvements to the boat basin. *The Governor recommended funding consistent with the approved plan*.

The Governor subsequently requested an amendment to increase FY 2018 expenditures by \$0.2 million to allow the Department to complete upgrades to electrical systems and docks. The Assembly maintained the enacted level of FY 2018 funds, consistent with the original recommendation.

Galilee Piers. The Department requested total project costs of \$13.5 million from Rhode Island Capital Plan funds and federal sources for facilities and infrastructure improvements at the Port of Galilee. Funding will be used for repairing and/or replacing the 1,500-foot long northern bulkhead section at the Port of Galilee. This includes all structural elements, dolphin clusters, electrical services, parking lot improvements and a new maintenance building. The Department indicated that the U.S. Economic Development Administration suggested that the request be reduced and improvements be phased since federal funding would not provide the full amount needed. As a result, the request is \$2.7 million less than the approved plan, including \$3.4 million less from Rhode Island Capital Plan funds and \$0.6 million more from federal funds. The Department intends to apply for more federal funding in the future for later phases. *The Governor recommended funding consistent with the approved plan through FY 2022 and added \$0.4 million in FY 2023.*

The Governor subsequently requested an amendment to reduce FY 2018 expenditures by \$1.0 million and increase FY 2019 spending by \$0.6 million. The Assembly concurred with the Governor's requested amendment for FY 2018 and increased funding for FY 2019 by \$0.5 million for a total of \$1.8 million; the average spending on this project in the last three fiscal years has been under \$0.5 million.

Historic State Park Development Program. Consistent with the approved plan, the Department requested total project costs of \$4.0 million from general obligation bonds for a Historic State Park Development Program. This funding was part of the Green Economy bond approved by voters on the November 2016 ballot and will be used for capital improvements to the state's recreational and agricultural facilities including Fort Adams State Park, Colt State Park, Goddard Park, and Snake Den State Park. A small portion of the funds will be allocated for critical infrastructure improvements to working farms under the Department's ownership and managed and operated under agreements to agriculturally focused entities. The Department noted that it will match bond funds with other available sources including Rhode Island Capital Plan funds and National Park Service's Land and Water Conservation funds. *The Governor recommended funding consistent with the approved plan.* The Assembly concurred.

India Point Acquisition. Consistent with the approved plan, the Department requested \$3.2 million from general obligation bonds the voters approved in November 2010 for the state's purchase of the property at 25 India Street in Providence from the Department of Transportation. The land is locally referred to as the "Shooters" property, and would be developed for recreation and open space. The Department used bond proceeds to purchase the property, spending \$3.0 million of the \$3.2 million authorization. *The Governor's recommendation shows the remaining \$160,028 to be spent in FY 2018.* The Assembly concurred.

Narragansett Bay and Watershed Restoration. The Department requested total project costs of \$2.0 million, from a general obligation bond approved by voters in 2012, through FY 2019 to continue restoring and protecting water quality in Narragansett Bay. The project provides matching grants to state and local agencies, non-profit organizations and for-profit businesses to improve water quality in Narragansett Bay

and other watersheds. The Department has been able to complete over 30 projects across the state, which includes riparian buffer restoration, fish passage projects, and storm water abatement projects. Adjusting for excluded spent general obligation bonds, this request is consistent with the approved plan. *The Governor recommended funding consistent with the approved plan.* **The Assembly concurred.**

Natural Resources Offices/Visitor's Center. The Department requested total project costs of \$7.5 million from Rhode Island Capital Plan funds from FY 2018 through FY 2019 for the construction of a new office facility for the Natural Resources Office/Visitors Center in the Arcadia Management Area at Browning Mill Pond in the town of Richmond. This facility will serve as the gateway center for public access to Arcadia Management Area and consolidate administrative offices of the Department's Fish and Wildlife and Forestry Divisions. Currently, these offices are scattered throughout the state. The request is \$0.6 million more than the approved plan to reflect updated construction costs based on the signed construction contract. *The Governor recommended funding consistent with the approved plan*.

The Governor subsequently requested an amendment to reduce FY 2018 expenditures by \$0.8 *million and shift* \$0.5 *million from FY 2018 to FY 2019 to reflect updated spending projections.* **The Assembly concurred.**

Newport Piers/Building Project. The Department requested total project costs of \$1.9 million from Rhode Island Capital Plan funds through FY 2019 for infrastructure improvements to the Newport Piers. The purpose of this project is to repair and improve State Pier 9 by replacing bulkheads, repaying the parking lot, and constructing a restroom facility. This year's request includes new improvements such as electrical upgrades, the installation of floating docks, and an upgraded video surveillance system. The request is \$0.2 million more than the approved plan to account for the surveillance system and floating docks, which were not part of any prior proposal. *The Governor did not recommend any funding for FY 2019*.

The Governor subsequently requested an amendment to shift \$0.1 million from FY 2018 to FY 2019 and increase FY 2019 spending by \$0.1 million. The additional \$0.1 million funding in FY 2019 would allow the Department to conduct the requested repairs that were not originally funded in the Governor's recommendation. The Assembly funded the project consistent with the approved plan and original recommendation.

Rocky Point Master Plan and Implementation. Consistent with the approved plan, the Department requested total project costs of \$0.2 million from Rhode Island Capital Plan funds in the five-year period for a master plan for the redevelopment of Rocky Point State Park. The Department has drafted a request for proposals, which will be coordinated with the City of Warwick and the Rocky Point Foundation prior to advertising, and is expected to occur in December of 2017. *The Governor recommended funding consistent with the approved plan.* The Assembly concurred.

Roger Williams Park. Consistent with the approved plan, the Department's request includes project costs of \$17.0 million from general obligation bonds for ongoing renovations and improvements to Roger Williams Park and Zoo. Voters approved a general obligation bond in November of 2014, authorizing \$15.0 million for the Zoo to construct a new education center, demolition of existing facilities and construction of a new tropical rainforest, and \$3.0 million for construction and reconstruction of roads, bridges, sidewalks and walkways. The request excludes \$11.0 million in previously spent general obligation bond funds. *The Governor recommended funding essentially as requested, adding \$25,000 in FY 2021 for the project.* The Assembly concurred.

State Building Demolition. The Department requested total project costs of \$0.5 million from Rhode Island Capital Plan funds from FY 2018 through FY 2020 for ongoing efforts at demolishing 32 unused and obsolete buildings under the control of the Department that have become hazards. Some buildings that would be demolished under this project include the previous Parks and Recreation headquarters in Johnston,

the abandoned and condemned Forestry headquarters at Chopmist, an abandoned and condemned warehouse facility in Cranston, and many small buildings in the Department's management areas. The request is \$0.2 million more than the approved plan to reflect new additions to the list of buildings, such as the facilities at Fort Adams State Park. *The Governor recommended funding consistent with the approved plan*.

The Governor subsequently requested an amendment to reduce FY 2018 expenditures by \$0.1 million. Assessments have been completed but the actual demolition is not expected to occur until FY 2019. The Assembly concurred.

State Land Acquisition – Open Space. The Department requested \$4.0 million from general obligation bond proceeds approved on the 2016 ballot for open space land acquisitions from FY 2018 through FY 2021. The land acquired under this program includes forested land, open fields, river access sites, shoreline access areas, farmlands, trail connections and water supply protection areas. Adjusting for excluded spent general obligation bonds, this request is consistent with the approved plan. *The Governor recommended funding consistent with the approved plan.* **The Assembly concurred.**

Stormwater Pollution Prevention. The Department requested total project costs of \$3.0 million from general obligation bonds approved on the November 2016 ballot. This funding will be used for projects that reduce stormwater pollution in Rhode Island. The funds will provide up to 75 percent matching grants for public, private and/or non-profit entities for projects that reduce stormwater pollution. The Department noted that the funds will be administered through the existing Narragansett Bay and Watershed Restoration Fund. Funding is programmed through FY 2020. *The Governor recommended funding as requested.* **The Assembly concurred.**

World War II Park. Consistent with the approved plan, the Department requested \$2.6 million from Rhode Island Capital Plan funds to revitalize the World War II State Park. The project includes: water, sewer, storm water, and electrical upgrades; new curbing, walkways, plantings and shrubs, replacement of a pedestrian bridge, benches, a new playground and fencing. The FY 2018 enacted budget included \$250,000 from general revenues as the third year of a five-year initiative to transfer maintenance and operation of the Park from the state to the City of Woonsocket following the completion of the capital project. The Department and the City of Woonsocket signed a memorandum of agreement concerning the park in December 2014 that was approved by the State Properties Committee in February 2015. The project is expected to be completed in FY 2018. *The Governor's recommendation shows the remaining \$50,681 to be spent in FY 2018.* **The Assembly concurred.**

Projects	Status	5 }	5 Year Total		oject Total
Narragansett Bay Special Area Management Plan	Revised	\$	250,000	\$	250,000
Rhode Island Coastal Storm Risk Study	Ongoing		10,050,000		10,350,000
Coastal and Estuary Habitat Restoration Trust Fund	Ongoing		1,250,000		5,191,415
Green Hill Pond Study	Ongoing		-		50,000
South Coast Restoration Project	Ongoing		-		3,571,755
Confined Aquatic Dredged Material Disposal Cells	Ongoing		11,000,000		11,000,000
Total		\$	22,550,000	\$	30,413,170
Sources of Funds					
Certificates of Participation		\$	10,500,000	\$	10,500,000
Federal Funds			8,550,000		12,100,000
Restricted Receipts			1,750,000		5,691,415
Rhode Island Capital Funds			1,750,000		2,121,755
Total		\$	22,550,000	\$	30,413,170

Coastal Resources Management Council

Summary. The Council requested a total of \$31.6 million, of which \$11.2 million would be used in the five-year period for eight previously approved projects. Funding in the five-year period includes \$8.6 million from federal sources, \$1.4 million from Rhode Island Capital Plan funds and \$1.3 million from the Oil Spill Prevention, Administration and Response Fund, which are restricted receipts. *The Governor recommended total project costs of \$30.4 million for six projects, including \$22.3 million in the five-year period.* **The Assembly provided funding as recommended but reprogrammed several projects based on revised project schedules.**

Narragansett Bay Special Area Management Plan. The Council requested total project costs of \$0.3 million from Rhode Island Capital Plan funds for FY 2018 through FY 2019 for a new Special Area Management Plan along the Narragansett Bay. The approved plan has funding for FY 2018; the Council requested to divide that funding over two years. The Council noted that the Beach Special Area Management Plan is still ongoing and will not be completed until next year. The same staff will be working on both projects and the Council believes diverting staff to begin the next project would risk delays for both projects. Special Area Management Plans are resource management plans and implementation programs developed as part of the Rhode Island Coastal Resources Management Program to better manage specific geographic areas, such as urban waterfronts, watersheds of particular concern, or a specific resource of concern. *The Governor recommended funding as requested. She subsequently requested an amendment to shift \$0.1 million of FY 2018 funding over FY 2019 and FY 2020 to reflect an updated timeline. No expenditures are expected until FY 2019.* **The Assembly concurred.**

Rhode Island Coastal Storm Risk Study. Consistent with the approved plan, the Council requested total project costs of \$10.4 million, including \$8.6 million from federal funds and \$1.4 million from Rhode Island Capital Plan funds to be used as state match from FY 2019 through FY 2021, for a project to identify coastal risk management strategies, building on work done by the Army Corps of Engineers. The work would include, for example, preparing geographic information system base mapping, collecting and assembling baseline sediment source environmental data, and conducting a value engineering evaluation. *The Governor recommended funding as requested. She subsequently requested an amendment to shift \$0.2 million of FY 2018 funding to FY 2021 as the study has experienced delays.* **The Assembly concurred.**

Coastal and Estuary Habitat Restoration Trust Fund. The Council requested total project costs of \$5.5 million from the Oil Spill Prevention, Administration and Response fund for the Coastal and Estuary Habitat Restoration Program and Trust Fund for FY 2019 through the post-FY 2023 period. The 2004 Assembly mandated the annual amount of \$250,000 from the Oil Spill Prevention, Administration and Response fund to the program and trust fund. The request is \$0.5 million more than the approved plan to reflect funding for both FY 2023 and the post-FY 2023 period. The project is on schedule with its annual call for proposals. *The Governor recommended funding as requested from FY 2018 through FY 2023 but did not provide any funding for the post-FY 2023 period.* The Assembly concurred.

Green Hill Pond Study. Consistent with the approved plan, the Council requested total project costs of \$50,000 from Rhode Island Capital Plan funds to study how dredging in Green Hill Pond can be accomplished with the purpose of lifting the shellfish ban in Green Hill Pond and eastern Ninigret Pond. State funds will be matched by South Kingstown and Charlestown. The project is expected to begin in October of 2017. *The Governor recommended funding as requested. She subsequently requested an amendment to shift the FY 2018 funding to FY 2019 as the study has experienced delays.* **The Assembly recommended funding consistent with the approved plan.**

South Coast Restoration Project. Consistent with the approved plan, the Council requested total project costs of \$3.6 million, including \$3.3 million from federal funds and \$0.3 million from Rhode Island Capital Plan funds to complete habitat restorations along the southern coast of Rhode Island and to maintain breachways. The state funds will be used in conjunction with grants from two federal agencies: a United States Department of Agriculture grant for dredging work in Winnapaug Pond and two United States Fish and Wildlife Service grants for dredging Ninigret Pond. *The Governor recommended funding as requested.* **The Assembly concurred.**

Confined Aquatic Dredged Material Disposal Cells. The Council requested total project costs of \$11.0 million for FY 2018 to construct a new confined aquatic disposal cell at the Providence River Shipping Channel. The request is in line with the approved plan and reflects the cost-share responsibilities of the Council with the Army Corps of Engineers. The 2017 Assembly authorized \$10.5 million in debt through Certificates of Participation and \$0.5 million from the Coastal Resources Management Council Dredge Fund for FY 2018 to provide the state match for the new cell. Construction is not expected to begin until fall of 2019. *The Governor recommended \$11.0 million but shifted funding to FY 2019 to align to the project schedule.* The Assembly concurred.

Shoreline Change Special Area Management Plan. Consistent with the approved plan, the Council requested total project costs of \$0.8 million, with \$0.3 million from Rhode Island Capital Plan funds and \$0.5 million from federal funds, to address erosion issues along the Rhode Island shoreline. The agency indicated that the funding would be used for a high resolution modeling system that would predict surge and sea level rise scenarios, building on work the Army Corps of Engineers has already completed. The Council intends to use the information to provide maps to cities and towns as well as to provide state agencies with a basis for making flood vulnerability assessments in coastal areas. *The Governor's recommendation does not include funding for this project. The Council would continue this project through a new federal grant within its operating budget; the work is apparently no longer capital in nature.* **The Assembly concurred.**

Narrow River Salt Marsh Restoration Project. Consistent with the approved plan, the Council requested total project costs of \$45,000 from federal funds to mitigate the impact of sea level rise on the salt marsh system of the Narrow River. The project involves dispersing dredged material from sediment-laden areas into the marsh surface to increase elevation, thus strengthening the resiliency of the marsh in the face of future coastal storms and increased rates of sea level rise. This project has been completed. *The Governor's recommendation does not include funding for this project.* The Assembly concurred.

Projects	Status	!	5 Year Total	Project Total		
Clean Water State Revolving Fund	Revised	\$	353,300,000	\$1,859,645,300		
Drinking Water State Revolving Fund	Revised		237,000,000	707,139,130		
Efficient Buildings Fund	Revised		125,000,000	174,100,000		
Municipal Road and Bridge State Revolving Fund	Revised		37,500,000	79,452,701		
Water Quality Protection Charge Program	Revised		4,500,000	7,541,896		
Water Pollution Control State Revolving Fund	Revised		850,000	5,324,220		
Brownfields Fund	Revised		-	-		
Total		\$	758,150,000	\$2,833,203,247		
Sources of Funds						
Agency Funds		\$	67,000,000	\$ 126,078,797		
Agency Revenue Bonds			498,000,000	1,824,623,678		
Federal Funds			79,000,000	489,767,541		
Federal Stimulus			-	22,907,300		
General Obligation Bonds			5,900,000	30,700,000		
General Obligation Bonds - New			7,900,000	7,900,000		
Interest Earnings			250,000	2,835,258		
Revolved Capital			100,100,000	328,390,673		
Total		\$	758,150,000	\$2,833,203,247		

Rhode Island Infrastructure Bank

Summary. The Rhode Island Infrastructure Bank requested a total of \$2,860.7 million, of which \$776.4 million would be used in the five-year period. Funding in the five-year period includes \$67.0 million from the Bank's revolving funds, \$498.0 million from the Bank's revenue bonds, \$87.5 million from federal funds, \$5.9 million from approved general obligation bonds, \$17.6 million from new general obligation bonds to appear on the November 2018 ballot, \$0.3 million from interest earnings, and \$100.1 million from revolved capital. The request includes seven projects.

The Governor recommended total project costs of \$2,831.4 million, with \$756.4 million to be used in the five-year period. The Governor also proposed that the Infrastructure Bank transfer \$8.5 million to state general revenues by June 30, 2018, \$5.0 million more than assumed in the enacted budget. The Assembly did not concur with the increased transfer for FY 2018 but did include a \$4.0 million transfer for FY 2019.

Clean Water State Revolving Fund. The Infrastructure Bank requested \$354.0 million to be used in the five-year period for a total project cost of \$1,869.6 million for the Clean Water State Revolving Fund, a subsidized loan program for local governmental units to finance wastewater infrastructure projects. The loans are generally repaid over 20 years and have an interest rate reduction of at least one-third off the market rate. Funding in the five-year period includes \$8.6 million from new general obligation bond proceeds to go before the voters on the November 2018 ballot, \$5.9 million from general obligation bond proceeds approved by the voters in 2012 and 2014, \$45.0 million from federal funds, \$69.5 million from revolved capital, and \$225.0 million from agency revenue bonds. The request is \$160.5 million more than the approved plan, which reflects a high demand for the loans and a need for a higher lending capacity.

The Governor recommended funding as requested for FY 2019 through FY 2021 and lowered funding for FY 2022 and FY 2023 by \$2.5 million. The Governor proposed a new \$48.5 million Green Economy and Clean Water general obligation bond to go before the voters in November 2018 with \$6.1 million for clean water projects. Annual debt service would be \$0.5 million assuming a 5.0 percent interest rate and 20-year term; total debt service would be \$10.0 million. The Assembly increased the amount of the bond to \$7.9 million to provide the full state match for increased federal funding and concurred with the remainder of the recommendation. Annual debt service would be \$10.6 million assuming a 5.0 percent interest rate and 20-year term; total debt service would be \$10.0 million.

Drinking Water State Revolving Fund. The Infrastructure Bank requested a total project cost of \$724.1 million from all funds, of which \$254.5 million would be used in the five-year period for the Drinking Water State Revolving Fund. Federal Capitalization grants are awarded to the state, which contributes a 20.0 percent match. Loans are available to eligible water suppliers for planning, design and construction of safe water supply, treatment and transmission infrastructure projects. The request is \$185.4 million more than the approved plan from general revenues, federal funds, and a new general obligation bond reflecting high demand for the loans and the need for increased lending capacity.

The requested \$1.7 million in FY 2018 from general revenues is new. The Bank indicated that the \$20.0 million bond in 2012 was divided between the Clean Water and Drinking Water funds and fell short of the necessary amount to meet the match for federal funding last year. The Bank utilized \$0.5 million in revenue bonds to compensate. The Bank indicated that in order to meet the match requirements for a grant received September 1, 2017, it needs \$1.7 million from general revenues by the end of 2017. This suggests the Bank applied for and accepted a grant for which it did not have match funding available. It should also be noted that the enacted FY 2018 budget includes the transfer of \$3.5 million from the Bank to state general revenues by June 30, 2018.

The Governor recommended the Bank use its own funds in place of general revenues for FY 2018 and did not recommend any of the \$9.0 million from the proposed general obligation bond. Additionally, the recommendation removes \$8.5 million from federal funds in FY 2023. **The Assembly concurred.**

Efficient Buildings Fund. The Infrastructure Bank requested \$174.1 million from Regional Greenhouse Gas Initiative receipts, qualified energy conservation bonds, and agency revenue bonds and reserves for projects financed through the Efficient Buildings Fund. The request is \$89.6 million more than the approved plan from other funds and revenue bonds reflecting high demand for the loans and the need for increased lending capacity. The Bank financed the first round of efficient building loans in July 2016, providing \$17.2 million to six cities and towns. The second round of financing closed in December 2017 and provided \$11.0 million of financing. *The Governor recommended funding as requested.* **The Assembly concurred.**

Municipal Road and Bridge State Revolving Fund. The Infrastructure Bank requested \$79.0 million for the Municipal Road and Bridge Revolving Fund. The 2013 Assembly established this revolving fund to be administered by the agency for municipalities to borrow from to complete road and bridge projects at a lower borrowing cost than could be achieved by the municipalities on the open market. The Municipal Road and Bridge Revolving Fund was initially capitalized using \$7.0 million of bond premium proceeds transferred from the Rhode Island Capital Plan Fund with the intent of dedicating future premiums and other resources that may be appropriated to the fund; it operates similarly to the Clean Water and Drinking Water state revolving funds. The fund was further capitalized in successive years with a combination of bond premium proceeds, tobacco settlement funds, and Infrastructure Bank reserves. As of the end of FY 2017, the Bank made twenty-one loans totaling \$32.8 million through this fund.

No more than 50 percent of available funding in any calendar year shall be dedicated to any one city or town, unless there are no remaining eligible projects. The approved plan includes \$34.0 million but did not

include funding in any year from FY 2018 through FY 2023. The request is \$52.5 million more than the approved plan from other funds reflecting annualized funding of \$7.5 million from FY 2018 through FY 2023 to continue the program, meet the anticipated high demand for loans, and increase lending capacity. *The Governor recommended funding as requested for the five-year period.* **The Assembly concurred.**

Water Quality Protection Charge Program. The Infrastructure Bank requested a total of \$7.5 million from the water quality protection surcharge to provide funding for watershed protection and other projects requested by water suppliers. Rhode Island General Law, Section 46-15.3-5 sets the water quality protection surcharge at 2.92 cents per one hundred gallons. The surcharge is collected from the 29 major water suppliers in the state; 57.0 percent is transferred to state general revenues, 36.1 percent goes to the Infrastructure Bank, and the remaining 6.9 percent is retained by the individual suppliers for administrative costs.

The request assumes \$0.9 million per fiscal year, which represents the Infrastructure Bank's share of estimated annual collections. The request is \$0.9 million more than the approved plan to reflect the addition of funding in FY 2022 and FY 2023. *The Governor recommended funding as requested.* **The Assembly concurred.**

Water Pollution Control State Revolving Fund. The Infrastructure Bank requested a total of \$5.3 million, of which \$0.6 million is from the Agency's revolved capital account to be spent in the five-year period for the Water Pollution Control State Revolving Fund. This fund receives capital funding from general obligation bond proceeds and transfers the appropriate state match to the Clean Water and Drinking Water state revolving funds. The request is \$0.3 million more than the approved plan to reflect additional funding in FY 2022 and FY 2023. *The Governor recommended funding as requested.* **The Assembly concurred.**

Brownfields Fund. The 2015 Assembly established a Brownfields Revolving Loan Fund to be created by the Rhode Island Infrastructure Bank. The Infrastructure Bank is authorized to capitalize the fund with state and federal grants, loan repayments, bond proceeds, administrative fees charged to borrowers, and other funding the agency may receive for this purpose. The agency is also authorized to provide financial assistance to eligible borrowers, which are municipalities, individuals, or corporations that would remediate or develop a brownfields site, as defined by federal law. The Department of Environmental Management, in consultation with the Commerce Corporation, is required to promulgate rules and regulations establishing the project evaluation criteria and develop a project priority list to be used by the Infrastructure Bank to determine which projects will receive funding.

The Infrastructure Bank will capitalize the fund with a \$0.8 million federal brownfields grant it received from the Environmental Protection Agency in June 2016 as well as \$0.2 million from agency funds. The Bank notes that loans can be made as soon as the Rhode Island Department of Environmental Management regulations are developed and in effect; it anticipates that it will begin making loans before the end of calendar year 2018. *The Governor's capital budget does not reflect funding for this project*. **The Assembly concurred.**

Projects	Status	5 Year Total		Project Total		
Combined Sewer Outflow Phase III	Revised	\$ 100,993,769	\$	795,154,729		
Wastewater Treatment Facility Improvements	Revised	28,890,099		62,902,746		
Infrastructure Management	Revised	1,978,428		6,895,798		
Inceptor Inspection, Cleaning, Restoration, and						
Construction	Revised	24,148,000		41,606,222		
Total		\$ 156,010,296	\$	906,559,495		
Sources of Funds						
Other Funds		\$ 156,010,296	\$	906,559,495		
Total		\$ 156,010,296	\$	906,559,495		

Narragansett Bay Commission

Summary. The Commission requested a total of \$906.6 million, of which \$156.0 million would be used in the five-year period. Funding for all projects comes from the Rhode Island Infrastructure Bank's revolving funds and Commission revenue bonds. The request includes four projects. *The Governor recommended funding as requested.* **The Assembly concurred.**

Combined Sewer Overflow Phase III. The Commission requested total project costs of \$795.2 million from the Rhode Island Infrastructure Bank's revolving funds and Commission revenue bonds to be used through FY 2041 for design and construction of Phase III, the final phase for the Narragansett Bay Commission's federally mandated Combined Sewer Overflow project. Phase III initially involves the design and construction of a 13,000 foot tunnel in Pawtucket. This will be followed by design and construction of two 4,200 foot interceptors at High and Cross Streets, a 2,000 foot interceptor on Middle Street as well as a stub tunnel that will convey flow to the 13,000 foot tunnel, and lastly designing and constructing an interceptor that will store flow during a storm and later release the flow into the system as capacity allows. Additionally, green stormwater facilities will be constructed to reduce stormwater inflow by infiltration of stormwater into the ground. The request is \$38.0 million less than the approved plan as a result of an outward shift in construction schedules and changes in estimated costs. As this project is expected to be completed in FY 2041, the Commission noted these costs are estimated and will be revised as design continues.

The Commission convened a Combined Sewer Overflow Phase III Stakeholders Group, which met six times in 2014 to provide input and feedback on the recommended alternative for Phase III. *The Governor recommended funding as requested*. **The Assembly concurred.**

Wastewater Treatment Facility Improvements. The Commission requested total project costs of \$62.9 million from the Rhode Island Infrastructure Bank's revolving funds and Commission revenue bonds, of which \$28.9 million will be used from FY 2019 through FY 2023 for various wastewater treatment improvement projects. The upgrades are required to comply with discharge limits mandated by the Department of Environmental Management and include effluent discharge removal of nitrogen and ammonia at the Field's Point facility. The request includes 11 projects, six of which are new. The request is \$9.5 million more than the approved plan, which primarily reflects the addition of the new projects. *The Governor recommended funding as requested.* **The Assembly concurred.**

Infrastructure Management. The Commission requested a total of \$6.9 million from the state Infrastructure Bank's revolving funds and Commission revenue bonds to be used through FY 2021 for 15 different projects, including an energy sustainability project to identify and implement conservation and energy efficiencies, the restoration of various interceptor easements, the conduction of a site specific study, and the creation of a variety of plans. The request is \$18.2 million less than the approved plan to reflect exclusion of subprojects that have been completed. *The Governor recommended funding as requested*. **The Assembly concurred**.

Interceptor Inspection, Cleaning, Restoration, and Construction. The Commission requested \$41.6 million from the Rhode Island Infrastructure Bank's revolving funds and Commission revenue bonds to be used into the post-FY 2023 period for nine ongoing projects. The Commission indicated that most of these projects involve improving, replacing, and providing interceptor relief. This project also includes interceptor inspection, televising and grit removal to increase sewer capacity. Previously, the Commission's interceptor projects were split into two groups, with a total cost of \$35.2 million. This request is \$6.4 million more than the approved plan; the Commission excluded costs for completed projects and there are increases that reflect new projects and the addition of funding in FY 2023 and the out-years. *The Governor recommended funding as requested.* **The Assembly concurred.**

Projects	Status	5	Year Total	Project Total		
Material Recycling Facility Design	New	\$	750,000	\$	750,000	
Landfill Phase VI Construction	Revised		58,500,513		104,009,842	
Underdrain Treatment System	Revised		1,275,000		1,275,000	
Pump Station #3 Retrofit	Ongoing		175,000		350,000	
Pump Station Modifications	Ongoing		750,000		750,000	
Leachate Storage Tanks	Ongoing		2,000,000		2,000,000	
Fiber Baler and Incline Conveyor Replacement	Ongoing		1,500,000		1,500,000	
Total		\$	64,950,513	\$	110,634,842	
Sources of Funds						
Resource Recovery Corporation General Revenue		\$	62,950,513	\$	108,634,842	
Resource Recovery Corporation Revenue Bonds			2,000,000		2,000,000	
Total		\$	64,950,513	\$	110,634,842	

Rhode Island Resource Recovery Corporation

Summary. The Rhode Island Resource Recovery Corporation requested a total of \$140.3 million for eight projects; \$65.0 million would be used in the five-year period. Funding in the five-year period includes \$63.0 million from the Corporation's general revenues and \$2.0 million from its revenue bonds. *The Governor recommended total project costs of \$110.6 million for seven projects, of which \$65.0 million would be used in the five-year period. The Governor proposed that the Corporation transfer \$3.0 million to state general revenues by June 30, 2018 and \$3.0 million by June 30, 2019. The Assembly did not concur with either transfer but concurred with the remainder of the recommendation.*

Material Recycling Facility Design. The Corporation requested total project costs of \$0.8 million from its general revenues from FY 2019 through FY 2020 to begin planning for a new Material Recycling Facility. These funds will be used for a feasibility study of siting, layout, and design of that building. The Corporation estimates that a new Material Recycling Facility will be necessary by 2025. The current facility is old, in need of replacement, and not designed for newer equipment technology. *The Governor recommended funding as requested.* **The Assembly concurred.**

Landfill Phase VI Construction. The Corporation requested total project costs of \$133.7 million from its general revenues, of which \$58.5 million would be used in the five-year period to design, excavate, and construct the baseliner for several planned cells as part of the eastward Phase VI expansion of the Central Landfill. Also included in the five-year plan for this project is the design and estimated costs of new buildings, which will need to be relocated as the expansion of the landfill continues. The request is \$13.6 million, or 11.0 percent, more than approved by the 2017 Assembly based on actual construction bids, an increase in perimeter fencing, new compost pad work, costs associated with relocating buildings, as well as higher than anticipated waste collection, necessitating an accelerated schedule. Additional cells are currently being constructed to meet future needs and maintain continuous operation through 2038. The Corporation noted that the construction of Phase VI is estimated to be completed in 2032, and each year it revisits its estimate for the project. *The Governor recommended funding as requested for the five-year period but did not include funding in the post-FY 2023 period.* **The Assembly concurred.**

Underdrain Treatment System. The Corporation requested total project costs of \$1.3 million from its general revenues for FY 2019 and FY 2020 to upgrade the existing underdrain treatment system, which

was completed in FY 2014. The request includes a new additional treatment step or process to manage phosphorous based on a final permit issued on April 24, 2015 by the Department of Environmental Management. This final permit established effluent monitoring and discharge limits for phosphorous, orthophosphorous, total ammonia and total iron. The 2017 Assembly approved this project for FY 2018, which resulted from a consent decree with the Department of Environmental Management. The Corporation noted that further progress on this project is tied to a local limits study to be conducted by the Narragansett Bay Commission by September 2018. Following the completion of the study, the Corporation has seven months to submit a plan to the Department for approval, allowing construction to begin in FY 2020. The request is \$150,000, or 13.0 percent, more than the approved plan to reflect this new part of the project. The Corporation estimated \$150,000 as the cost of the plan. *The Governor recommended funding as requested*. The Assembly concurred.

Pump Station #3 Retrofit. Consistent with the approved plan, the Corporation requested total project costs of \$0.4 million from its general revenues from FY 2018 through FY 2019 for a new modification to the existing pump station in order to better manage leachate flows, reduce operational expenses, better record flows and update the configuration to extend its useful life. *The Governor recommended funding as requested.* The Assembly concurred.

Pump Station Modifications. The Corporation requested total project costs of \$0.8 million from its general revenues for FY 2019 for new modifications to the existing pump station, which will be necessary when the new one million gallon, glass-lined, steel leachate storage tank is installed. When the new tank is installed, the existing pump station will need to be modified and expanded to account for the re-routing of wastewater and to integrate into the controls at the treatment facility. The modifications include design, earthwork piping and pump station configuration. The Corporation noted that this project is tied to the Underdrain Treatment System, which has been delayed to FY 2019; thus, this request has also changed to FY 2019 from FY 2018, as previously approved. *The Governor recommended funding as requested.* The Assembly concurred.

Leachate Storage Tanks. The Corporation requested total project costs of \$2.0 million from its revenue bonds for FY 2019 to install a new one million gallon storage tank, which will handle excess leachate and provide excess storage during heavy storm events. The Corporation has \$2.0 million in bond funds from the 2013 issuance. The Corporation noted that the new leachate storage tank will accommodate varying flows associated with overall wastewater collection. Funding is consistent with the approved plan. However, the Corporation noted that this project is tied to the Underdrain Treatment System, which has been delayed to FY 2019; thus, this request has also changed to FY 2019 from FY 2018, as approved. *The Governor recommended funding as requested.*

Fiber Baler and Incline Conveyor Replacement. The Corporation requested total project costs of \$1.5 million from its general revenues for FY 2021 to replace the aging fiber baler and incline conveyor. The Corporation indicated that the baler is nearly 12 years old and has logged approximately 30,000 hours. It further noted that there is accelerated wear on the equipment because some glass particles make their way through the entire single stream process and cause premature wear. The request is consistent with the approved plan. *The Governor recommended funding as requested.* **The Assembly concurred.**

Relocation of Trailer Loading Docks. The Corporation's capital request excluded the previously approved project of \$0.3 million from its general revenues for FY 2020 for the relocation of the trailer loading docks from the north side to the east side of the Material Recycling Facility. The Corporation noted that current conditions at the recycling facility require a new facility by 2025. This is due to both the conditions of the current building and the useful life of the current equipment. Because the Corporation is looking to construct this new facility, no major renovations to the existing facility are recommended at this time. *The Governor's recommendation does not include funding for this project.* **The Assembly concurred.**

Department of Transportation

Projects	Status	5 Year Total	Project Total		
Commuter Rail (Fixed Guideway)	Revised	\$ 11,685,207	\$ 83,617,664		
Highway Improvement Program	Revised	2,352,335,908	5,028,912,661		
Interstate 95 Viaduct	Revised	125,000,000	127,900,000		
Portsmouth Facility	Revised	-	5,473,472		
Capital Equipment Replacement	Ongoing	20,000,000	37,278,960		
Maintenance Facility Improvements	Ongoing	2,223,989	4,944,419		
Mass Transit Hub Infrastructure	Ongoing	16,500,000	35,650,000		
Pawtucket/CF Train Station	Ongoing	20,603,288	35,500,000		
Salt Storage Facilities	Ongoing	5,000,000	11,154,030		
Train Station Maintenance and Repairs	Ongoing	1,750,000	2,467,453		
Total		\$ 2,555,098,392	\$ 5,372,898,659		
Sources of Funds					
DMV Fees and Surcharges		\$ 480,935,380	\$ 716,378,858		
Federal Funds		1,394,988,495	2,886,161,169		
Federal GARVEE Bonds		122,000,000	835,651,706		
Federal Stimulus Funds		-	29,950,000		
Gasoline Tax		12,500,000	22,020,016		
General Obligation Bonds		16,500,000	129,935,000		
Land Sales		16,295,144	57,474,590		
MBTA		3,000,000	7,560,000		
Other		127,000,000	140,900,000		
Rhode Island Capital Funds		176,879,373	337,867,320		
Toll Revenue		205,000,000	209,000,000		
Total		\$ 2,555,098,392	\$ 5,372,898,659		

Summary. The Department of Transportation requested \$3,009.8 million to be used in the five-year period totaling \$6,181.9 million for 15 projects, 5 of which are new. Federal law requires that a statewide transportation improvement plan cover a period of no less than four years. In 2015, Rhode Island became the third state, after New Jersey and North Carolina to implement ten-year plans. Annually, the Department will propose changes to the plan to make sure that projects are coordinated and that communities and constituents can have input.

The request is \$493.8 million more than the approved plan, of which \$164.6 million is for the new projects. This includes \$100.0 million from Rhode Island Capital Plan funds for a new statewide pavement program.

The Governor recommended total project costs of \$5,372.9 million for 11 projects. This assumes use of \$2,555.1 million programmed for the five-year plan, which averages \$511.0 million annually. The recommendation is \$809.0 million less than requested, primarily for not funding new projects and a change in presentation. The capital budget no longer shows debt service costs for projects that were funded with general obligation bonds and federal funds for projects that were financed through the Grant Anticipation Revenue Vehicle. This corrects the prior practice of double counting these expenses.

The Assembly concurred, with the exception of providing \$10.0 million from Rhode Island Capital Plan funds for the Local Roads and Infrastructure project. The Budget assumes \$10.0 million in personnel savings from federal funds and repurposed these savings for statewide repaying projects.

Commuter Rail (Fixed Guideway). The Department requested \$83.6 million from all funds, of which \$11.7 million will be used in the five-year period for the Commuter Rail Project. Phase I of the project involved the extension of commuter rail service south from Providence to T.F. Green Airport in Warwick, and has been completed. Phase II of the project extended commuter rail service 25 miles to Wickford Junction station. The current request also includes plans for a bypass station in Kingston, along with intermediate stops and additional improvements to the Pawtucket Layover Facility.

The request is \$90.5 million less than the approved plan, reflecting the exclusion of prior year expenditures. The project was also revised to exclude certain expenses that the Department indicated are operating, including funds paid for AMTRAK access, liability insurance and operations costs for the Wickford Junction. *The Governor recommended funding as requested.* **The Assembly concurred.**

Highway Improvement Program. The Department requested \$2,650.8 million from all funds for highway improvement program expenditures to be used in the five-year period, for project costs of \$5,658.6 million. These exclude any new bonding authority for state matching funds reflecting an initiative by the 2011 Assembly to replace borrowing with pay-go sources, which is being accomplished by replacing those with a combination of transportation related surcharges and Rhode Island Capital Plan funds.

The Department refers to its ten-year capital and operating plans as RhodeWorks. It is a comprehensive initiative with one component aimed at accelerating the replacement and reconstruction of state bridges with the goal of reducing the percentage of deficient bridges. The Assembly adopted RhodeWorks legislation in 2016-H 7409, Substitute A, as amended that the Governor signed into law on February 11, 2016. The legislation allows the Department to borrow \$300.0 million through the GARVEE Program and refinance existing GARVEE debt. The Department completed the refinancing in June 2016 and the new issuance in October 2016. The request assumes use of \$85.0 million in FY 2018, \$77.0 million in FY 2019, and \$45.0 million in FY 2020 from the new issuance.

The request is \$286.7 million or 5.3 percent more than the approved plan. It assumes \$121.3 million more from federal funds and \$19.0 million less from toll revenues, based on anticipated start of collection. Annual toll revenues are estimated at \$44.8 million. It also includes \$19.0 million less from transportation related fees collected by the Division of Motor Vehicles, reflective of changes adopted by the 2017 Assembly. The Assembly amended the distribution of the Highway Maintenance Account to require transfers of 50.0 percent for FY 2017 and 80.0 percent for FY 2018. All funds collected in FY 2019 and after would be transferred to the account.

The request for FY 2023 includes \$385.5 million in expenditures. This appears to be understated by \$160 million. It inadvertently omitted expenditures of \$32.5 million from Rhode Island Capital Plan funds, transportation related surcharges and toll revenues.

The Governor recommended \$2,342.3 million in the five-year period. The recommendation is \$639.7 million less than requested. This includes the removal of \$849.9 million for debt service costs, which double counts capital expenses, offset by \$210.2 million more from all sources, primarily for funding that the Department inadvertently omitted for FY 2023. She also proposed legislation reducing the transfer to the Highway Maintenance Account from 80.0 percent to 60.0 percent in FY 2018.

The Assembly concurred and assumed \$10.0 million in personnel savings from federal funds and repurposed these savings for statewide repaying projects.

Interstate 95 Viaduct. The approved Transportation Improvement Plan includes \$113.8 million in funding for the Interstate 95 Viaduct project. The Department requested an additional \$127.9 million, for a project cost of \$241.7 million. The source of the additional funds has not been identified and the Department noted that all known resources have been allocated in the ten-year plan. The Department indicated that it is working on a comprehensive plan to address the needs of the project; however, the funding discrepancy remains a significant issue.

The viaduct carries more than 200,000 vehicles on a daily basis and the Department noted that it is the third most traveled interstate in New England. Phase One of the project began in June 2013, focusing on the construction of a new bridge to the west of the Viaduct, carrying traffic southbound. *The Governor recommended funding as requested.* **The Assembly concurred.**

Portsmouth Facility. The Department requested \$5.3 million from gasoline tax proceeds, authorized general obligation bonds and Rhode Island Capital Plan funds to be used through FY 2018 for the relocation of the Portsmouth maintenance facility to state owned land between Boyd's Lane and the ramp to Route 24 Northbound.

The request is \$1.3 million less than the approved plan. It appears to understate FY 2017 expenditures by \$0.6 million and the automatic reappropriation by \$0.7 million. The Department indicated that only the requested \$0.4 million in FY 2018 is needed to close out the project, which is substantially complete and the facility will be occupied by the end of the calendar year.

The Governor recommended \$5.5 million, \$0.2 million more than requested. This includes \$0.6 million less from Rhode Island Capital Plan funds, offset by \$0.8 million more from available bond proceeds to finish the project. The Assembly concurred.

Capital Equipment Replacement. The Department requested \$38.5 million from Rhode Island Capital Plan funds and gasoline tax revenues to replace capital equipment. This project involves the purchase of heavy trucks, sweepers, loaders, backhoes and tractors to replace the Maintenance Division's existing fleet. The request assumes use of \$24.5 million in the five-year period, including \$9.5 million in FY 2019 and \$5.0 million each from FY 2020 through FY 2022.

The request is \$0.7 million less than the approved plan; however, it excludes \$9.7 million in prior year expenditures. Accounting for this, it is \$9.0 million more than the approved plan and is consistent with past requests. The Department indicated that an analysis of the Division of Maintenance's rolling stock has been made and that the current replacement program is not meeting its need. In order to meet future fleet needs, an upfront surge of funding is needed. The current request assumes the Department will purchase capital equipment through FY 2019. Beginning in FY 2020, the Department would consider lease and purchase options. *The Governor recommended a total of \$37.3 million, \$1.2 million less than requested; however, this assumes use of \$6.8 million more from gasoline tax, offset by \$8.0 million less from Rhode Island Capital Plan funds.* The Assembly concurred.

Maintenance Facility Improvements. The Department requested \$5.0 million, of which \$2.0 million from Rhode Island Capital Plan funds will be used in the five-year period to make repairs at its seven maintenance facilities throughout the state, and its headquarters in Warwick. Improvements would include pavement repair, replacement and repairs of heating, ventilating and air conditioning systems, roof repairs and improvements to windows and garage doors at several facilities.

The request is \$550,000 more than the approved plan, including additional expenditures of \$150,000 in the current year and \$0.1 million each from FY 2019 through FY 2022. It should be noted that expenditures averaged \$303,673 in the last five fiscal years, or \$96,327 below approved annual amounts. *The Governor concurred, with the exception of reducing the overall project cost by \$50,000.* The Assembly concurred.

Mass Transit Hub Infrastructure. Consistent with the approved plan, the Department requested \$35.7 million to expand and improve the state's transit hubs located at the Providence AMTRAK station, Kennedy Plaza and the proposed Garrahy Courthouse parking complex. Funding includes \$0.7 million from federal funds and \$35.0 million from general obligation bonds, which was approved by the November 2014 voters.

In the summer of 2016, the Department of Administration advertised a Request for Qualifications, as part of a multi-stage process to identify a public-private partnership for the development of the Providence Station Transit Center. A total of four proposals were submitted in October 2016. A second Request for Qualifications was issued for a design built project and responses were due on August 16; the Department received one response and it is in the process of reviewing it. It should be noted that one of the potential sites that the Department had identified included the State House lawn, across from the train station. A Request for Proposals will be issued this fall and the Department hopes to have the project under construction by fall 2018. *The Governor recommended funding as requested.* The Assembly concurred.

Pawtucket/Central Falls Train Station. The Department requested \$49.7 million, including \$25.2 million from federal funds for a new commuter rail station on the Pawtucket/Central Falls border. In July 2016, the Department received notification that a \$13.1 million grant from the Federal Highway Administration for the station had been secured; funding for the project also includes \$3.0 million in local match. The project's infrastructure would include two siding tracks, two platforms, a pedestrian overpass, bus drop-off access and parking. The station is intended to be served by the Massachusetts Bay Transportation Authority along its Providence line, connecting Pawtucket/Central Falls to Providence and Boston.

The Pawtucket Foundation, since 2001, has been investigating the potential for a multi-modal transportation center to be located on the site of the existing 1926 Pawtucket/Central Falls train station, out of service since the 1960s. The 2005 Assembly provided \$0.1 million from Rhode Island Capital Plan funds for a feasibility study, which was completed in 2007.

The request is \$14.1 million or 39.6 percent more than the approved plan, including \$5.9 million less from federal funds offset by \$20.0 million more from Rhode Island Capital Plan funds. The Department indicated that this increase is reflective of bids received, and it is in the process of reviewing them as well as scaling back the project. It anticipates awarding a contract by the end of this calendar year.

The Governor recommended total funding of \$35.5 million, consistent with the approved plan. She subsequently requested legislation to increase the liability insurance policy for all commuter rail operations from \$200.0 million to \$295.0 million to comply with federal requirements and it sets the deductible at no more than \$7.5 million. It also amends the 2010 resolution to include the Pawtucket/Central Falls Train Station for indemnification. The Assembly concurred and included the legislation in Article 6 of 2018-H 7200, Substitute A, as amended.

Salt Storage Facilities. The Department requested \$11.2 million from Rhode Island Capital Plan funds, of which \$4.0 million will be used in the five-year period for the construction of salt storage facilities at various locations statewide where salt is currently stored uncovered.

There are 23 salt storage facilities throughout the state. Of these sites, three remain without an enclosed facility, resulting in a negative impact on both the environment as well as operational efficiency. This project was originally developed in order to address the uncovered salt pile issue, which was significant at the time due to the number of uncovered facilities. The plan has involved building numerous covered structures to house road salt, with the eventual goal of eliminating all open area storage facilities. To date, five sites have been closed.

The request does not reflect a subsequent change that was requested by the Governor and enacted by the Assembly; a shift of \$1.5 million from Rhode Island Capital Plan funds from FY 2017 to include \$750,000

each in FY 2018 and FY 2019. It assumes that all of the funds originally recommended by the Governor were spent in FY 2017.

The Governor recommended \$0.2 *million less than the approved plan. She recommended shifting* \$0.4 *million of FY 2017 unspent funds and* \$750,000 *of FY 2019 approved funding to FY 2023.* **The Assembly concurred.**

Train Station Maintenance and Repairs. Consistent with the approved plan, the Department requested \$1.9 million from Rhode Island Capital Plan funds for repairs at three train stations: Woonsocket, Kingston and Westerly. The Kingston and Westerly stations are currently active, while the Woonsocket station serves as a bus depot. The maintenance division is currently responsible for these facilities. Funding would be used for larger scale asset protection projects, such as roof and window repairs, painting, and heating, ventilation and air conditioning upgrades. *The Governor concurred and added \$350,000 each in FY 2022 and FY 2023.* **The Assembly concurred.**

Bike Facilities Maintenance. The Department requested \$5.1 million from Rhode Island Capital Plan funds, of which \$4.3 million will be used in the five-year period to repave bike paths throughout the state. The Department noted that no major replacement has occurred since some of the bike paths were constructed more than 20 years ago. Through an agreement, the Department of Environmental Management maintains the bike paths and performs minor repairs. The Department indicated that it has received complaints of certain section of the paths deteriorating and certain areas have become almost unpassable. *The Governor did not recommend funding this project.* **The Assembly concurred.**

Local Roads and Infrastructure. The Department requested new expenditures of \$120.0 million from Rhode Island Capital Plan funds, which assumes use of \$20.0 million annually for a statewide pavement program. Work would include pavement resurfacing, crack sealing, and micro surfacing as appropriate.

This funding is in addition to paving projects that the Department has included in its ten-year plan, for which the RhodeWorks legislation adopted by the 2016 Assembly provided sufficient funds. The Department noted that during the Transportation Improvement Plan public process, local cities and towns requested an additional \$145.0 million worth of pavement projects. The Department included funding for this project in its last two capital requests; however, neither the Governor nor the Assembly provided funding.

The Governor recommended \$10.0 million from Rhode Island Capital Plan funds in FY 2019 to fund pavement repair and other transportation asset protection projects. It appears that funds would be used for municipally owned infrastructure and state paving projects. The Assembly did not concur with the use of Rhode Island Capital Plan funds; however, it included \$10.0 million from federal funds personnel savings and repurposed these savings for statewide repaving projects.

Materials Quality Assurance Testing Laboratory. The Department requested \$15.0 million, including \$10.5 million from Rhode Island Capital Plan funds and \$4.5 million from land sale revenues to build a 30,000-square foot materials testing laboratory in Warwick. The current laboratory in Providence is 12,000 square feet, which the Department indicated is undersized, inefficient and antiquated. The new laboratory would be designed to provide consistent temperature, environmental and air quality, vibration and noise control. *The Governor did not recommend funding this project.* **The Assembly concurred.**

New Maintenance Facility – **Warwick.** The Department requested \$20.0 million from Rhode Island Capital Plan funds to build a new maintenance facility behind its current maintenance headquarters in Warwick. The facility will include office space for additional in-house maintenance staff and garage space to house vehicles and equipment that the Department has and will acquire. On a temporary basis, the Department indicated that it has leased space in Providence; however, it is not cost effective to keep. The

Department entered into a six-month lease agreement in March 2017, with four six-month options; the monthly cost is \$38,333. In addition to its headquarters, the Department has seven maintenance facilities throughout the state. *The Governor did not recommend funding this project.* **The Assembly concurred.**

Winter Maintenance Facility. The Department requested \$4.5 million from Rhode Island Capital Plan funds to be used from FY 2018 through FY 2020 to build two salt brine facilities and two truck washing facilities, one each in Smithfield and in Warwick to improve winter maintenance operations. The truck washing facilities will enable the Department to preserve acquired capital equipment by removing salt to prevent corrosion. The two salt brine facilities will be built in Smithfield and in East Providence. Salt brine treatment of roads prior to storm events allows for easier removal of ice and snow. The Department included funding for this project in its last two capital requests; however, neither the Governor nor the Assembly provided funding. *The Governor did not recommend funding this project.* The Assembly concurred.

Projects	Status	4	5 Year Total		Project Total	
Warwick Bus Hub	New	\$	1,300,000	\$	1,300,000	
Bus Purchases	Revised		47,091,011		172,740,796	
Enterprise Software	Revised		1,300,000		3,583,070	
Land and Buildings	Revised		6,269,000		23,831,680	
College Hill Bus Tunnel	Ongoing		9,563,705		9,633,634	
Providence Transit Connector	Ongoing		14,580,537		17,000,000	
Pawtucket Bus Hub and Transit Corridor	Ongoing		4,730,840		7,131,932	
Farebox Upgrade	Ongoing		3,500,000		5,643,589	
Fixed Route and Paratransit Cameras	Ongoing		-		2,269,804	
Information Technology Redundancy	Ongoing		860,000		1,891,328	
Paratransit Vehicles	Ongoing		12,300,128		37,572,837	
Total		\$	101,495,221	\$	282,598,670	
Sources of Funds						
Federal Funds		\$	80,681,568	\$	239,907,491	
Other			4,944,531		6,928,858	
Rhode Island Capital Funds			5,110,188		6,804,414	
RIPTA Operating Funds			6,944,804		14,970,412	
RIPTA Revolving Loan Funds			3,540,826		9,787,495	
State Fleet Replacement Revolving Loan Fund			273,304		4,200,000	
Total		\$	101,495,221	\$	282,598,670	

Rhode Island Public Transit Authority

Summary. The Rhode Island Public Transit Authority requested \$96.6 million for the five-year period for total project costs of \$301.2 million. Funding includes \$80.7 million from federal funds, \$11.8 million from Rhode Island Capital Plan funds, \$3.8 million from the Authority's sources and \$0.3 million from the state's Fleet Replacement Fund. Of the requested Rhode Island Capital Plan funds, \$13.4 million is for bus purchases. Historically, use of Rhode Island Capital Plan funds have not been used for bus purchases.

The Governor recommended \$101.5 million in the five-year period. This is \$4.9 million more than requested. The recommendation does not assume use of Rhode Island Capital Plan funds to purchase buses. The Assembly concurred.

Warwick Bus Hub. The Authority requested \$1.3 million from all funds, including \$0.3 million from Rhode Island Capital Plan funds to match federal funds to construct a new bus hub to serve the Community College's Knight Campus in Warwick. The Authority indicated that the current stop at the Warwick Mall is inadequate for the level of activity at that location. The new bus hub will include benches, shelters, real-time arrival signs, lighting, roadway and landscaping improvements. *The Governor recommended total project costs as requested; however, she recommended use of Authority sources for matching requirements.* **The Assembly concurred.**

Bus Purchases. The Authority requested \$44.0 million in the five-year period to replace buses and flex vehicles, which are vans that supply service to low density areas. The Authority indicated that these vehicles have or will have exceeded their useful lives. The useful life varies depending on the type of

vehicle and is defined by Federal Transit Administration regulations. The fixed route fleet includes 235 vehicles.

The request is \$53.2 million more than the approved plan to include expenditures programmed in FY 2023 and the out-years to purchase 147 buses, which represents a 62.6 percent replacement of the Authority's current fleet. This assumes use of \$39.7 million from federal funds and matching funds of \$13.4 million from Rhode Island Capital Plan funds. Historically, Rhode Island Capital Plan funds have not been used for vehicle purchases.

The Governor recommended \$47.1 million in the five-year period. The recommendation does not assume use of Rhode Island Capital Plan funds or transportation related fees from the Highway Maintenance Account for match beyond the approved amount of \$3.1 million. It assumes a total of \$13.4 million from the Authority's sources for matching requirements. The recommendation is \$20.5 million less than requested, to exclude prior year expenditures from stimulus funds. The Assembly concurred.

Enterprise Software. The Authority requested \$3.6 million to replace its current financial tracking system in order to address shortfalls in financial data quality, processing and monitoring. Total funding includes 80.0 percent from Federal Transit Administration funds, with the remaining 20.0 percent from Authority sources.

The request is \$2.0 million more than the approved plan and the project has been revised to include new asset management requirements set by the Federal Transit Administration, including detail records on revenue vehicle maintenance to ensure that acquired assets are properly maintained. The Federal Transit Administration expects that the Authority will perform adequate maintenance to ensure that acquired vehicles will reach their full useful lives. Additionally, the Authority is required to report annually on its assets to the National Transit Database and determine what percentage of assets are not in a state of good repair, and how it plans to address that. *The Governor recommended funding as requested*. **The Assembly concurred**.

Land and Buildings. The Authority requested \$24.2 million from all funds, including \$2.2 million from Rhode Island Capital Plan funds to improve security at its Elmwood facilities, provide upgrades to various transit hubs and park and ride facilities while also making multi-year improvements to bus stops and sidewalks and transit hubs. These upgrades would include increased security measures, crack repair, shelter improvement and repaving work. The Authority has transit hubs in Providence, Newport, Pawtucket, Woonsocket, and Warwick.

The request is \$2.0 million more than the approved plan, including new expenditures of \$1.6 million programmed in FY 2023 and the out-years. The Authority noted that it spent a significant amount of time reviewing all its facilities and from that exercise developed a better long-term capital plan. The plan includes expenditures for the maintenance building's roof, and adding a backup generator to the Elmwood facility. Of the increase, \$1.8 million will be used to replace vehicle lifts that the Authority indicated have reached their useful lives. The Authority has a total of 39 lifts in three facilities: 22 lifts at the Chafee building, 15 lifts at the Paratransit/705 Elmwood garage and 2 lifts at the Newport garage, which were replaced last year. The Authority noted that the lifts in the Elmwood garage were either new or refurbished during the construction of that building. The useful life ranges anywhere between 7 to 20 years, depending on the application. The lifts in the Chafee building are over 16 years old.

The Governor recommended a total project cost of \$23.8 million. This is \$360,000 less than requested, including \$0.5 million more from the Authority's sources, offset by \$0.9 million less from Rhode Island Capital Plan funds. The Assembly concurred.

College Hill Bus Tunnel. Consistent with the approved plan, the Authority requested \$9.3 million,

including \$1.9 million from Rhode Island Capital Plan funds to match federal funds to make structural and drainage repairs, and safety improvements to the College Hill Bus Tunnel. According to the Authority, more than 300 trips are made daily through the tunnel, which was built in 1914 and was last renovated in 1992. The Authority anticipates construction starting in FY 2019 and completing in FY 2021. *The Governor concurred and recommended an additional \$0.3 million from Rhode Island Capital Plan funds in FY 2022.* The Assembly concurred.

Providence Transit Connector. Consistent with the approved plan, the Authority requested \$15.0 million, including \$2.0 million from Rhode Island Capital Plan funds and \$13.0 million from federal funds, which has already been awarded to improve the transit corridor between Kennedy Plaza, the Providence Train Station and other hubs. The City of Providence was the original recipient of the Transportation Investment Generating Economic Recovery (TIGER) grant, and the Authority has agreed to administer the project, with the state providing the match. Preliminary engineering is underway and the Authority indicates that the final design should be completed in September 2017.

The Governor recommended a total of \$17.0 million, \$2.0 million more than requested and the approved plan. The recommendation includes \$2.0 million of project costs, which are also shown in the Highway Improvement Program. The Assembly concurred.

Pawtucket Bus Hub and Transit Corridor. The Authority requested \$7.1 million from all funds, including \$5.6 million from federal funds to build a transit hub adjacent to the new commuter rail station on the Pawtucket/Central Falls border. The project will include six to eight bus berths, shelters, real-time bus information, ticket vending machines, waiting space and restrooms. The request is \$86,000 more than the approved plan to include additional resources from the City of Pawtucket. The Authority noted that engineering work has started and is expected to be completed by January 2018. *The Governor recommended funding as requested.* The Assembly concurred.

Farebox Upgrade. The Authority requested \$5.6 million, including \$4.5 million or 80.0 percent from federal funds and the remaining funds from the Authority's operating sources to be used through FY 2020 to upgrade its farebox system. The goal of the project is threefold: speed up boarding time, reduce maintenance expenses on current fareboxes, and provide easier and more forms of fare payment. The request is \$143,589 more than the approved plan.

In 2015, the Authority conducted a fare study, which provided recommendations for technology upgrades such as the use of smart cards and mobile technology. The Authority noted that these technologies would reduce the amount of cash being collected and will decrease the use of mechanical components in the farebox, which requires unscheduled maintenance. *The Governor recommended funding as requested*. **The Assembly concurred**.

Fixed Route and Paratransit Cameras. Consistent with the approved plan, the Authority requested \$2.3 million to install security cameras on its buses and paratransit vehicles. The project consists of placing six cameras on each of the Authority's 235 vehicles and five cameras on each of its 111 paratransit vehicles. Funding consists of \$1.8 million from federal funds and \$0.5 million from Authority sources, with \$0.1 million scheduled for FY 2018 to complete final payments for the project. *The Governor recommended funding as requested.* **The Assembly concurred.**

Information Technology Redundancy. Consistent with the approved plan, the Authority requested \$1.9 million to be used through FY 2019 to provide backup and disaster recovery for its computerized systems. The Authority is currently investigating solutions to protect its data by providing offsite redundancy in the case of electrical failure or other conditions that could lead to the loss of stored data and system functionality. Most of the funding is from federal sources. *The Governor recommended funding as requested*. **The Assembly concurred.**

Paratransit Vehicles. The Authority requested \$12.3 million to be used in the five-year period for the replacement of paratransit vehicles, upgrades to paratransit software, and the installation of surveillance equipment on the vehicles. The request includes total project costs of \$37.6 million, consisting of \$30.1 million from federal funds and \$7.5 million from the Authority's paratransit revolving funds. The request is \$2.5 million more than the approved plan to primarily reflect new expenditures programmed in FY 2022. The Authority is in the process of preparing a new procurement for the purchase of 25 vans, which will be delivered in 2019. *The Governor recommended funding as requested*. **The Assembly concurred.**

Projects	Status	5 Year Total			Project Total		
Outlying Airports General Improvements	Revised	\$	21,654,812	\$	24,212,812		
T.F. Green Airport General Improvements	Revised		30,108,000		239,787,000		
Total		\$	51,762,812	\$	263,999,812		
Sources of Funds							
Airport Bonds		\$	-	\$	6,601,812		
Airport Operating Funds			5,044,231		5,357,444		
Federal Funds			35,711,081		176,891,320		
Other Funds			3,400,000		6,657,093		
Passenger Facility Charges			7,607,500		64,192,143		
Rhode Island Capital Funds			-		4,300,000		
Total		\$	51,762,812	\$	263,999,812		

Rhode Island Airport Corporation

Summary. The Airport Corporation requested total capital expenditures of \$264.7 million, including \$51.8 million during the five-year period for two projects with various components. The request is \$8.6 million more than the approved plan. *The Governor recommended funding as requested. She subsequently requested an amendment to reduce FY 2018 Rhode Island Capital Plan funding by* \$0.7 million based on availability of other resources to the Airport Corporation. **The Assembly concurred.**

Outlying Airports General Improvements. The Corporation requested total project costs of \$24.2 million, of which \$21.7 million will be used in the five-year period to make improvements at the Corporation's five general aviation airports. Projects include rehabilitation to runways, taxiways and aircraft parking aprons. The request assumes use of \$17.7 million from federal funds, \$0.6 million from the Corporation's operating funds, and \$3.4 million from other funds, which are federal funds that are passed through the National Guard for Quonset Point projects.

The request is \$23.3 million less than the approved plan, to primarily reflect the removal of projects that the Corporation indicated would not occur, such as the hangar development project. The Corporation is in the process of updating its master plan and indicated that based on the plan, the capital improvement plan will be updated. *The Governor recommended funding as requested*. **The Assembly concurred**.

T.F. Green Airport General Improvements. The Corporation requested \$30.1 million to be used in the five-year period for general improvement components at T.F. Green Airport totaling \$240.5 million. This assumes use of \$18.0 million from federal funds, \$4.5 million from the Corporation's operating funds and \$7.6 million from passenger facility charges. Passenger facility charges are generated from a \$4.50 charge on all enplaned passengers, and can only be used for certain projects deemed eligible by the Federal Aviation Administration.

The request is \$31.8 million more than the approved plan to primarily reflect the Corporation's revised construction estimate for the extension of the runway 16/34 project. *The Governor recommended funding as requested.* She subsequently requested an amendment to reduce FY 2018 Rhode Island Capital Plan funding by \$0.7 million based on availability of other resources to the Airport Corporation. **The Assembly concurred.**